



PAKISTAN INTERNATIONAL SCHOOL RIYADH

REVISION WORKSHEETS




NURSERY

Revision Week 1
31st October – 4th November 2021

Subject:

ENGLISH





Pakistan International School, Riyadh

Revision Worksheet 01

Subject: English

Date: _____

Name: _____

Class/Section: Nursery _____

Q. Trace and write

Handwriting practice lines for tracing and writing the alphabet. The letters are arranged in rows on lined paper, with arrows indicating the stroke direction.

Row 1: a, b, c, d, e

Row 2: f, g, h, i, j

Row 3: k, l, m, n, o

Row 4: p, q, r, s, t

Row 5: u, v, w, x, y

Row 6: z



Pakistan International School, Riyadh

Revision Worksheet 02

Subject: English

Date: _____

Name: _____


Class/Section: Nursery _____

Q. Match the letter with correct vocabulary.

a




d



b




e




c



f



Q. Circle the correct letter.



g

b

c

a

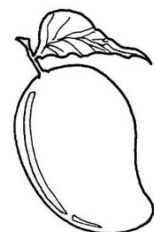


h

c

g

l

c



g

m

h

a

g

l

l

m

h



Pakistan International School, Riyadh

Revision Worksheet 03


Subject: English

Date: _____

Name: _____

Class/Section: Nursery _____

Q. Fill the missing letters.





Pakistan International School, Riyadh

Revision Worksheet 04


Subject: English

Date: _____

Name: _____

Class/Section: Nursery _____

Q. Write the beginning sound of the following



Q. Write letter “a” to “m”.



Pakistan International School, Riyadh

Revision Worksheet 05

Subject: English

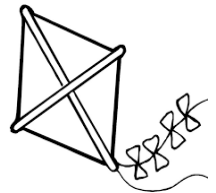


Date: _____

Name: _____

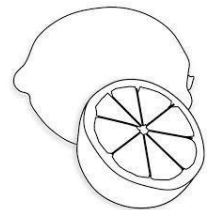
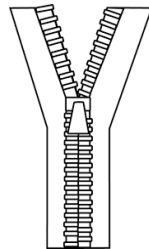
Class/Section: Nursery _____

Q. Circle the correct picture.




p



k



s



Q. Write letter “n” to “z”.

Subject:

اُردو

ا	ب	ت	ث	ج
ح	خ	د	ذ	ر
ز	س	ش	ص	ض
ط	ظ	ع	غ	ف
ق	ك	ل	م	ن
و	ه	ء	ى	ے





پاکستان انٹرنیشنل سکول، ریاض

نہری اردو ورک شیٹ (1)

نام: _____ جماعت / سیکشن: _____ تاریخ: _____

لکھیں۔

ط ت پ پ

• • • •

• • • •

خ ح چ ج

• • • •

• • • •

• • • •



پاکستان انٹرنیشنل سکول، ریاض

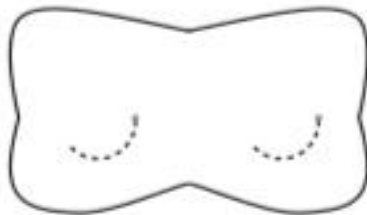
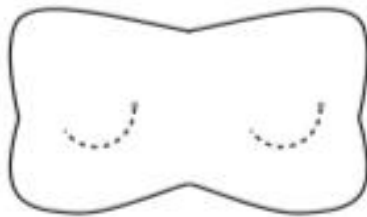



نہری اردو ورک شیٹ (2)

تاریخ:

جماعت / سیکشن:

نام:

حرف پر پینسل پھیریں، نقطے لگائیں اور رنگ بھریں



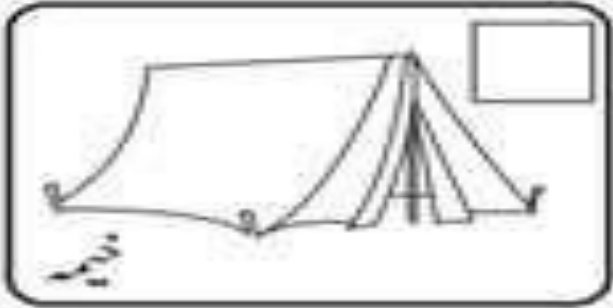



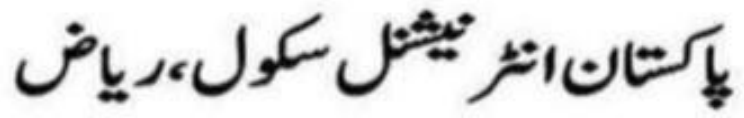
پاکستان انٹرنیشنل سکول، ریاض

نہری اردو ورک شیٹ (3)

نام: _____ جماعت / سیکشن: _____ تاریخ: _____

پڑھیے، لکھیے اور رنگ بھریے





七: 七

جماعت / سیکشن:

نام:

لکھیں۔

b, , , |

شیراز

شیراز



پاکستان انٹرنیشنل سکول، ریاض

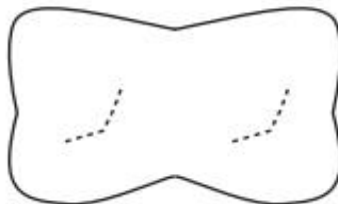
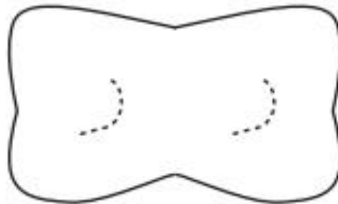

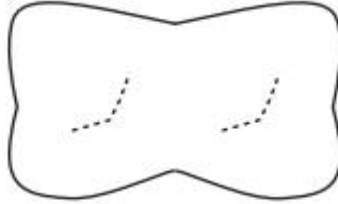
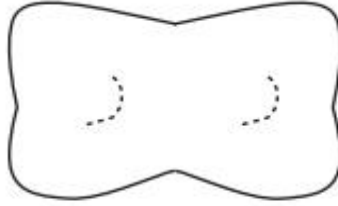

نہری اردو ورک شیٹ (5)

تاریخ:

جماعت / سیکشن:

نام:

حرف پر پینسل پھیریں، نقطے لگائیں اور رنگ بھریں





پاکستان انٹرنیشنل سکول، ریاض


نہری اردو ورک شیٹ (6)

نام: _____ جماعت / سیکشن: _____ تاریخ: _____

پڑھیے، لکھیے اور رنگ بھریے




عورت



سیب




شیر



غبارے



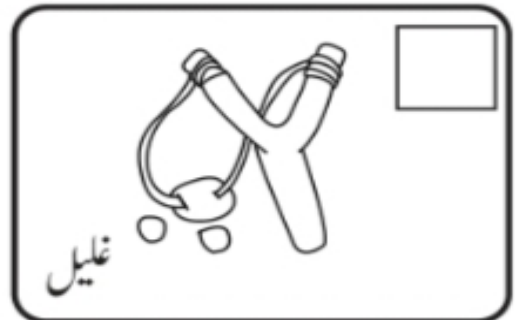
عقاب



سانپ



شتر مرغ



غلیل


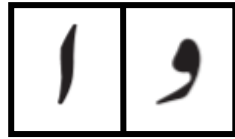
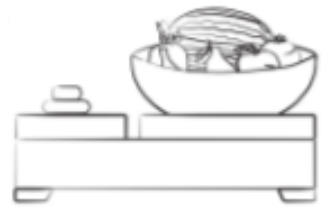

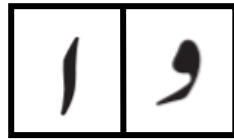



پاکستان انٹرنیشنل سکول، ریاض

نہری اردو ورک شیٹ (7)

نام: _____ جماعت / سیکشن: _____ تاریخ: _____

تصویر کی آخر کی آواز پر دائرہ بنائیں





پاکستان انٹرنیشنل سکول، ریاض

نہری اردو ورک شیٹ (8)

نام: _____

جماعت / سیکشن: _____

تاریخ: _____

ا کے دو حرفی الفاظ

با	با	با	ا	←	ب
پا	پا	پا	ا	←	پ
تا	تا	تا	ا	←	ت
ٹا	ٹا	ٹا	ا	←	ٹ
جا	جا	جا	ا	←	ج
چا	چا	چا	ا	←	چ
ھا	ھا	ھا	ا	←	ھ
خا	خا	خا	ا	←	خ



پاکستان انٹرنیشنل سکول، ریاض

نہری اردو ورک شیٹ (9)

نام: _____

جماعت / سیکشن: _____

تاریخ: _____

و کے دو حرفی الفاظ

ب و ←

پ و ←

ت و ←

ٹ و ←

ج و ←

چ و ←

ح و ←

خ و ←

بو

بو

بو

پو

پو

پو

تو

تو

تو

ٹو

ٹو

ٹو

جو

جو

جو

چو

چو

چو

حو

حو

حو


خو

خو

خو

Subject:

MATHS






PAKISTAN INTERNATIONAL SCHOOL RIYADH

Revision Worksheet 1 Grade: Nursery Subject: Math

Name: _____ Class/Sec: _____ Date: _____

Q. Trace and write.



Q: Match the similar shapes.






PAKISTAN INTERNATIONAL SCHOOL RIYADH

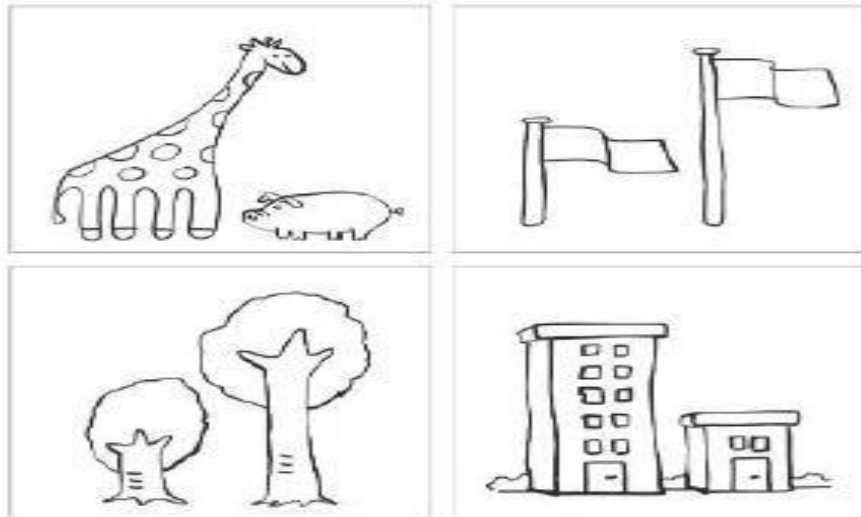
Revision Worksheet 2 Grade: Nursery Subject: Math

Name: _____ Class/Sec: _____ Date: _____

Q: Color in the "Circle" shape.



Q: Circle the "SHORT" object.



Q: Color the things which are full.





PAKISTAN INTERNATIONAL SCHOOL RIYADH

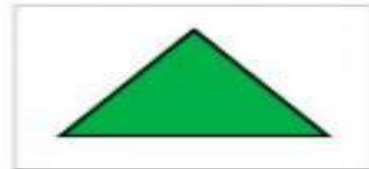

Revision Worksheet 3 Grade: Nursery Subject: Math

Name: _____ Class/Sec: _____ Date: _____


Q. Trace and write.

3	3	3	3	3
3	3	3	3	3
3	3	3	3	3
3	3	3	3	3
3	3	3	3	3

Match numeral 3 to correct number of objects.



3







PAKISTAN INTERNATIONAL SCHOOL RIYADH






Revision Worksheets 4 Grade: Nursery Subject: Math

Name: _____ Class/Sec: _____ Date: _____

Q: Tick and color the correct option.



Q: Circle the few objects.



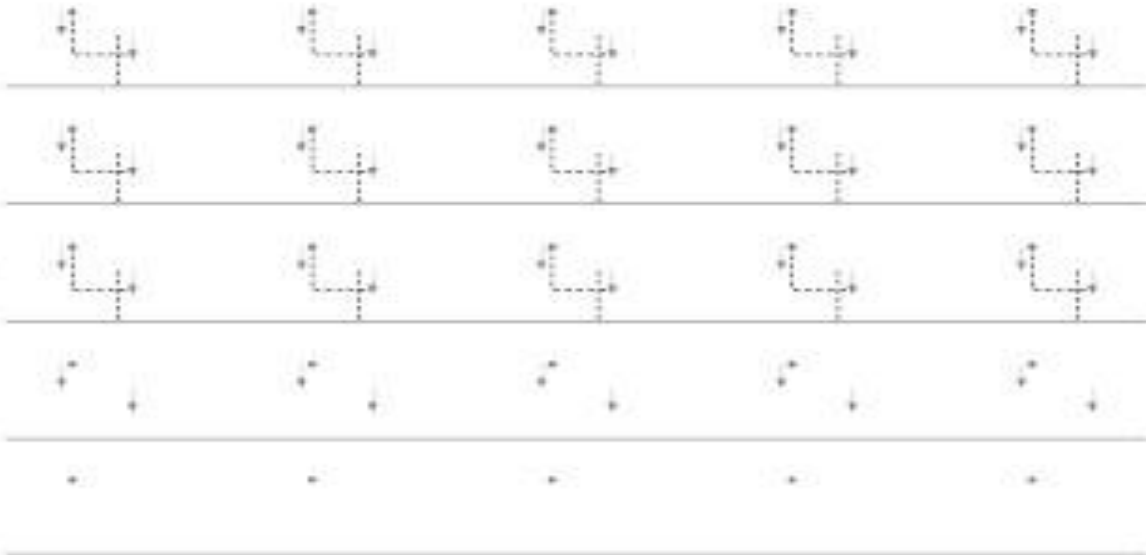


PAKISTAN INTERNATIONAL SCHOOL RIYADH


Revision Worksheet 5 Grade: Nursery Subject: Math

Name: _____ Class/Sec: _____ Date: _____

Q. Trace and write.



Q: Count and Match.



2

1

3

Q: Count and circle the correct number.






PAKISTAN INTERNATIONAL SCHOOL RIYADH

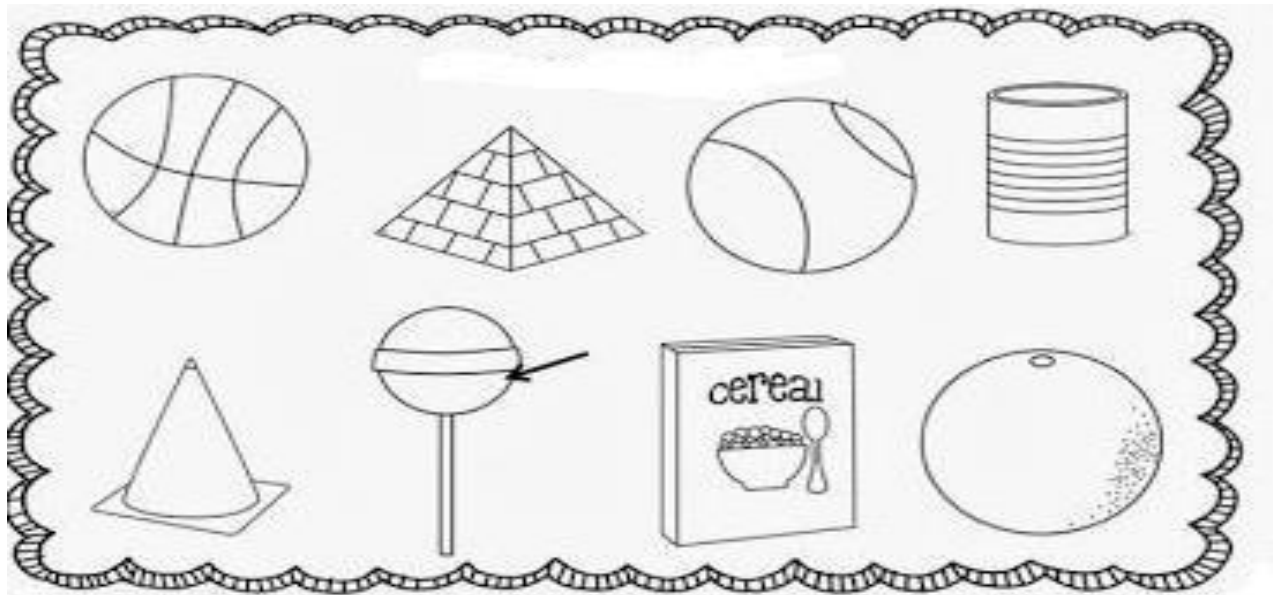
Revision Worksheets 6 Grade: Nursery Subject: Math

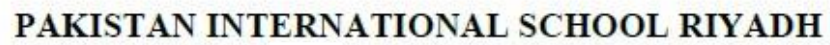
Name: _____ Class/Sec: _____ Date: _____

Q. Colour all cylinder shapes.



Q. Colour all the sphere shapes.





Name: _____ Class/Sec: _____ Date: _____

Handwriting practice lines for the letter '5'. The first row shows the letter '5' written on a set of three horizontal lines. The second row shows the letter '5' written on a set of three horizontal lines. The third row shows the letter '5' written on a set of three horizontal lines. The fourth row shows the letter '5' written on a set of three horizontal lines. The fifth row shows the letter '5' written on a set of three horizontal lines. The sixth row shows the letter '5' written on a set of three horizontal lines. The seventh row shows the letter '5' written on a set of three horizontal lines. The eighth row shows the letter '5' written on a set of three horizontal lines. The ninth row shows the letter '5' written on a set of three horizontal lines. The tenth row shows the letter '5' written on a set of three horizontal lines.

2	5	3	4	9	5
5	4	5	5	4	3
2	4	5	2	5	3



PAKISTAN INTERNATIONAL SCHOOL RIYADH




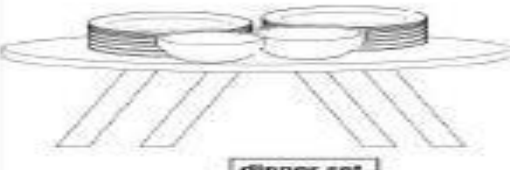
Revision Worksheets 8 Grade: Nursery Subject: Math

Name: _____ Class/Sec: _____ Date: _____

Q. Count and match with correct number.

	5
	3
	1
	4
	2

Q: Choose and color the Jewellery set.

 tea set	 paint set
 jewellery set	 dinner set

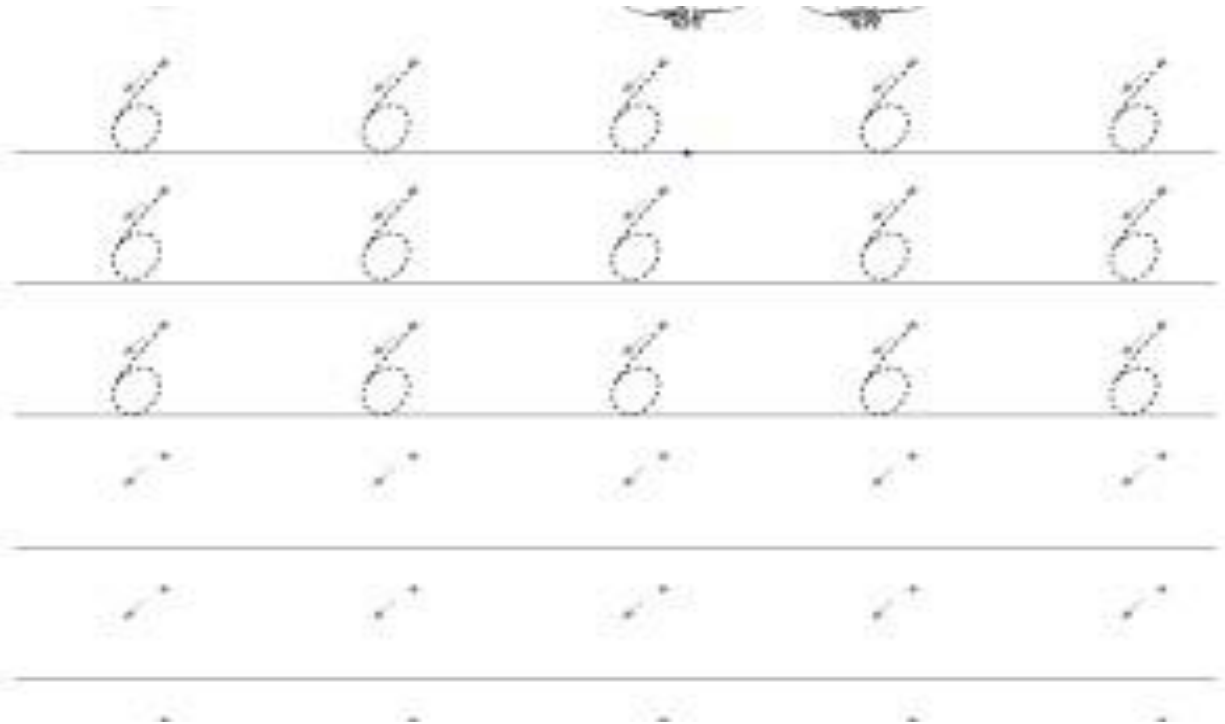


PAKISTAN INTERNATIONAL SCHOOL RIYADH

Revision Worksheets 9 Grade: Nursery Subject: Math

Name: _____ Class/Sec: _____ Date: _____

Q. Trace and write.



Q. Count and write.





PAKISTAN INTERNATIONAL SCHOOL RIYADH

Revision Worksheets 10 Grade: Nursery Subject: Math

Name: _____ Class/Sec: _____ Date: _____


Q. Trace and write.

7	7	7	7	7
7	7	7	7	7
7	7	7	7	7
7	7	7	7	7
7	7	7	7	7
7	7	7	7	7

Circle the number 7

1	8	3	7
6	7	4	9
5	2	7	

How many lemons? _____



Color the picture