

Credit Card Transaction Report

Week_Start_Date

All

Average of Client_Num by Qtr

Q4

796.68M

Q3

734.04M

Q2

715.38M

Q1

710.63M

Revenue

55M

Total Interest

44.5M

Amount

7.8M

Count

655.7K

F

M

Card_Category Sum of Revenue Sum of Total_Trans_Amt Sum of Interest_Earned

Blue 46139398 36957875 6495888

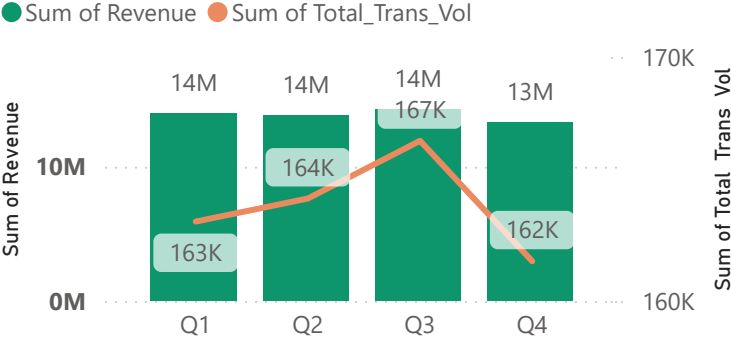
Gold 2454072 2024078 373784

Platinum 1135608 953314 161629

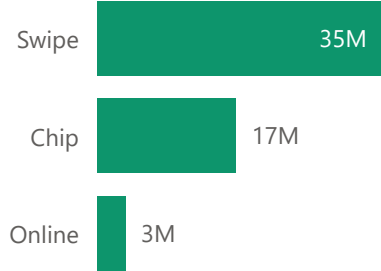
Silver 5586332 4586746 812081

Total 55315410 44522013 7843382

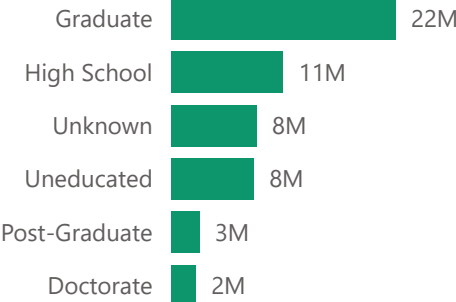
QTR Revenue and total trans count



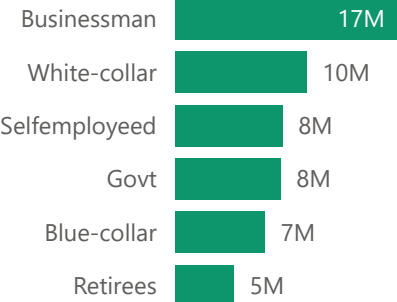
Revenue by Expenditure Type



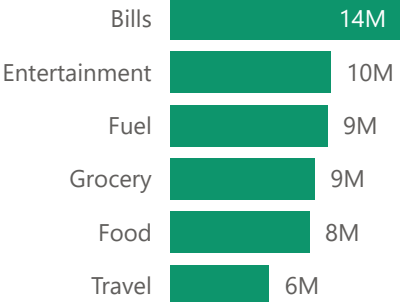
Revenue by Education Type



Revenue by Customer Type



Revenue by Expenditure Type



Revenue by Card_Category

