

Property Management Dashboard

By Muhammad Ibrahim

202220232024

Revenue
41M

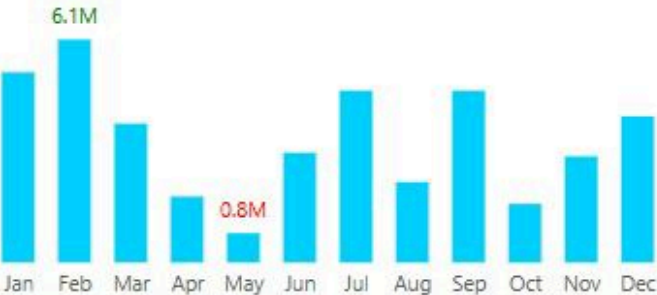
36.5%

Expense
11M


Income
30M

Properties Sold
60

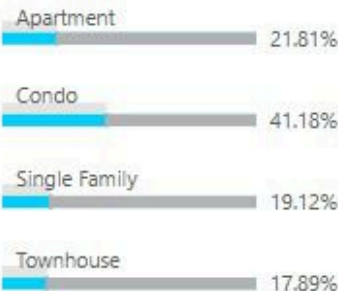
Revenue by Month



Revenue by Means of Sales



Revenue by Property Type



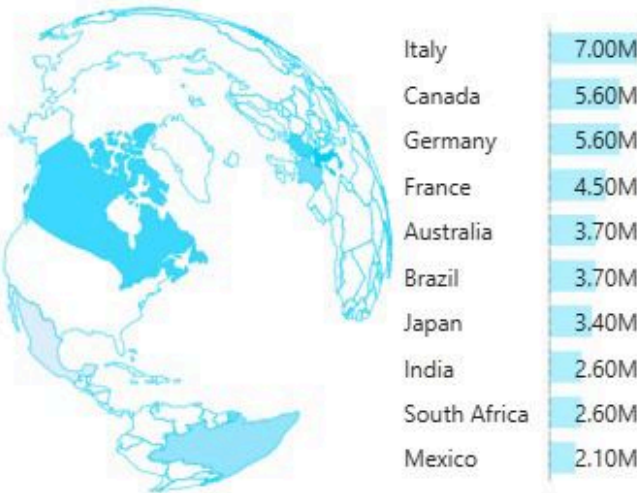
Most Expensive Property



Property Sold

Location	SaleDate	Price	Payment Statu
Toronto, 123 Maple St	9/10/2023	1.90M	
Berlin, 12 Alexanderplatz	1/8/2023	1.00M	Pending
Berlin, 12 Alexanderplatz	2/13/2023	1.00M	Paid
Berlin, 12 Alexanderplatz	9/20/2023	1.00M	Paid
Cape Town, 123 Long St	8/5/2023	1.00M	Pending
Mexico City, 67 Reforma Ave	2/12/2023	1.00M	Pending
Mumbai, 50 Marine Drive	7/22/2023	1.00M	Pending
Rome, 25 Via del Corso	2/22/2023	1.00M	Paid
Rome, 25 Via del Corso	11/9/2023	1.00M	Paid
São Paulo, 33 Paulista Ave	3/21/2023	1.00M	

Revenue by Country



Who are our Best Clients? what do they do?

Img	Name	#	Revenue	Occupation
	Sophia Wilson	1	0.20M	Teacher
	Sophia Will	2	0.70M	Teacher
	Olivia Taylor	5	2.90M	Doctor
	Noah Moore	9	6.80M	Artist
	Michael Johnson	5	3.70M	Programmer
	Michael Dugah	1	1.00M	Engineer
	Liam Miller	5	3.50M	Programmer
	John Doe	4	3.10M	Engineer
	Jane Smith	5	2.80M	Programmer
	Emma Brown	3	1.70M	Artist
	Emily Davis	10	7.00M	Lawyer