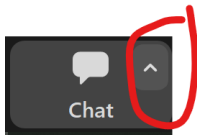
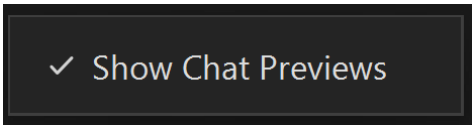

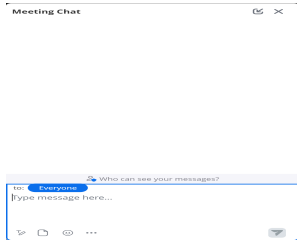



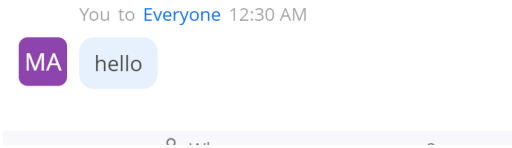




Test Description: “Zoom” website application sanity test

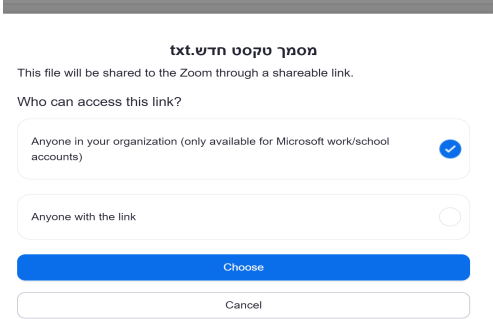
| | |
|--|---|
| Test Purpose: Conduct a basic sanity test to ensure Zoom web app's core functions are working correctly, as specified in the SRS document. | |
| Test Run Information: <u>This sanity test will include the following actions:</u> <u>chat functionality</u> <u>showCaptions</u> Tester Name: Muhammad Aqfa Date of Test: 19/3/2024 | Prerequisites for this test: <u>Zoom client - registration & meeting info</u> Muhammad Aqfa is inviting you to a scheduled Zoom meeting. Topic: Muhammad Aqfa's Personal Meeting Room Join Zoom Meeting https://us05web.zoom.us/j/5401157643?pwd=Yk5JZiU2CjXbInBEMJZBzkrwzNH4Ju.1 Meeting ID: 540 115 7643 Passcode: X0PiF7 <u>Meeting Guest/Host:</u> Guest/Host email: ZoomGroupQa@mail.com Meeting ID: 540 215 7643 Meeting Passcode: X0PiF7 <u>CHAT ESSENTIALS</u> file.txt Software Versions: Application: Zoom Browser: chrome, edge Operating System: Win 10 home version 22H2 |

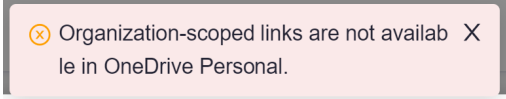
TEST SCRIPT STEPS/RESULTS



| Sanity – positive Functionality | | | | |
|---------------------------------|--|---|----------------|-----------|
| STEP | TEST STEP/INPUT | EXPECTED RESULTS | ACTUAL RESULTS | PASS/FAIL |
| 1. | open the Zoom application on your device | The Zoom app opened | as expected | Pass |
| 2. | join an existing meeting | "User successfully joined." | as expected | Pass |
| 3. | click the Up icon at the top right of the chat  | show chat preview will be viewed on screen  | as expected | Pass |
| 4. | click show chat preview | show chat preview unselected | as expected | Pass |


| | | | | |
|----|--|--|-------------|------|
| 5. | send "hello world" from another guest "user" | the message does not appear on the chat screen | as expected | Pass |
| 6. | click show chat preview again | show chat preview selected | as expected | Pass |
| 7. | send "hello world" from anothe guest "user" | message appears in chat screen | as expected | Pass |
| 8. | <p>click on the chat icon.button</p>  | <p>chat panel will opened</p>  | as expected | Pass |
| 9. | type : "hello" message into the input field." | "The message "hello" is displayed in the chat panel. | as expected | Pass |

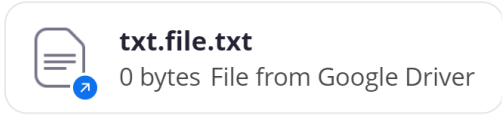

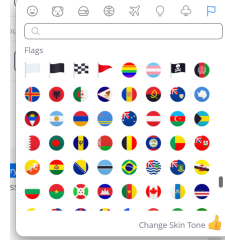
| | | | | |
|---|---|---|-------------|------|
| 10. | <p>press "send" or hit the "enter" key to send the message.</p>  | <p>the message is sent successfully</p>  | as expected | Pass |
| Sanity – positive Functionality and integration | | | | |
| 11. | <p>click file button</p>  | <p>option panel appears on the screen</p>  | as expected | Pass |
| 12. | <p>choose one drive</p>  Microsoft OneDrive | <p>navigate to connect to one drive page</p>  | as expected | Pass |

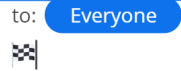
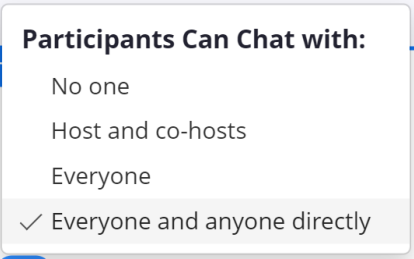
| | | | | |
|-----|----------------------------------|---|-------------|------|
| 13. | click connect button | " navigate to the login page." | as expected | Pass |
| 14. | click login button | " navigate to the one drive document." | as expected | Pass |
| 15. | click on the "Documents" folder. | navigate to files folder | as expected | Pass |
| 16. | choose " file.txt" | <p>a new window will open</p>  | as expected | Pass |

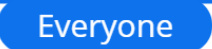
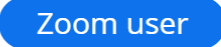
| | | | | |
|-----|---|---|-------------|------|
| 17. | choose anyone in your organization option | <p>anyone in your organization selected</p> <p>organization- scoped links are not available in one drive</p> | as expected | Pass |
| 18. | click on choose button | <p>organization- scoped links are not available in one drive</p>  | as expected | Pass |
| 19. | choose anyone with link option | anyone with link selected | as expected | Pass |

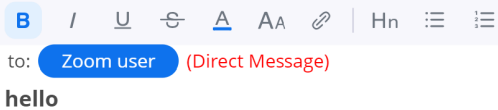

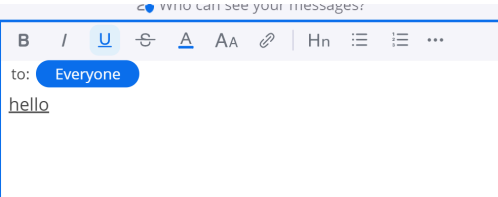
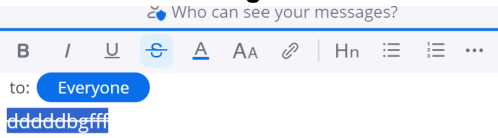
| | | | | |
|-----|------------------------|--|-------------|------|
| 20. | click on choose button | <p>file is sent</p> <p>You to Everyone 11:07 PM</p> <div> <div>MA</div> <div>  <div> <p>מסמך טקסט חדש.txt</p> <p>4 bytes File from One Drive</p> </div> </div> </div> | as expected | Pass |
| 21. | choose google drive | <p>navigate to connect to google drive page</p> <div>  <p>Connect to Google Drive</p> <p>Connect</p> </div> | as expected | Pass |
| 22. | click to connect | " navigate to the login page " | as expected | Pass |
| 23. | click login | " navigate to the google drive files folder ." | as expected | Pass |

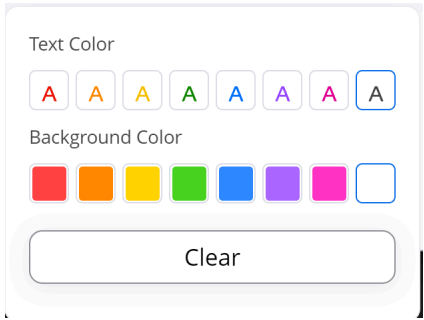
| | | | | |
|-----|------------------------------------|--|-------------|------|
| 24. | choose "file.txt" | <p>opens panel with two options</p> <p>anyone in your organization selected</p> <p>anyone with link</p> | as expected | Pass |
| 25. | choose anyone in your organization | anyone in your organization selected | as expected | Pass |
| 26. | click choose button | <p>the specified domain is invalid or not applicable for the given permission type</p> <div>  The specified domain is invalid or not applicable for the given permission type. </div> | as expected | Pass |

| | | | | |
|-----|---|--|-------------|------|
| 27. | choose anyone with link | anyone with link selected file is sent | as expected | Pass |
| 28. | click choose button | file is sent  | as expected | Pass |
| 29. | click emoji button  | emoji are displayed in screen  | as expected | Pass |

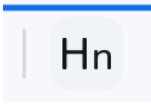
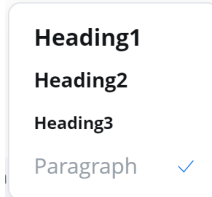

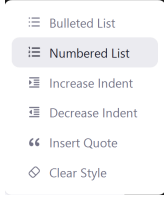
| | | | | |
|---|------------------------------------|--|-------------|------|
| 30. | choose “flag” emoji | flag emoji are displayed in chat  | as expected | Pass |
| 31. | press send button | flag emoji are sent to the chat | as expected | Pass |
| Sanity – positive Functionality as Host | | | | |
| 32. | press 3 dots buttons | shows participants panel  | as expected | Pass |
| 33. | click on no one button | no one selected and panel is closed | as expected | Pass |
| 34. | try to send “hello” message | chat turned of by host | as expected | Pass |
| 35. | click on hosts and co-hosts button | hosts and co-hosts selected and panel is closed | as expected | Pass |
| 36. | try to send “hello” message | the message sent successfully | as expected | Pass |


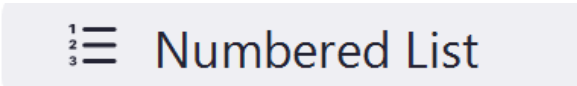

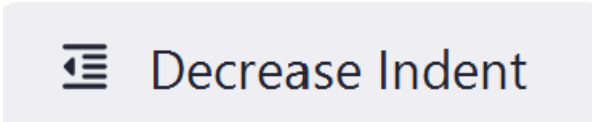
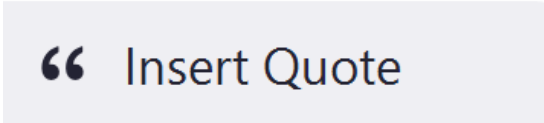

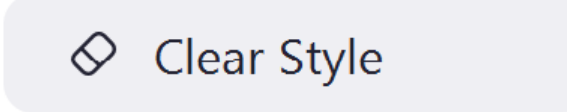
| | | | | |
|----------------------------|---|---|-------------|------|
| 37. | click on everyone button | everyone selected and panel is closed | as expected | Pass |
| 38. | try to send "hello" message | the message sent successfully | as expected | Pass |
| 39. | click on everyone and anyone directly button | everyone and anyone directly selected and panel is closed | as expected | Pass |
| 40. | try to send "hello" message | the message sent successfully | as expected | Pass |
| 41. | click the everyone button to:  | everyone are displayed in panel | as expected | Pass |
| 42. | send "hello" message | message sent to everyone to chat | as expected | Pass |
| 43. | click "user zoom" to direct message to:  (Direct Message) | user zoom are displayed in panel | as expected | Pass |
| 44. | send a message that says "hello" to the user. | "The message has been sent successfully and only the user can view it." | as expected | Pass |
| Sanity – Functionality-GUI | | | | |


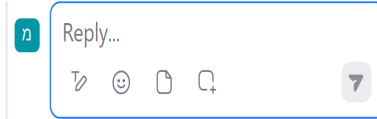

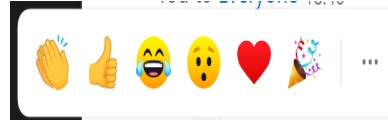

| | | | | |
|-----|------------------------------------|---|-------------|------|
| 45. | click the B icon / or bold button | <p>"The button has been selected and the font has been set to bold."</p>  | as expected | Pass |
| 46. | click the italic icon | <p>"The button has been selected and the font has been set to italic."</p>  | as expected | Pass |
| 47. | click on underline icon | <p>"The button has been selected and the font has underlined."</p>  | as expected | Pass |
| 48. | " click the strikethrough button." | <p>"The button has been selected and the font has strikethrough ."</p>  | as expected | Pass |


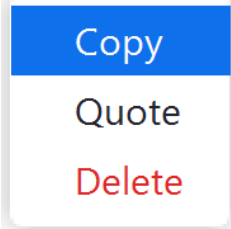
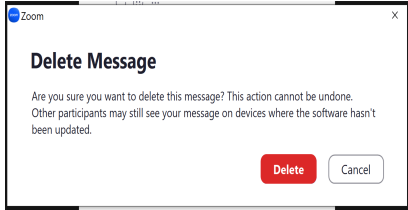
| | | | | |
|-----|--|---|-------------|------|
| 49. | click the color button | opens the panel  | as expected | Pass |
| 50. | click on the text that appears in pink color. | "The font has been set to the color pink." | as expected | Pass |
| 51. | click on the text that appears in green color. | "The font has been set to the color green." | as expected | Pass |
| 52. | click the green background button | "The font has been set to the color green." | as expected | Pass |
| 53. | click the blue background button | "The font has been set to the color blue." | as expected | Pass |
| 54. | click the clear button | "The font has been returned to its normal color ." | as expected | Pass |

| | | | | |
|-----|--|--|-------------|------|
| 55. | click the size icon |  | as expected | Pass |
| 56. | click small button | "The font size has been set to small." | as expected | Pass |
| 57. | click medium button | "The font size has been set to medium ." | as expected | Pass |
| 58. | click large button | "The font size has been set to large ." | as expected | Pass |
| 59. | click the link button  |  | as expected | Pass |

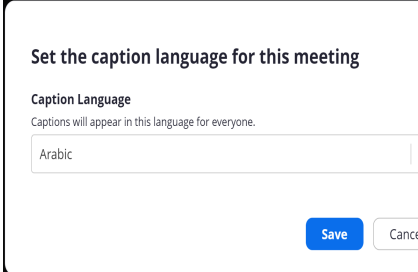
| | | | | |
|-----|---|---|-------------|------|
| 60. | press confirm which link you would like to proceed with by pressing the 'Confirm' button. | a link has been sent | as expected | Pass |
| 61. | click paragraph button  | opens paragraph options panel  | as expected | Pass |
| 62. | choose “ heading 1” | font weight has change to heading 1 | as expected | Pass |
| 63. | choose “ heading 2” | font weight has changed to heading 2 | as expected | Pass |
| 64. | choose “ heading 3” | font weight has changed to heading 3 | as expected | Pass |
| 65. | choose “ paragraph ” | font weight has changed to paragraph | as expected | Pass |
| 66. | click in 3 dots i con top in right on chat  | new list opened  | as expected | Pass |

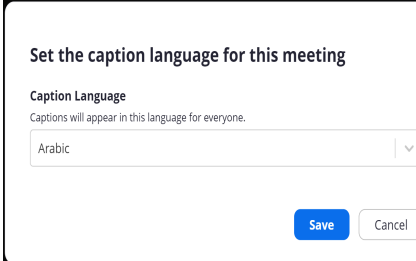
| | | | | |
|-----|--|---|-------------|------|
| 67. | click bulleted list button  | bulleted list appears in chat | as expected | Pass |
| 68. | click numbered list button  | bulleted list appears in chat | as expected | Pass |
| 69. | click increase indent button  | the font increase indent | as expected | Pass |
| 70. | click decrease indent button  | the font decrease indent | as expected | Pass |
| 71. | click inset Quote button  | the font inset Quote To: Everyone  <i>"hello world"</i> | as expected | Pass |
| 72. | click clear button  | the font style cleared | as expected | Pass |


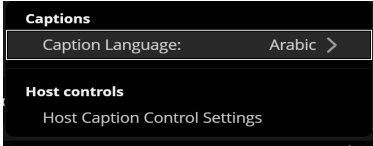
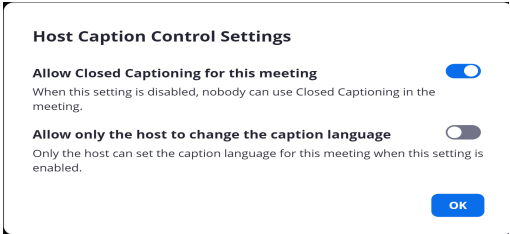
| | | | | |
|-----|--|--|-------------|------|
| 73. | <p>press “reply” button</p>  | <p>input field are displayed in chat</p>  | as expected | Pass |
| 74. | <p>type hello world in input field</p> | <p>hello world displayed in chat</p> | as expected | Pass |
| 75. | <p>press send button</p> | <p>hello world sent to chat</p> | as expected | Pass |
| 76. | <p>press add reaction button</p>  | <p>opens appears new panel</p>  | as expected | Pass |
| 77. | <p>choose like reaction button</p> | <p>like reaction displayed in chat</p>  | as expected | Pass |

| | | | | |
|-----|--|---|-------------|------|
| 78. | press 3 dots button  | displays new list  | as expected | Pass |
| 79. | choose copy button | chat message copied | as expected | Pass |
| 80. | choose quote button | chat message quoted in chat field | as expected | Pass |
| 81. | choose delete | opens new model asking for delete  | as expected | Pass |
| 82. | click delete | chat has deleted in chat | as expected | Pass |

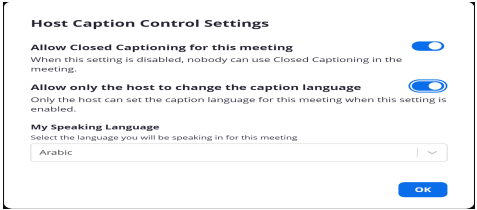
| | | | | |
|--|---|--|-------------|------|
| 83. | click on X button | the chat will close | as expected | Pass |
| 84. | click on merge to meeting window | the chat will merged to the right side thee window | as expected | Pass |
| sanity functionality negative test as guest | | | | |
| 85. | write 513 characters in chat message field | the chat field will not allowed you to write more than 512 characters | as expected | Pass |
| 86. | try to send empty field | the send button will disabled | as expected | Pass |
| 87. | try to send direct message "hello world" to username that doesn't exist. | error message will appear the username is not in this meeting | as expected | Pass |

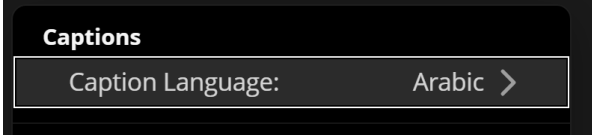

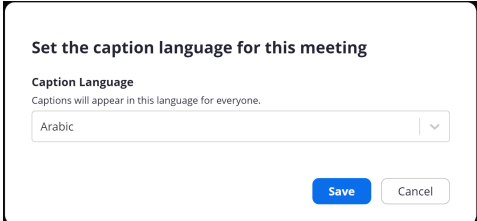
| Show Caption Test | | | | |
|---|------------------------------|---|-------------|------|
| Sanity-positive Functionality && gui Test | | | | |
| 88. | click on show caption button | new modal has opened with language options  | as expected | Pass |
| 89. | choose English language | English language has selected | as expected | Pass |

| | | | | |
|-----|------------------------------|---|-------------|------|
| 90. | click save button | <p>message will appear in screen</p> <p>“you have turned on live transcription” and</p> <p>"The button has now been updated to display 'hide caption' instead."</p> | as expected | Pass |
| 91. | click on hide caption button | <p>"The transcription is not being displayed on the screen." and</p> <p>"The button has now been updated to display show caption' instead."</p> | as expected | Pass |
| 92. | click on show caption again | <p>new modal has opened with language options</p>  | as expected | Pass |

| | | | | |
|-----|--|--|-------------|------|
| 93. | click cancel button | window has closed | as expected | Pass |
| 94. | click on  this icon | <p>a new window has opened</p>  | as expected | Pass |
| 95. | click on host caption control setting button | <p>a new modal has opened</p>  | as expected | Pass |

| | | | | |
|-----|--|---|-------------|------|
| 96. | disable allow closed caption for this meeting button | captions button has hidden from the users a new message has appeared on user screen "The host has disabled captions " | as expected | Pass |
| 97. | click the ok button | the modal has closed | as expected | Pass |
| 98. | enable allow closed caption for this meeting button | captions button has appeared from the users | as expected | Pass |

| | | | | |
|------|--|---|-------------|------|
| 99. | enable the Allow only the host to change the caption language button | <p>my speaking language has displayed on modal</p>  | as expected | Pass |
| 100. | choose your speaking language for example “English” | English language has selected | as expected | Pass |
| 101. | try to say “hello world “ | hello world has disabled on users screen | as expected | Pass |

| | | | | |
|------|--|--|-------------|------|
| 102. | <p>disable the Allow only the host to change the caption language button</p> | <p>my speaking language has hidden on modal and caption language button has hidden form users</p> | as expected | Pass |
| 103. | <p>click on caption language</p>  | <p>a new panel list has opened</p>  | as expected | Pass |
| 104. | <p>choose the English language</p> | <p>"English has been selected and the list is now closed." Set the caption language modal has displayed</p>  | as expected | Pass |

| | | | | |
|------|-------------------|--|-------------|------|
| 105. | click save button | modal has closed and the caption has been disabled on screen | as expected | Pass |
|------|-------------------|--|-------------|------|