

Currency Analysis

130

Currency Counts

9.57K

Max of Open

9.55K

Max of Close

9.31K

Max of Low

10.02K

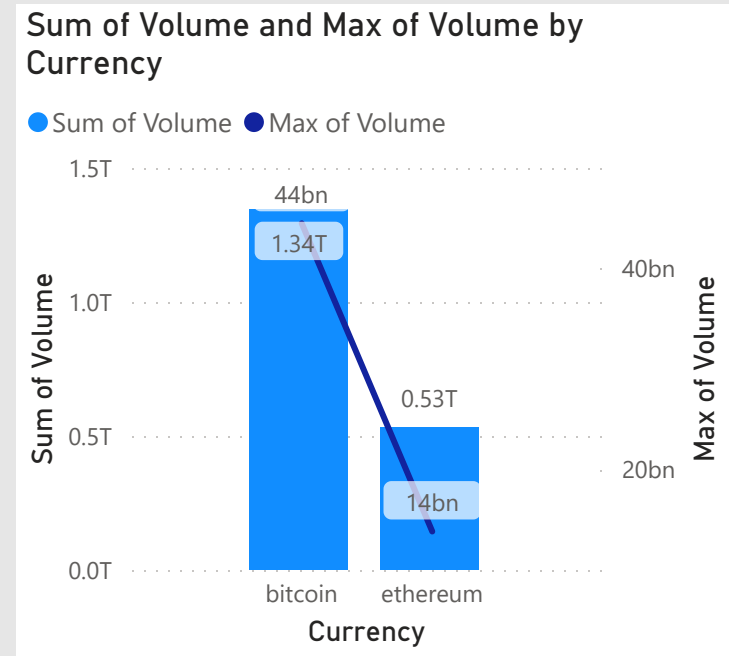
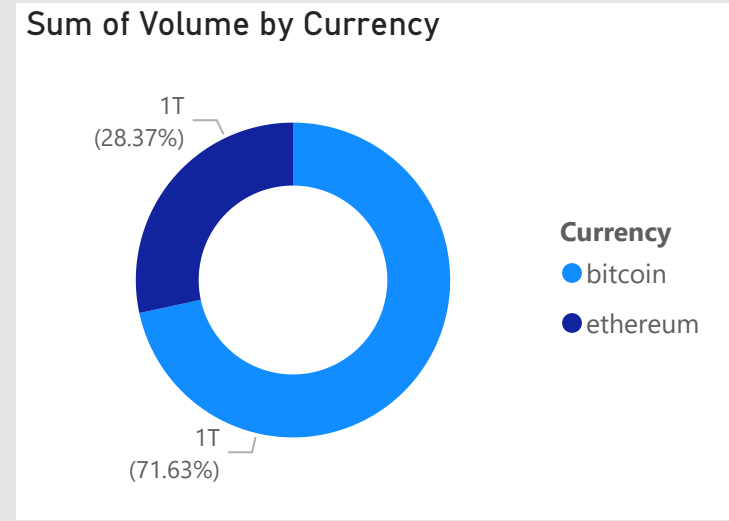
Max of High

44bn

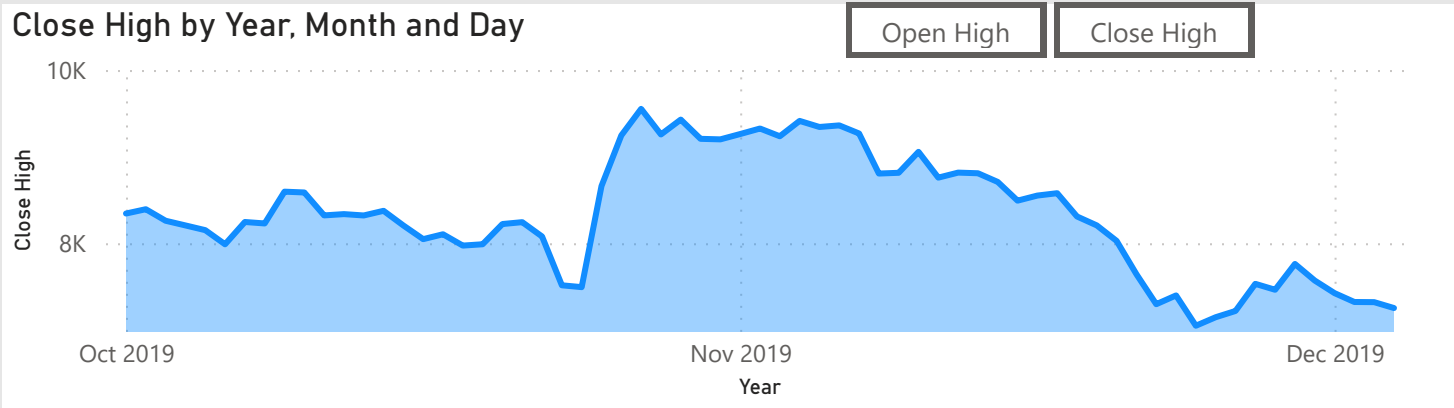
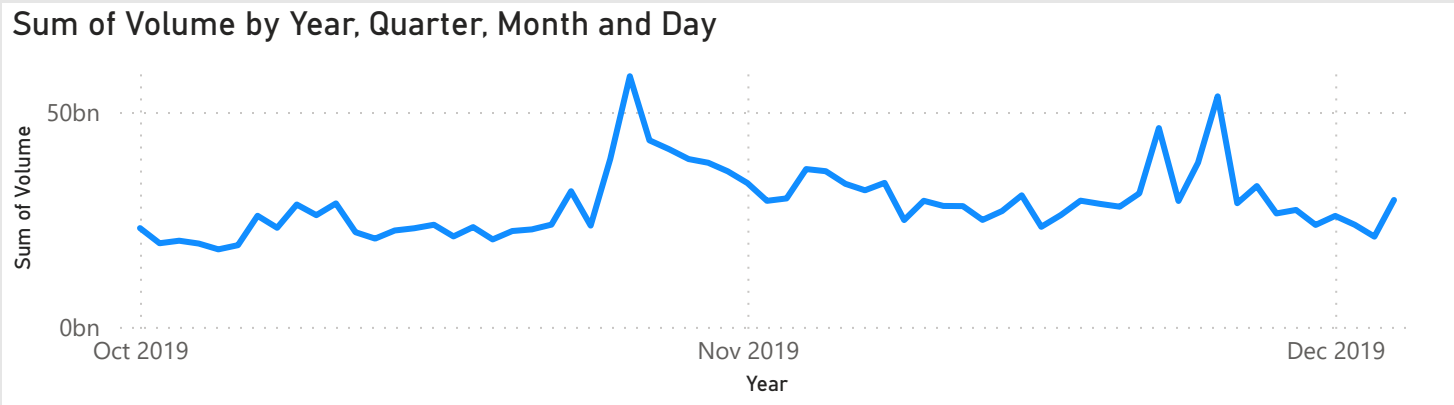
Max of Volume

172bn

Max of Market Cap



Currency	Average of Open	Average of Volume	Average of Low	Average of High	Average of Close	Sum of Market Cap
bitcoin	8343.20	20682909758.00	8184.93	8495.19	8327.62	9757117616915
ethereum	175.29	8190278926.92	171.28	178.65	174.79	1231402238871
Total	4259.25	14436594342.46	4178.11	4336.92	4251.21	10988519855786



Year

2013

2017

2014

2018

2015

2019

2016

Quarter

Qtr 1

Qtr 3

Qtr 2


Qtr 4

Month

October

November

December



Currency Analysis

130

Currency Counts

142.70

Min of Open

142.83

Min of Close

133.80

Min of Low

150.00

Min of High

6bn

Min of Volume

16bn

Min of Market Cap

Year

☐ 2013

☐ 2014

☐ 2015

☐ 2016

☐ 2017

☐ 2018

☒ 2019

Quarter

Qtr 1

Qtr 3

Qtr 2

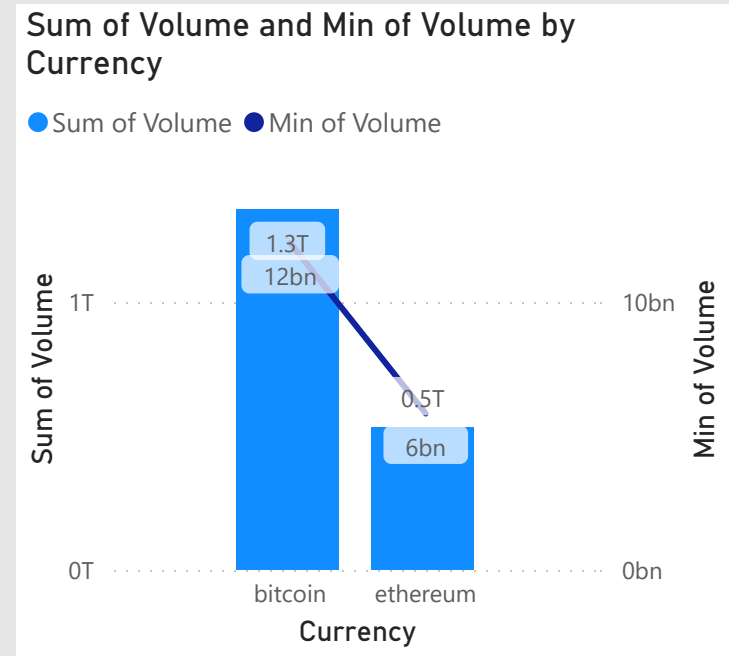
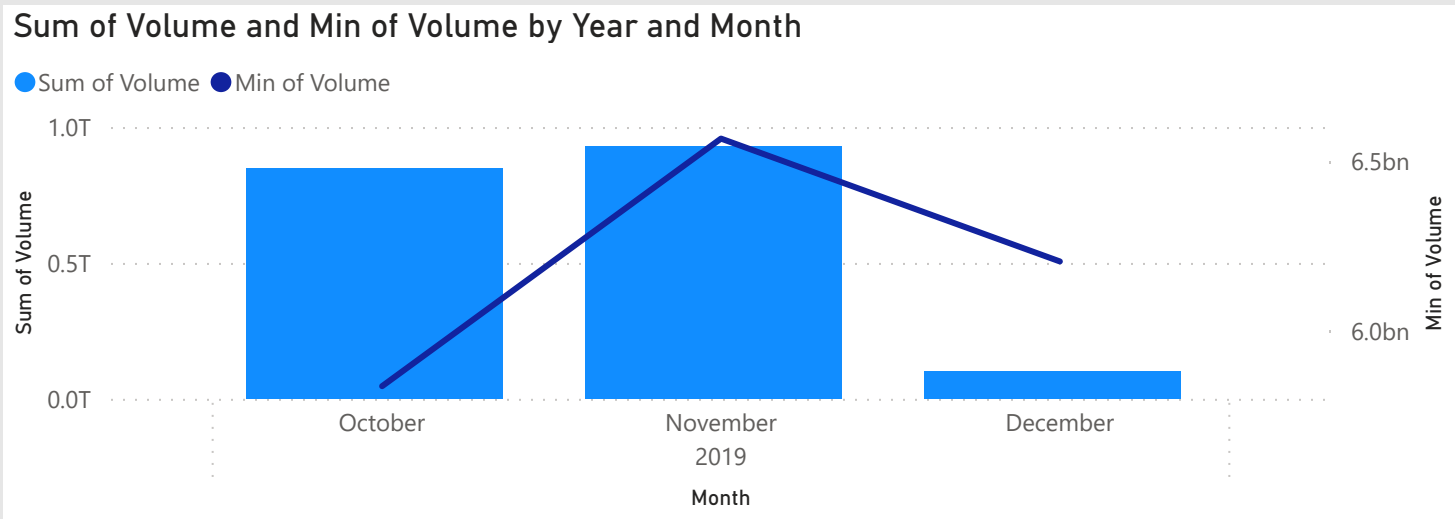
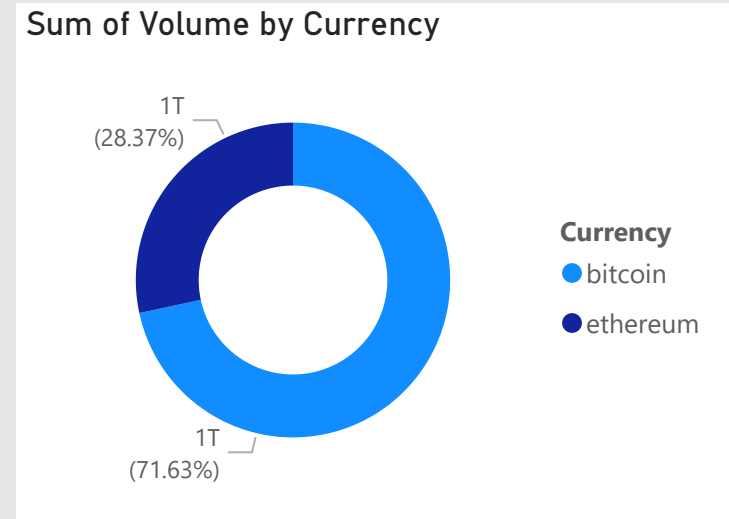
Qtr 4

Month

☐ October

☐ November

☐ December



Currency	Average of Open	Average of Volume	Average of Low	Average of High	Average of Close	Sum of Market Cap
bitcoin	8343.20	20682909758.00	8184.93	8495.19	8327.62	9757117616915
ethereum	175.29	8190278926.92	171.28	178.65	174.79	1231402238871
Total	4259.25	14436594342.46	4178.11	4336.92	4251.21	10988519855786



Currency Analysis

130
Currency Counts

4.26K
Avg Open

4.25K
Avg Close

4.18K
Avg Low

4.34K
Avg High

14.44bn
Avg Volume

84.53bn
Avg Market Cap

Year

- ☐ 2013
- ☐ 2014
- ☐ 2015
- ☐ 2016
- ☐ 2017
- ☐ 2018
- ☒ 2019

Quarter

- Qtr 1

Qtr 3

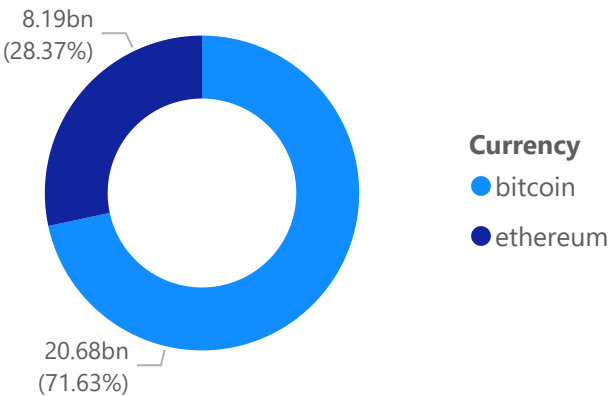
Qtr 2

Qtr 4

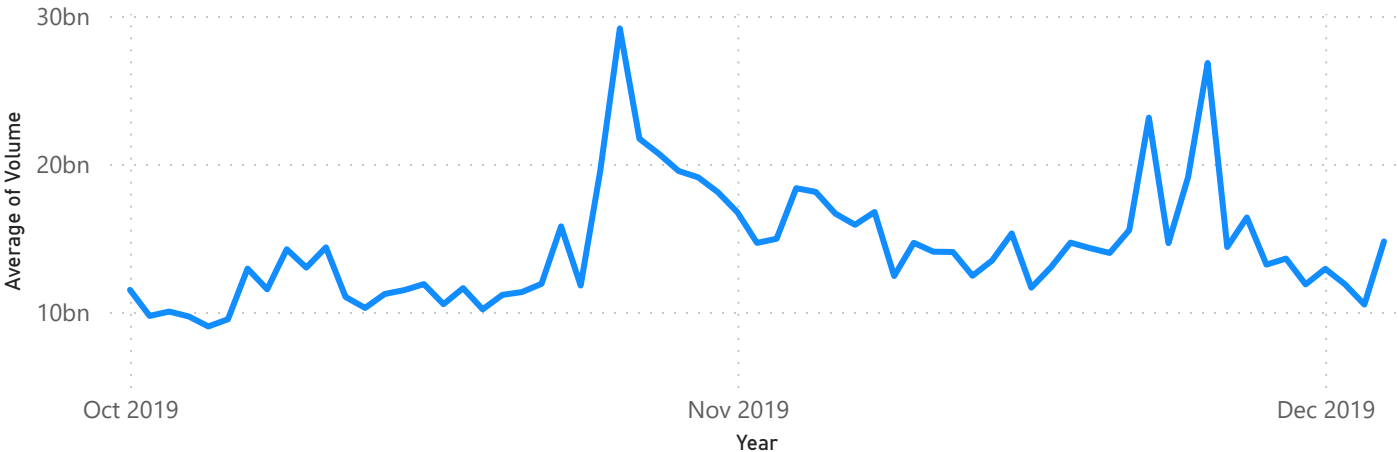
Month

- ☐ October
- ☐ November
- ☐ December

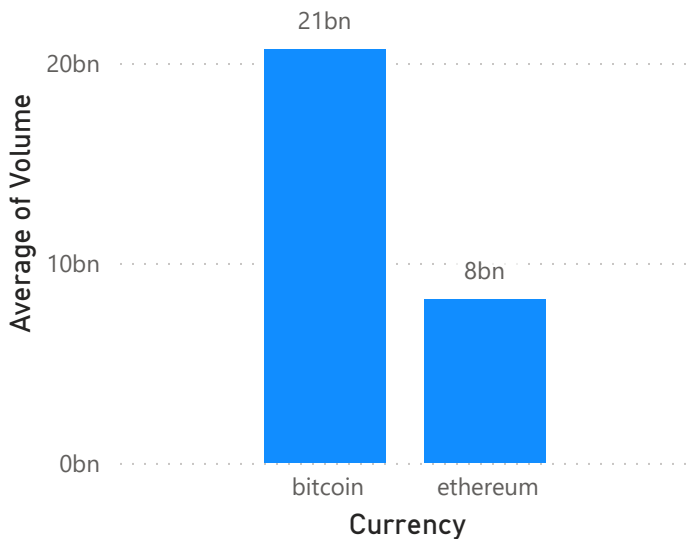
Average of Volume by Currency




Average of Volume by Year, Quarter, Month and Day



Average of Volume by Currency



Currency	Average of Open	Average of Volume	Average of Low	Average of High	Average of Close	Average of Market Cap
bitcoin	8343.20	20682909758.00	8184.93	8495.19	8327.62	150109501798.69
ethereum	175.29	8190278926.92	171.28	178.65	174.79	18944649828.78
Total	4259.25	14436594342.46	4178.11	4336.92	4251.21	84527075813.74



Currency Analysis

130
Currency Counts

3.62K
Median Open

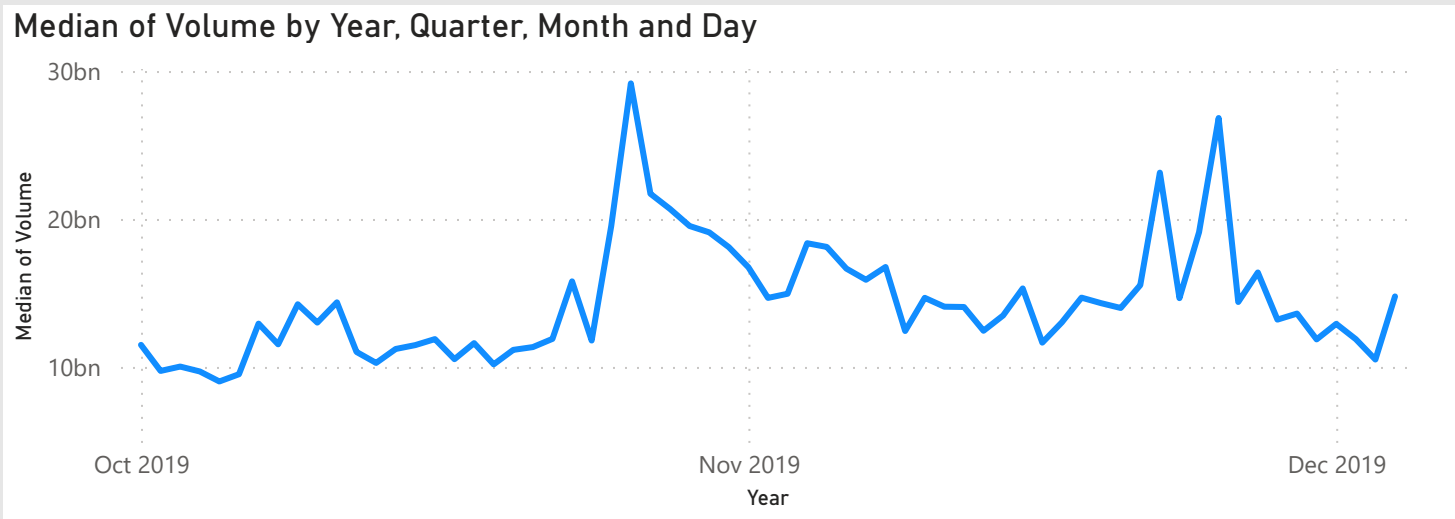
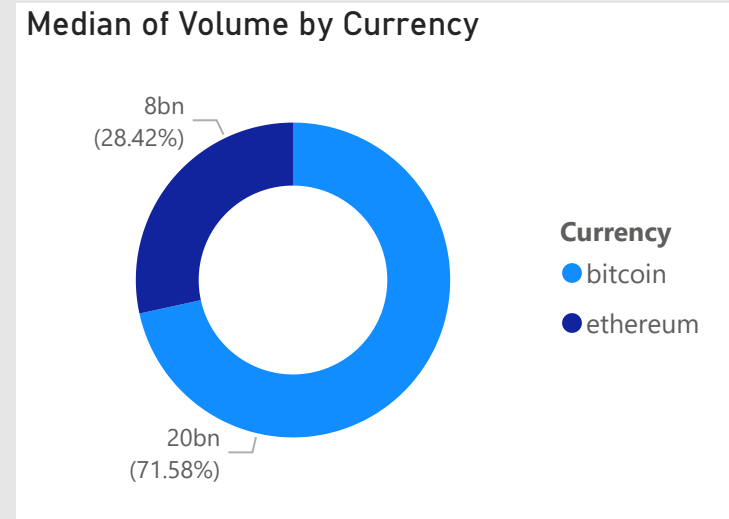
3.62K
Median Close

3.40K
Median Low

3.76K
Median High

13bn
Median Volu...

74bn
Median Market Cap



Year

☐ 2013

☐ 2014

☐ 2015

☐ 2016

☐ 2017

☐ 2018

☒ 2019

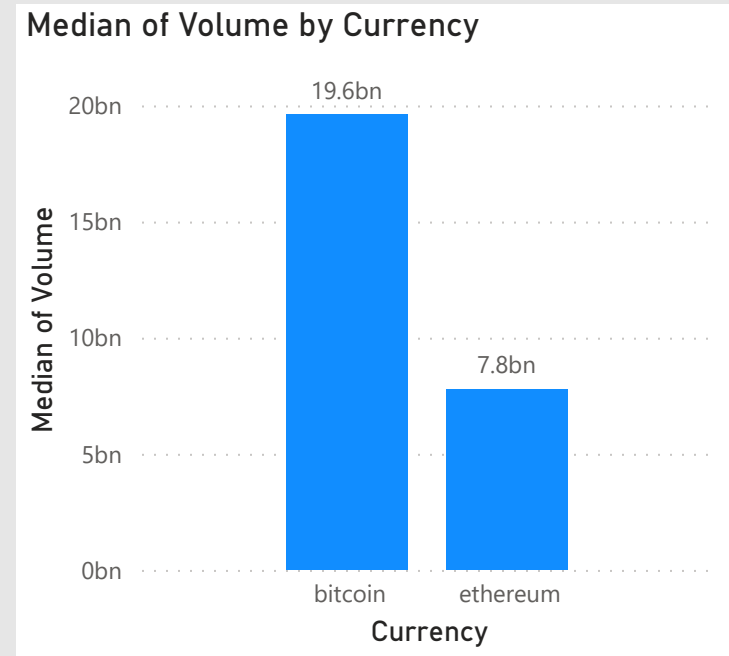
Quarter

Qtr 1

Qtr 3

Qtr 2

Qtr 4




Currency	Median of Open	Median of Volume	Median of Low	Median of High	Median of Close	Median of Market Cap
bitcoin	8305.13	19604381101	8185.76	8410.71	8309.29	149685618275
ethereum	180.50	7782769098	175.81	184.16	180.56	19551368532
Total	3616.59	12663104820	3402.92	3757.90	3620.61	74109467580

Month

☐ October

☐ November

☐ December

Currency Analysis

Currency Counts130

STD Open4.11K

STD Close4.10K

STD Low4.04K

STD High4.19K

STD Volume7.83bn

STD Market Cap66.15bn

Year

☐ 2013

☐ 2014

☐ 2015

☐ 2016

☐ 2017

☐ 2018

☒ 2019

Quarter

Qtr 1

Qtr 3

Qtr 2

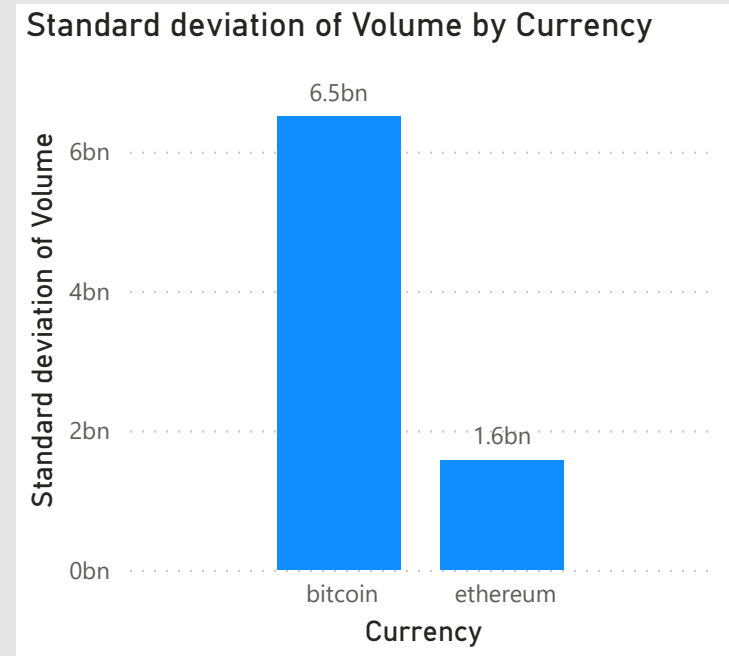
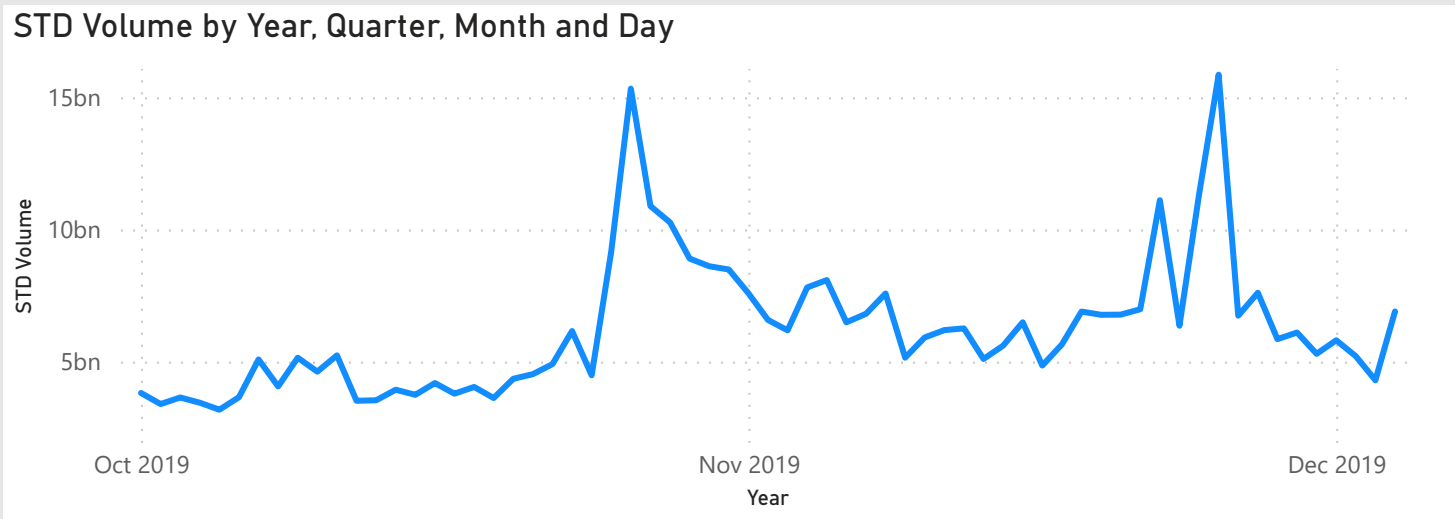
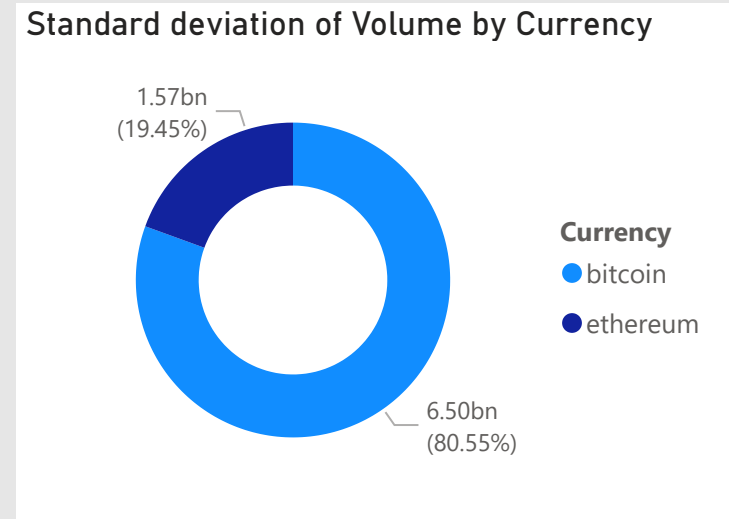
Qtr 4

Month

☐ October

☐ November

☐ December



Currency	Standard deviation of Open	Standard deviation of Volume	Standard deviation of Low	Standard deviation of High	Standard deviation of Close	Standard deviation of Market Cap
bitcoin	665.81	6498407943.20	695.75	683.82	679.65	12175575240.29
ethereum	13.56	1569587311.98	14.34	13.68	13.97	1494061971.92
Total	4111.02	7833448240.30	4036.93	4186.30	4104.66	66153556403.84



Currency
Analysis

130
Currency Counts

553.7...
Sum of Open

552.6...
Sum of Close

543.15...
Sum of Low

563.80K
Sum of High

2T
Sum of Volume

11T
Sum of Market Cap

Currency	Month	Month No	Volume	%GT Sum of Volume
bitcoin	October	10	12200497197	0.91%
bitcoin	October	10	13125712443	0.98%
bitcoin	October	10	13139456229	0.98%
bitcoin	October	10	13160830305	0.98%
bitcoin	October	10	13668823409	1.02%
bitcoin	October	10	13797825640	1.03%
bitcoin	October	10	13808286059	1.03%
bitcoin	October	10	14313052244	1.06%
bitcoin	October	10	14532641605	1.08%
bitcoin	October	10	15151387859	1.13%
bitcoin	October	10	15220412632	1.13%
bitcoin	October	10	15305343413	1.14%
bitcoin	October	10	15504249442	1.15%
bitcoin	October	10	15592264032	1.16%
bitcoin	October	10	15651592610	1.16%
bitcoin	October	10	15868748866	1.18%
bitcoin	October	10	16071646996	1.20%
bitcoin	October	10	16268708849	1.21%
bitcoin	October	10	16803377857	1.25%
bitcoin	October	10	17618660671	1.31%
bitcoin	October	10	18009742607	1.34%
bitcoin	October	10	19384942333	1.44%
bitcoin	October	10	19604381101	1.46%
bitcoin	October	10	21942878958	1.63%
bitcoin	October	10	26583653947	1.98%
bitcoin	October	10	27706531577	2.06%
bitcoin	October	10	28426779937	2.11%
bitcoin	October	10	28705065488	2.14%
bitcoin	October	10	30948255332	2.30%
bitcoin	October	10	32593129501	2.42%
bitcoin	October	10	44496255609	3.31%
bitcoin	November	11	16495389808	1.23%
Total				100.00%

Currency	Month	Month No	Volume	%GT Sum of Volume
ethereum	October	10	5837211771	1.10%
ethereum	October	10	5852890674	1.10%
ethereum	December	12	6204379850	1.17%
ethereum	October	10	6248928449	1.17%
ethereum	October	10	6335595250	1.19%
ethereum	October	10	6381403725	1.20%
ethereum	October	10	6551453871	1.23%
ethereum	November	11	6565950868	1.23%
ethereum	December	12	6670561362	1.25%
ethereum	October	10	6733182273	1.26%
ethereum	October	10	6737237423	1.27%
ethereum	November	11	6789888120	1.28%
ethereum	October	10	6801091120	1.28%
ethereum	October	10	6815820627	1.28%
ethereum	October	10	6990951966	1.31%
ethereum	December	12	7102780298	1.33%
ethereum	November	11	7205785149	1.35%
ethereum	October	10	7276520699	1.37%
ethereum	November	11	7277418704	1.37%
ethereum	October	10	7300917537	1.37%
ethereum	November	11	7343173596	1.38%
ethereum	November	11	7346531960	1.38%
ethereum	November	11	7364325471	1.38%
ethereum	October	10	7466282780	1.40%
ethereum	October	10	7494328840	1.41%
ethereum	November	11	7503898278	1.41%
ethereum	November	11	7536699743	1.42%
ethereum	October	10	7566257807	1.42%
ethereum	November	11	7648516297	1.44%
ethereum	October	10	7676276225	1.44%
ethereum	October	10	7691244590	1.44%
ethereum	October	10	7731456579	1.45%
Total				100.00%

Year

- ☐ 2013
- ☐ 2014
- ☐ 2015
- ☐ 2016
- ☐ 2017
- ☐ 2018
- ☒ 2019

Quarter

Qtr 1

Qtr 3

Qtr 2

Qtr 4

Month

- ☐ October
- ☐ November
- ☐ December



Currency
Analysis

2136
Currency Counts

3.93K
STD Open

3.93K
STD Close

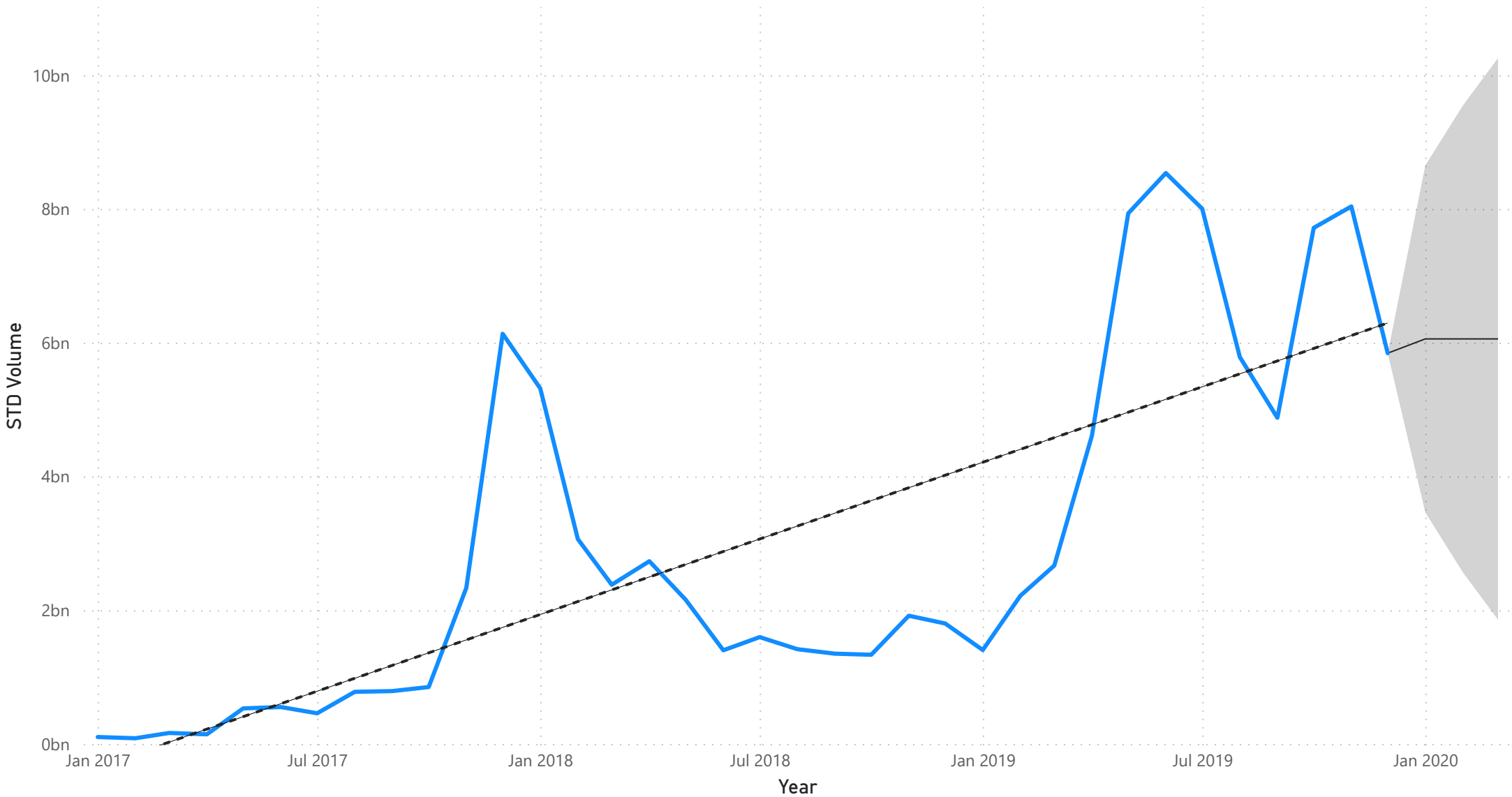
3.78K
STD Low

4.05K
STD High

6.42bn
STD Volume

61.30bn
STD Market Cap

STD Volume by Year and Month



Year

- ☐ 2013
- ☐ 2014
- ☐ 2015
- ☐ 2016
- ☒ 2017
- ☒ 2018
- ☒ 2019

Quarter

Qtr 1

Qtr 3

Qtr 2

Qtr 4

Month

- ☐ January
- ☐ February
- ☐ March
- ☐ April
- ☐ May
- ☐ June
- ☐ July
- ☐ August
- ☐ September
- ☐ October
- ☐ November
- ☐ December



Currency
Analysis

2136
Currency Counts

3.93K
STD Open

3.93K
STD Close

3.78K
STD Low

4.05K
STD High

6.42bn
STD Volume

61.30bn
STD Market Cap

Year

☐ 2013

☐ 2014

☐ 2015

☐ 2016

☒ 2017

☒ 2018

☒ 2019

Quarter

Qtr 1

Qtr 3

Qtr 2

Qtr 4

Month

☐ January

☐ February

☐ March

☐ April

☐ May

☐ June

☐ July

☐ August

☐ September

☐ October

☐ November

☐ December

Year

2019

Month

June

Currency

Total Volume
12054089453045

2017
1141041880964

2018
3044253854531

2019
7868793717550

February
300531671042

March
436834913860

April
649921380744

May
1038506912750

June
946445057784


July
926079666924

August
737376513392

September
703949654529

bitcoin
675855385074

ethereum
270589672710



Currency Analysis

2136
Currency Counts

3.93K
STD Open

3.93K
STD Close

3.78K
STD Low

4.05K
STD High

6.42bn
STD Volume

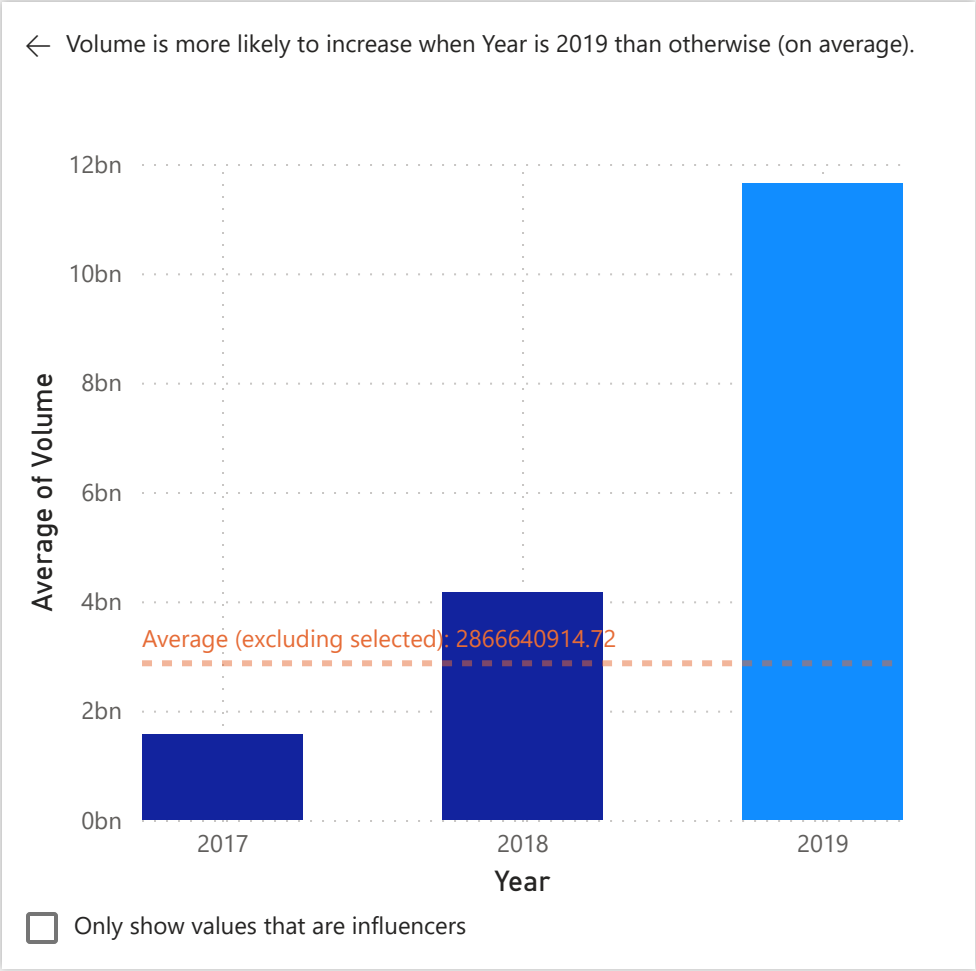
61.30bn
STD Market Cap

Key influencers Top segments

What influences Volume to

Increase

 ?



Year

☐ 2013
☐ 2014
☐ 2015
☐ 2016
☒ 2017
☒ 2018
☒ 2019

Quarter

Qtr 1

Qtr 3

Qtr 2

Qtr 4

Month

☐ January
☐ February
☐ March
☐ April
☐ May
☐ June
☐ July
☐ August
☐ September
☐ October
☐ November
☐ December