



## Employee Survey Overview



Office Leave?

All

Health Treatment?

All

Self Employed?

All

46

Total Countries

32

Average Age

46

Total States

509

Total Supervisors

369

Remote Workers

1229

Total Employees

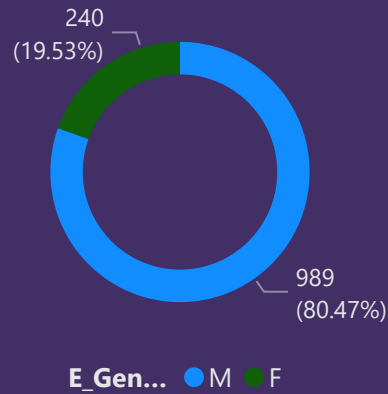
1008

Tech Employees

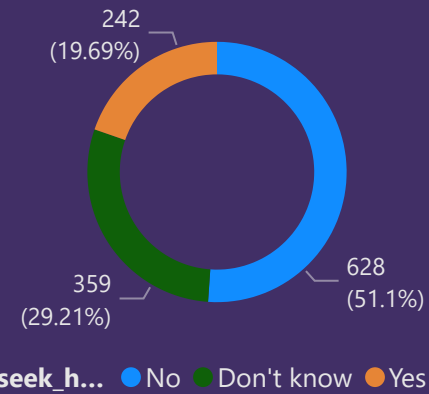
277

Health Awareness

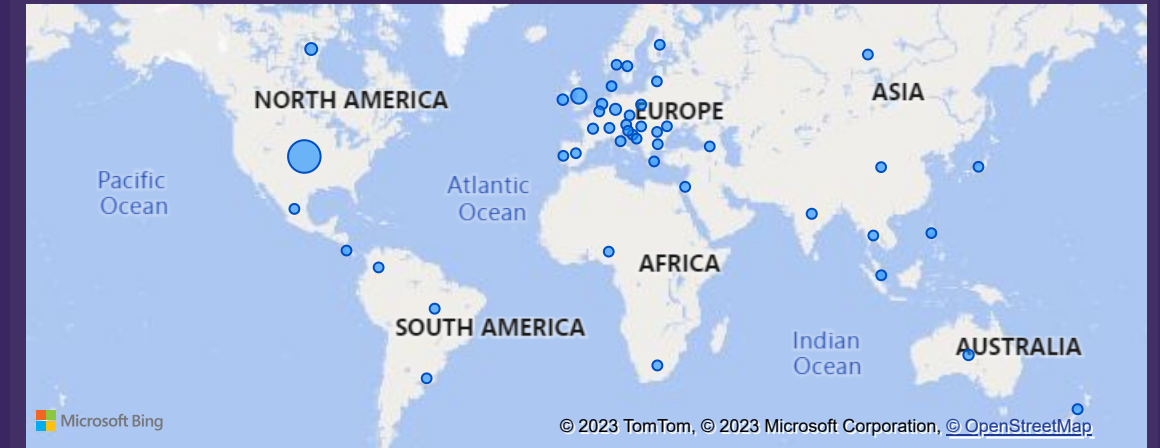
Count of no\_employees by E\_Gender



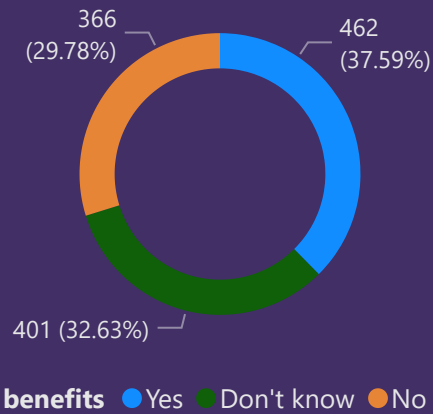
Count of no\_employees by seek\_help



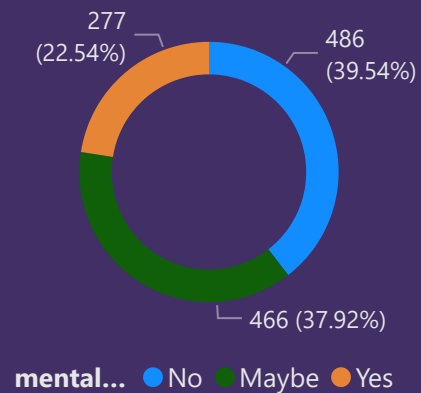
Total Employees by Country



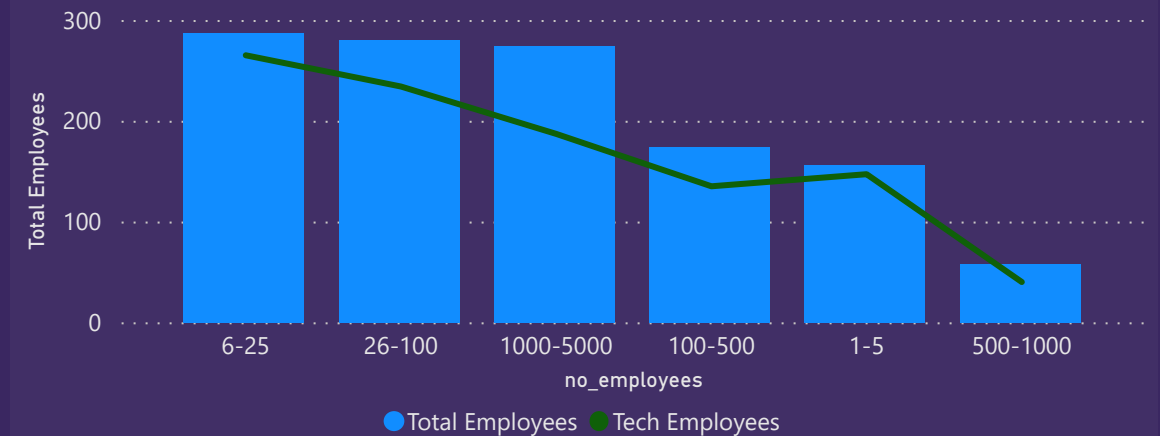
Count of no\_employees by benefits



Count of no\_employees by mental\_health\_consequence



Total Employees and Tech Employees by no\_employees





## Employee Survey Details



Office Leave?

All

Health Treatment?

All

Self Employeed?

All

46

Total Countries

32

Average Age

46

Total States

509

Total Supervisors

369

Remote Workers

1229

Total Employees

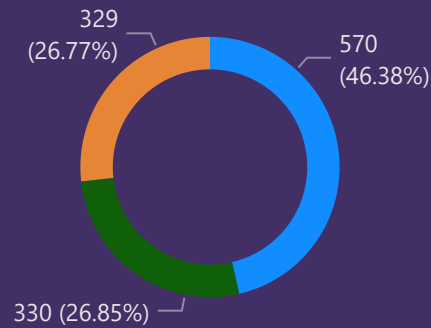
1008

Tech Employees

277

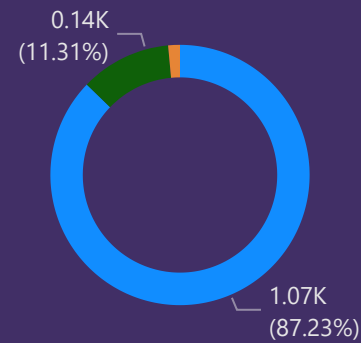
Health Awareness

Count of no\_employees by mental\_vs\_physical



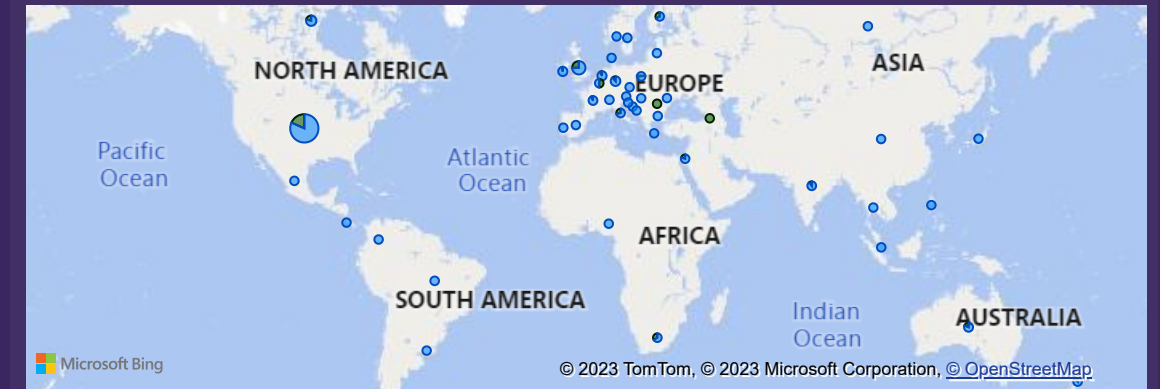
mental... ● Don't know ● Yes ● No

Count of no\_employees by self\_employed



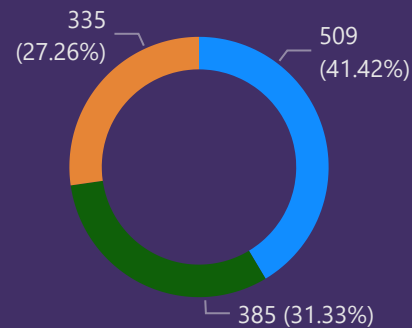
self\_e... ● No ● Yes ● NA

Total Employees by Country and tech\_company



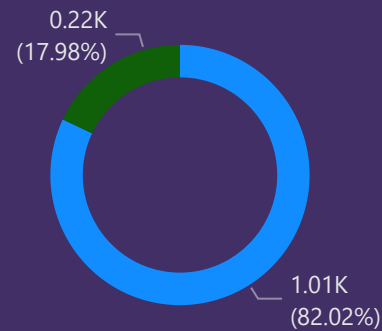
tech\_company ● No ● Yes

Count of no\_employees by supervisor



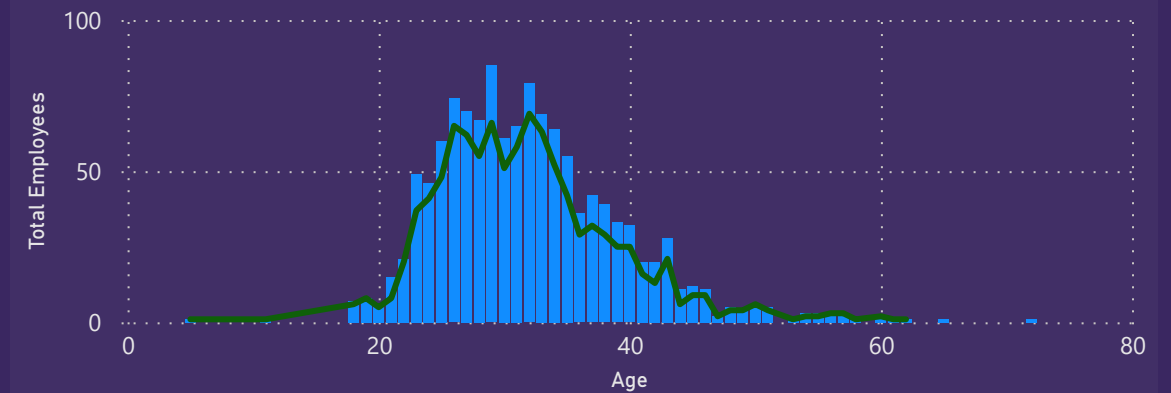
superv... ● Yes ● No ● Some of them

Count of no\_employees by tech\_company



tech\_c... ● Yes ● No

Total Employees and Tech Employees by Age



● Total Employees ● Tech Employees





# Employee Health Analysis



Office Leave?

All

Health Treatment?

All

Self Employed?

All

46

Total Countries

32

Average Age

46

Total States

509

Total Supervisors

369

Remote Workers

1229

Total Employees

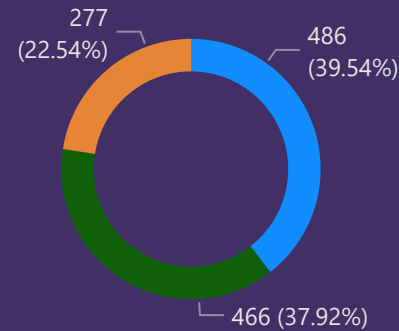
1008

Tech Employees

277

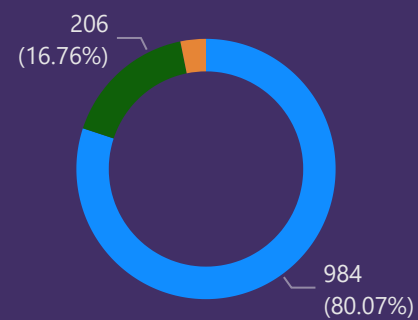
Health Awareness

Count of no\_employees by mental\_health\_consequence



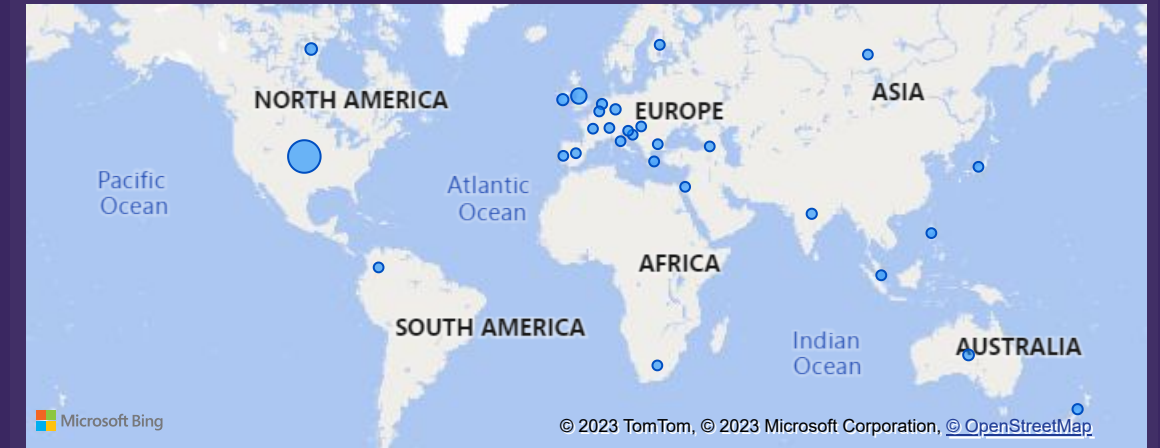
mental... ● No ● Maybe ● Yes

Count of no\_employees by mental\_health\_interview

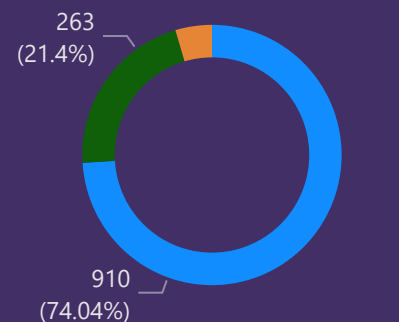


mental... ● No ● Maybe ● Yes

Health Awareness by Country

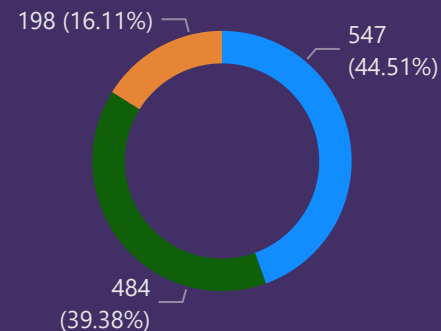


Count of no\_employees by phys\_health\_consequence



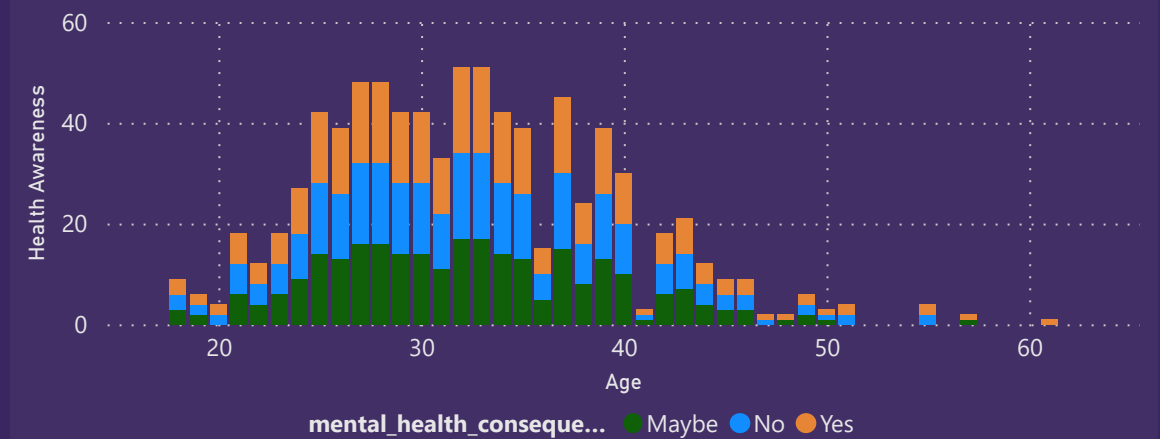
phys\_h... ● No ● Maybe ● Yes

Count of no\_employees by phys\_health\_interview



phys\_h... ● Maybe ● No ● Yes

Health Awareness by Age and mental\_health\_consequence





# Employee Job Analysis



Office Leave?

All

Health Treatment?

All

Self Employed?

All

46

Total Countries

32

Average Age

46

Total States

509

Total Supervisors

369

Remote Workers

1229

Total Employees

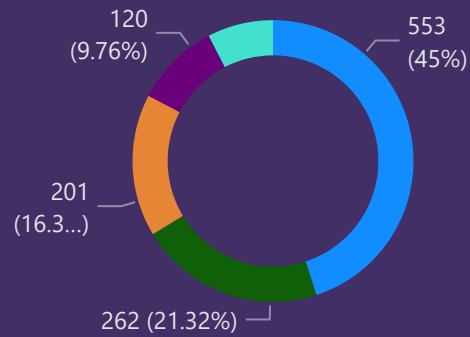
1008

Tech Employees

277

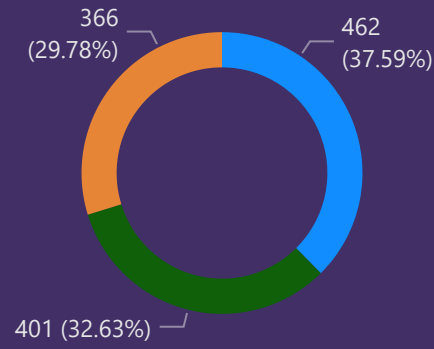
Health Awareness

Count of no\_employees by leave



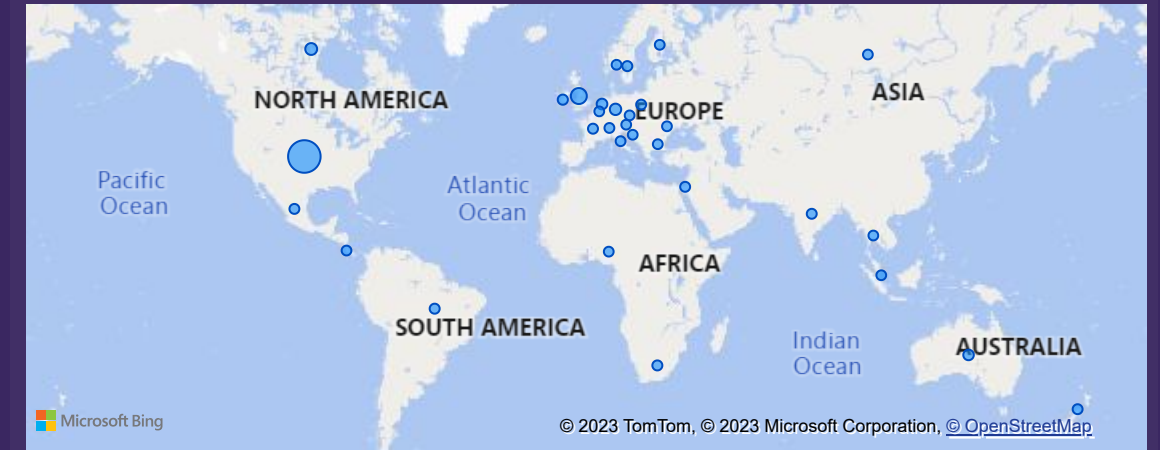
leave ● Don't know ● Somewhat easy

Count of no\_employees by benefits

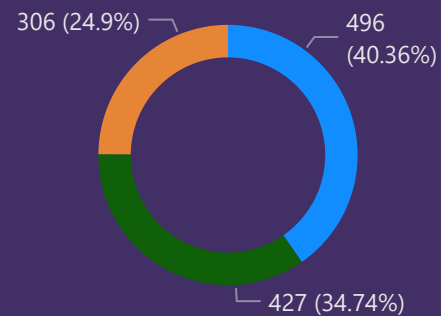


benefits ● Yes ● Don't know ● No

Total Supervisors by Country

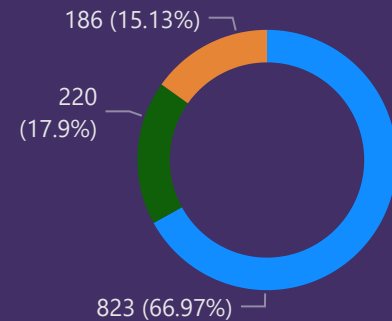


Count of no\_employees by care\_options



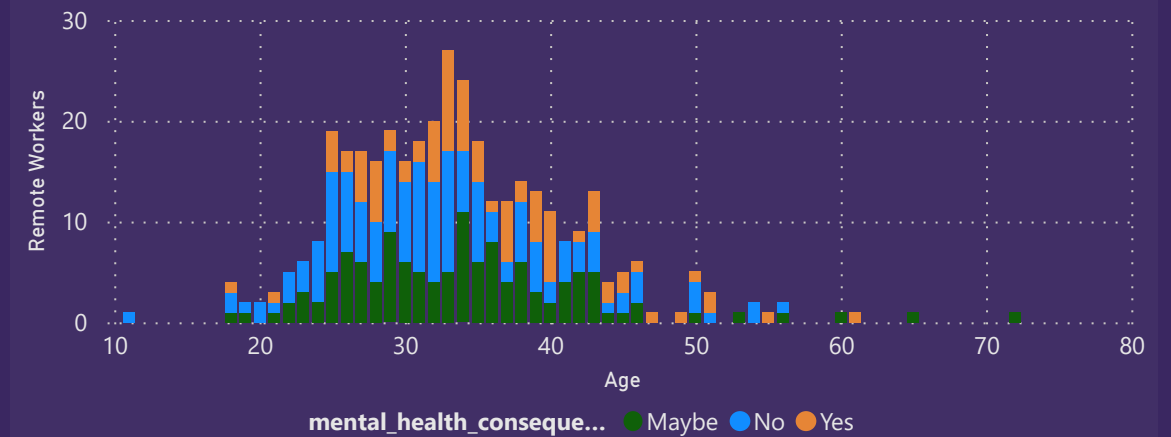
care\_o... ● No ● Yes ● Not sure

Count of no\_employees by wellness\_program



wellne... ● No ● Yes ● Don't know

Remote Workers by Age and mental\_health\_consequence





# Employee Survey Tree



Office Leave?

All



Work Interface?

All



Self Employed?

All



46

Total Countries

32

Average Age

46

Total States

509

Total Supervisors

369

Remote Workers

1229

Total Employees

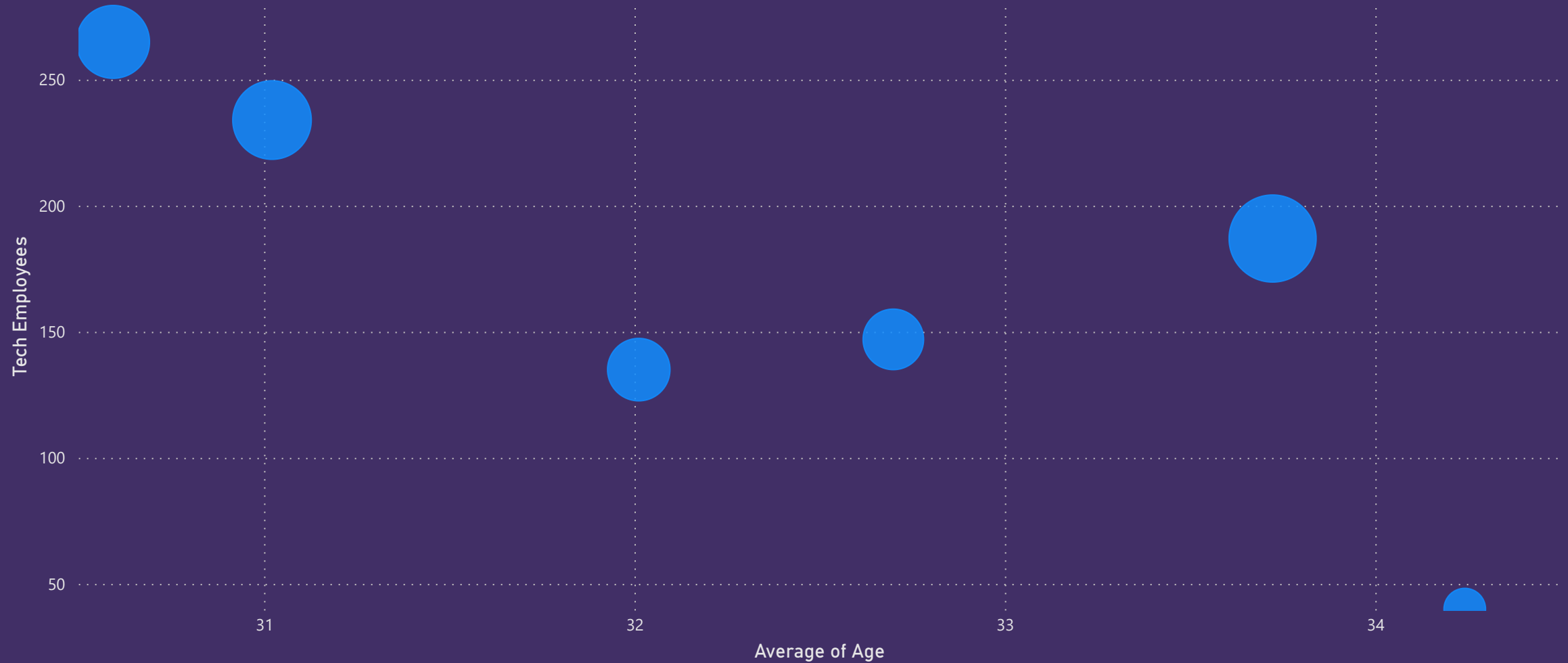
1008

Tech Employees

277

Health Awareness

Average of Age, Tech Employees and Health Awareness by no\_employees





# Employee Survey Tree



Office Leave?

All



Work Interface?

All



Self Employeed?

All



46

Total Countries

32

Average Age

46

Total States

509

Total Supervisors

369

Remote Workers

1229

Total Employees

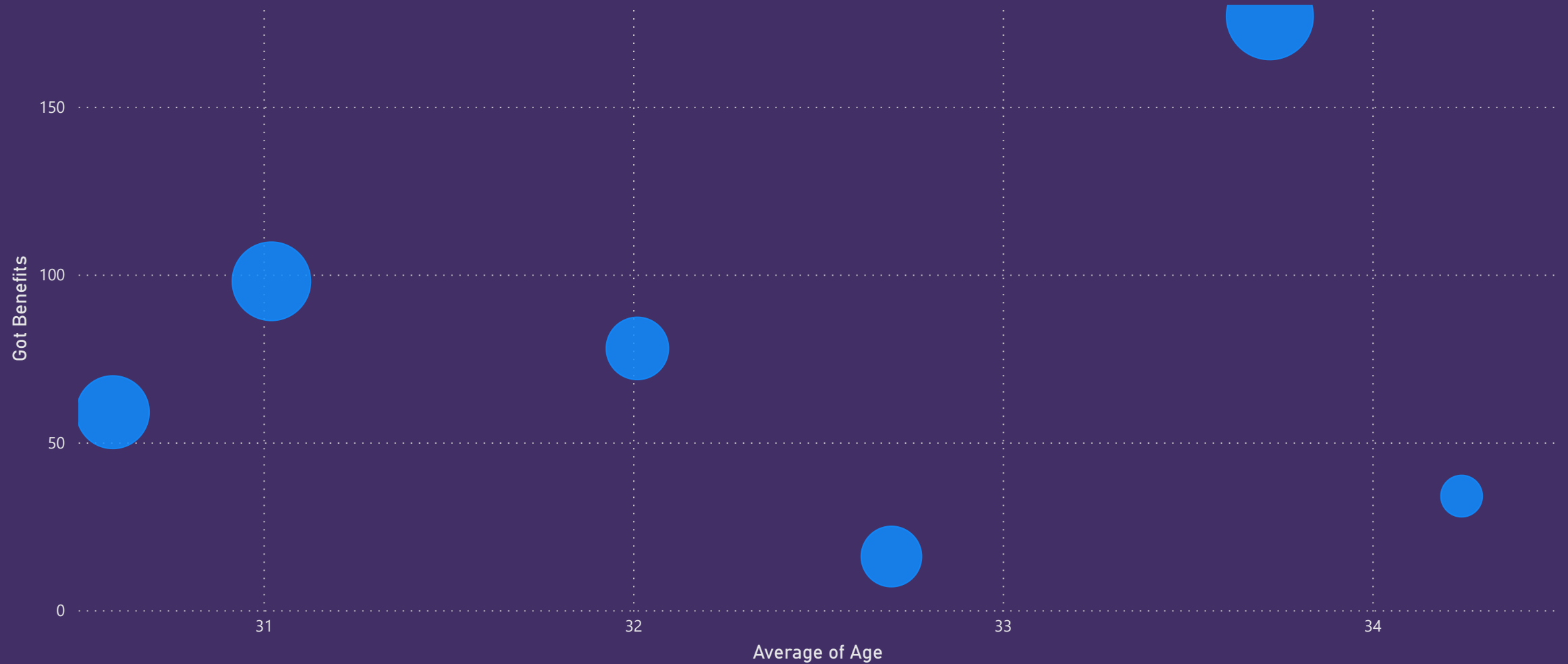
1008

Tech Employees

277

Health Awareness

Average of Age, Got Benefits and Health Awareness by no\_employees





# Employee Survey Tree



Office Leave?

All

Work Interface?

All

Self Employed?

All

46

Total Countries

32

Average Age

46

Total States

509

Total Supervisors

369

Remote Workers

1229

Total Employees

1008

Tech Employees

277

Health Awareness

Country



United States

benefits



Yes

care\_options



Yes

coworkers



Some of them

leave



Total Employees  
1229

United States  
733

United Kingdom  
179

Canada  
69

Germany  
44

Ireland  
27

Netherlands  
27

Yes  
386

Don't know  
232

No  
115

Yes  
229

No  
81

Not sure  
76

Some of them  
148

No  
41

Yes  
40

Don't know  
65

Somewhat easy  
36

Very easy  
28

Somewhat difficult  
10

Very difficult  
9





# Employee Survey Tree



Office Leave?

All



Work Interface?

All



Self Employeed?

All



46

Total Countries

32

Average Age

46

Total States

509

Total Supervisors

369

Remote Workers

1229

Total Employees

1008

Tech Employees

277

Health Awareness

Ask a question about your data



Try one of these to get started

top states by total employees

top states by total supervisors

top countries by total employees

what is the total employees by state

top countries by tech employees

Show all suggestions

