



Patients
Overview

Select
Height

151.13

160.00

Select
Weight

50.91

99.93

Select Marital
Status

All



Select
Age

18

71



48.54

Avg Age

154.34

Avg Height

78.63

Avg Weight

22.93

Avg BMI

253.64K

Total Patients

126.92K

Total Males

126.72K

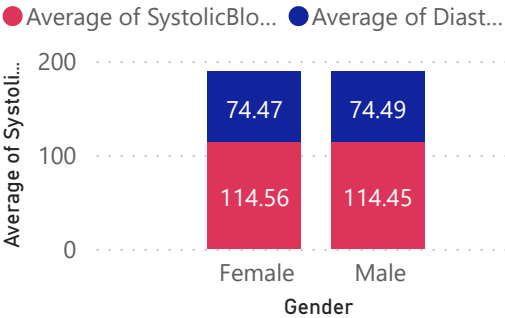
Total Females

2414

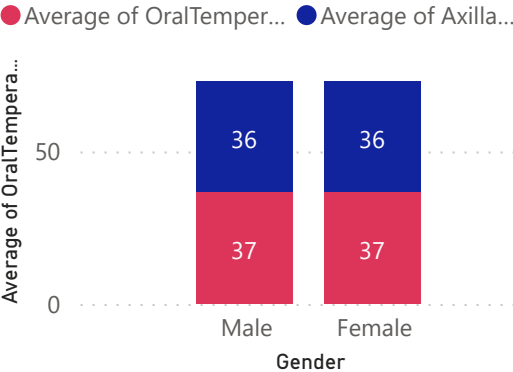
Total Married



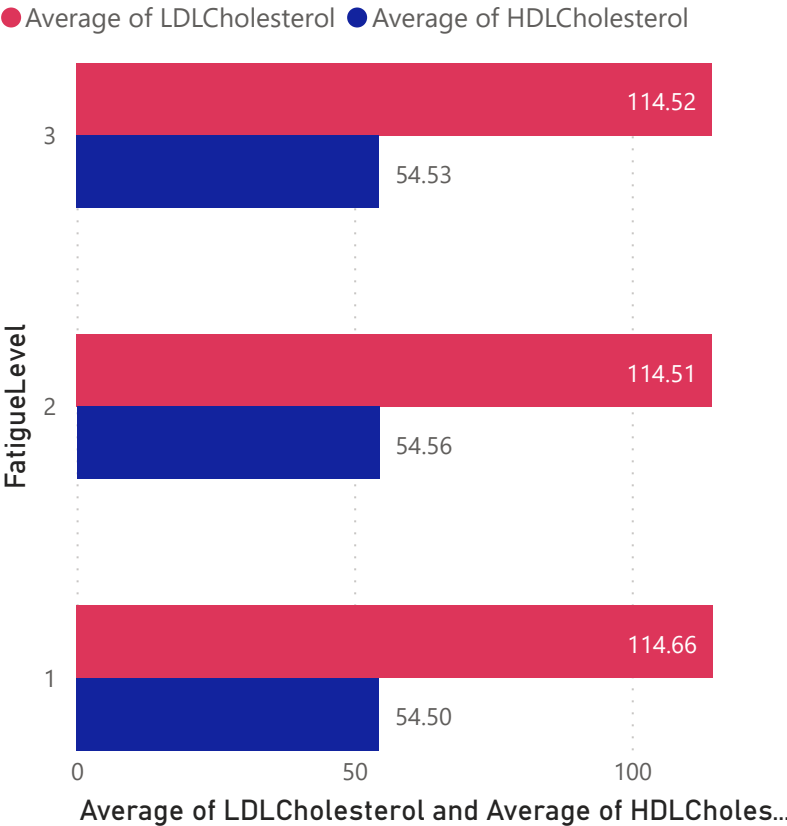
Avg Blood Pressure by Gender



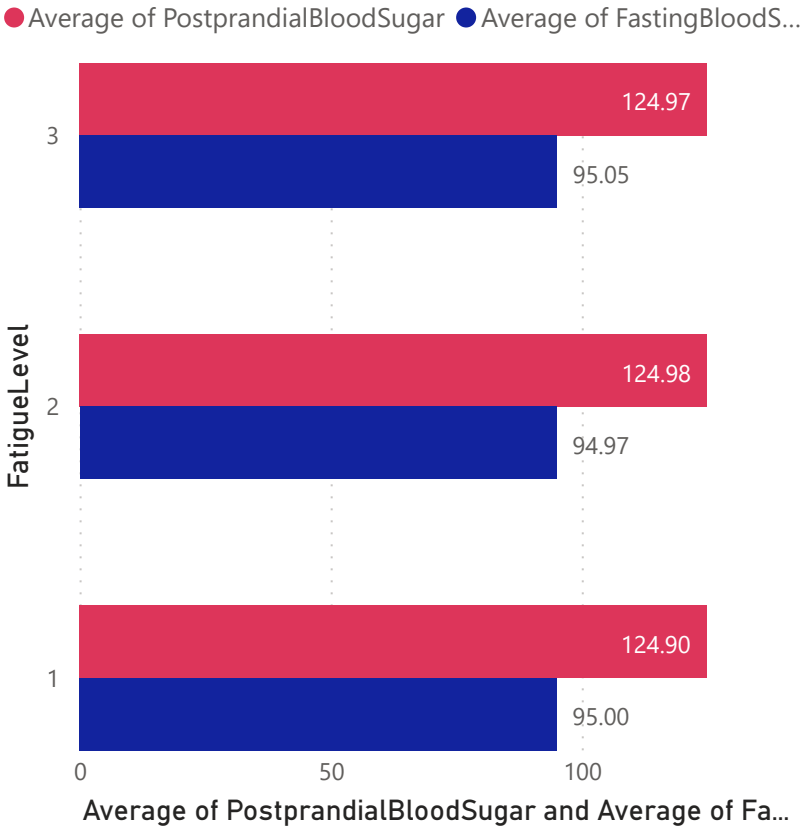
Avg Temprature by Gender



Avg Low & High Cholesterol by Fatigue Level



Total Work Days and Attendance Rate by Department





Breathing Diagnose

Select
Height

151.13

160.00

Select
Weight

50.91

99.93

Select Marital
Status

All

Select
Age

18

71



48.54

Avg Age

154.34

Avg Height

78.63

Avg Weight

22.93

Avg BMI

253.64K

Total Patients

126.92K

Total Males

126.72K

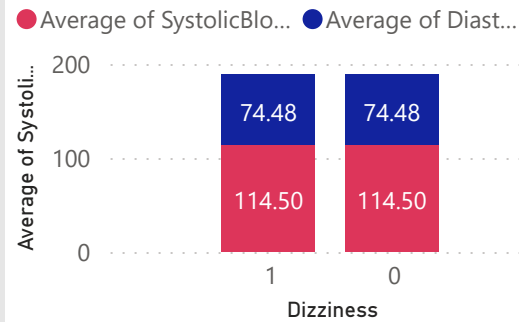
Total Females

2414

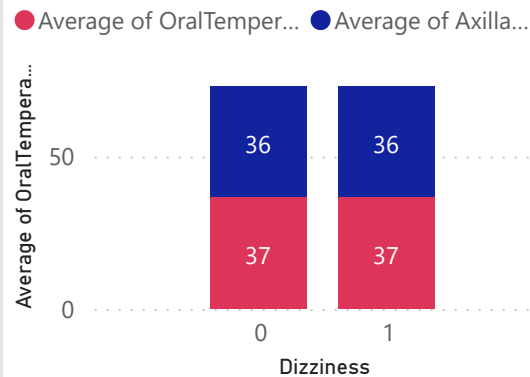
Total Married



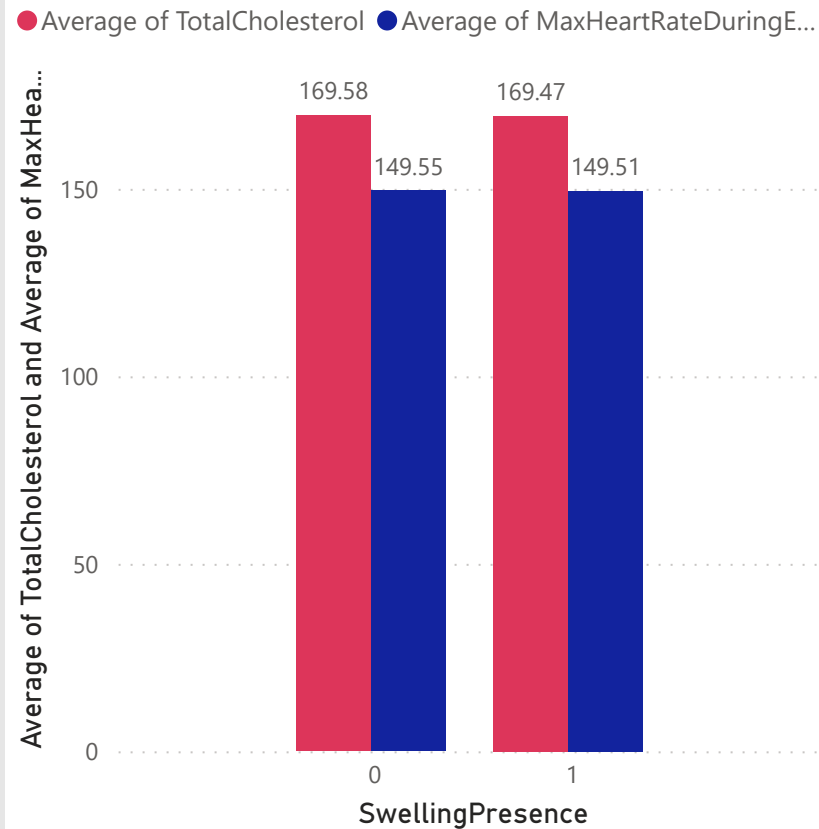
Avg Blood Pressure by Dizziness



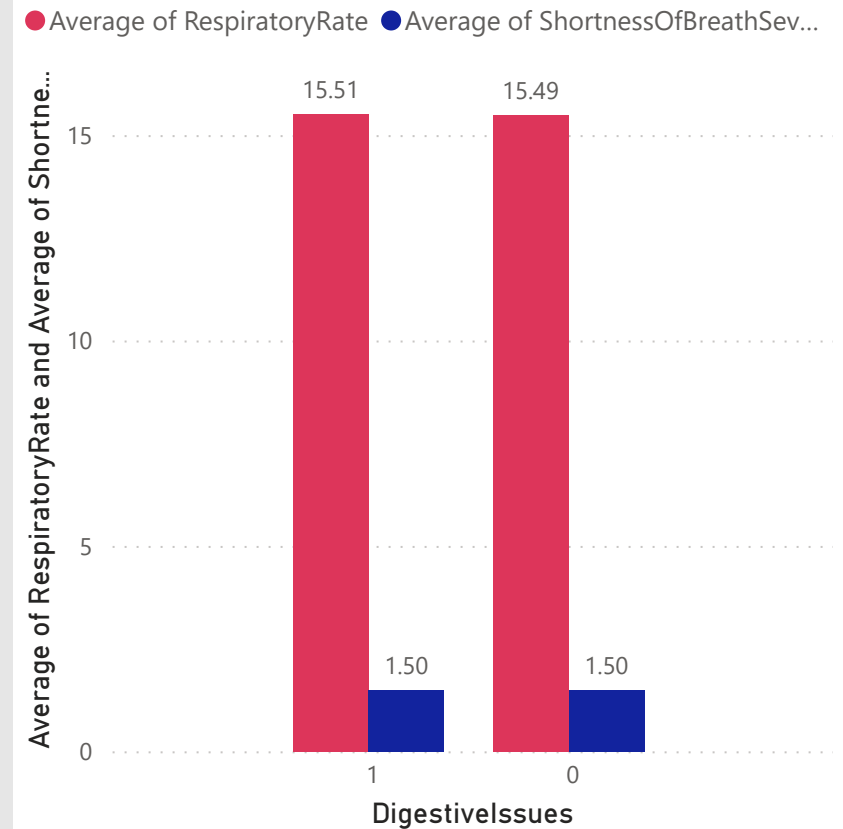
Avg Temperature by Dizziness



Avg Low & High Cholesterol by Fatigue Level



Avg Breathing and Respiration by Degestive Issue





Pain Diagnose

Select Height

151.13

160.00

Select Weight

50.91

99.93

Select Marital Status

All

Select Age

18

71



48.54

Avg Age

154.34

Avg Height

78.63

Avg Weight

22.93

Avg BMI

253.64K

Total Patients

126.92K

Total Males

126.72K

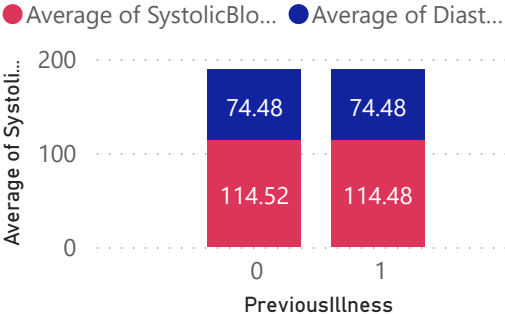
Total Females

2414

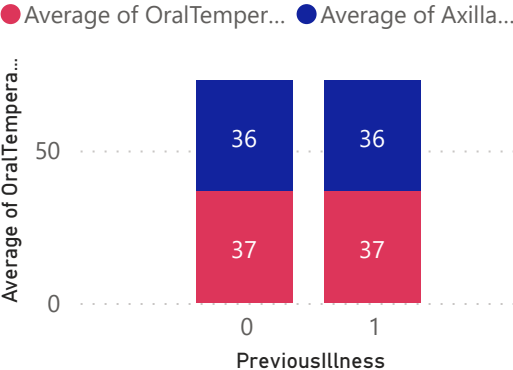
Total Married



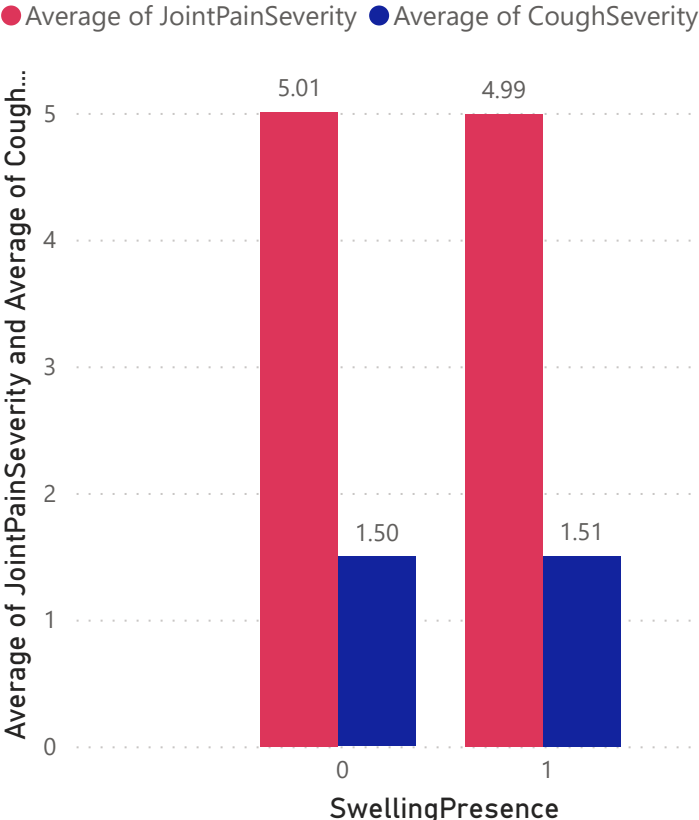
Avg Blood Pressure by Illness



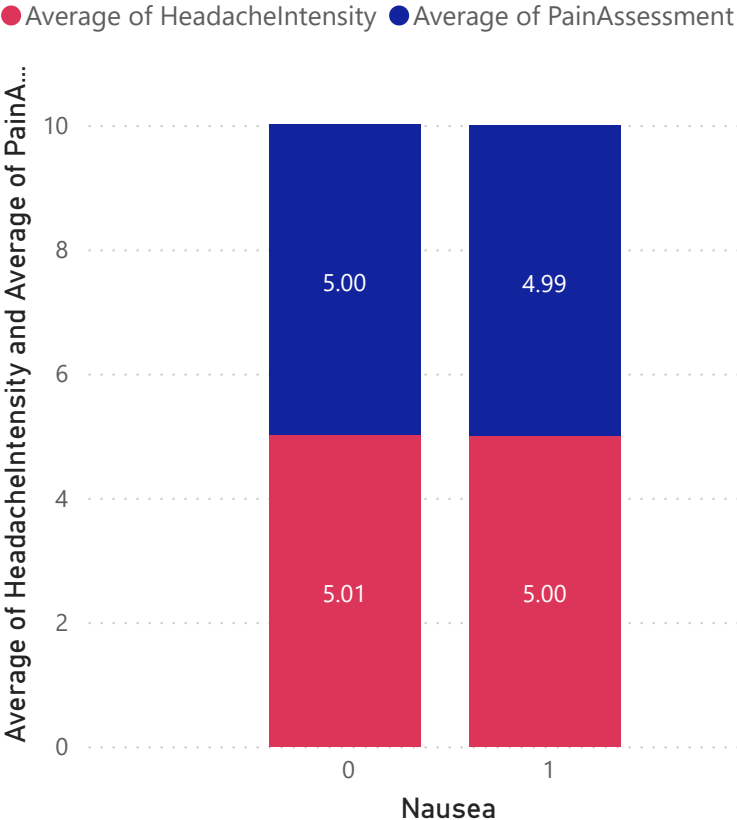
Avg Temprature by Illness



Avg Joint Pain and Cough Severity by Swelling



Avg Headache and Pain Assessment by Nausea





Skin Diagnose

Select Height

151.13

160.00

Select Weight

50.91

99.93

Select Marital Status

All



Select Age

18

71



48.54

Avg Age

154.34

Avg Height

78.63

Avg Weight

22.93

Avg BMI

253.64K

Total Patients

126.92K

Total Males

126.72K

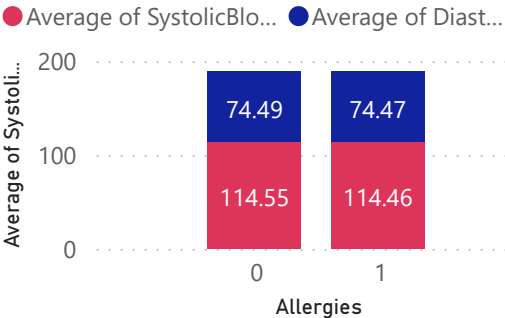
Total Females

2414

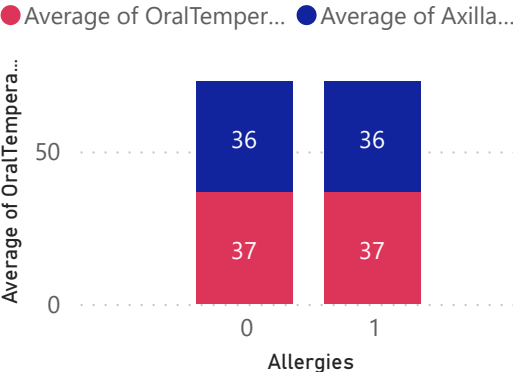
Total Married



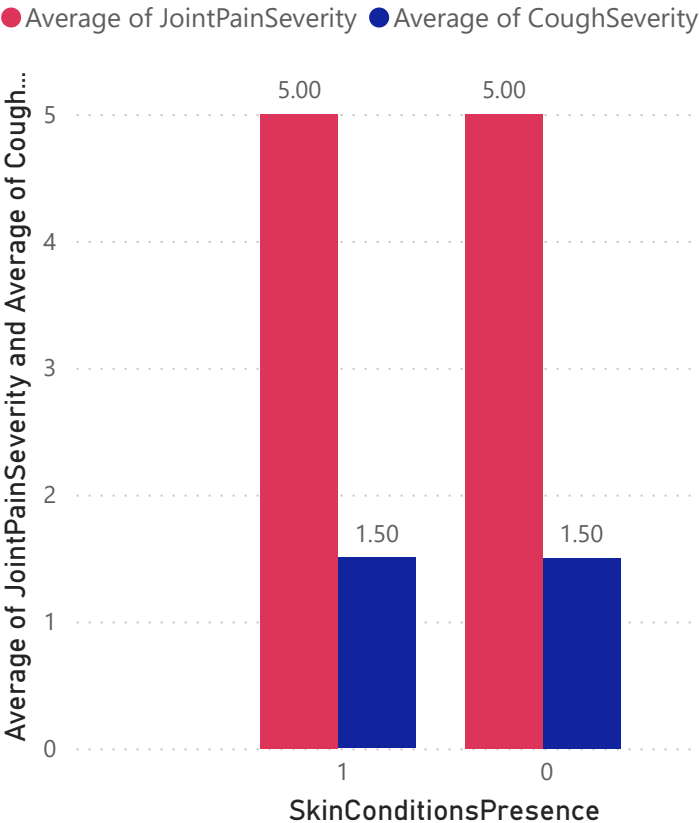
Avg Blood Pressure by Allergies



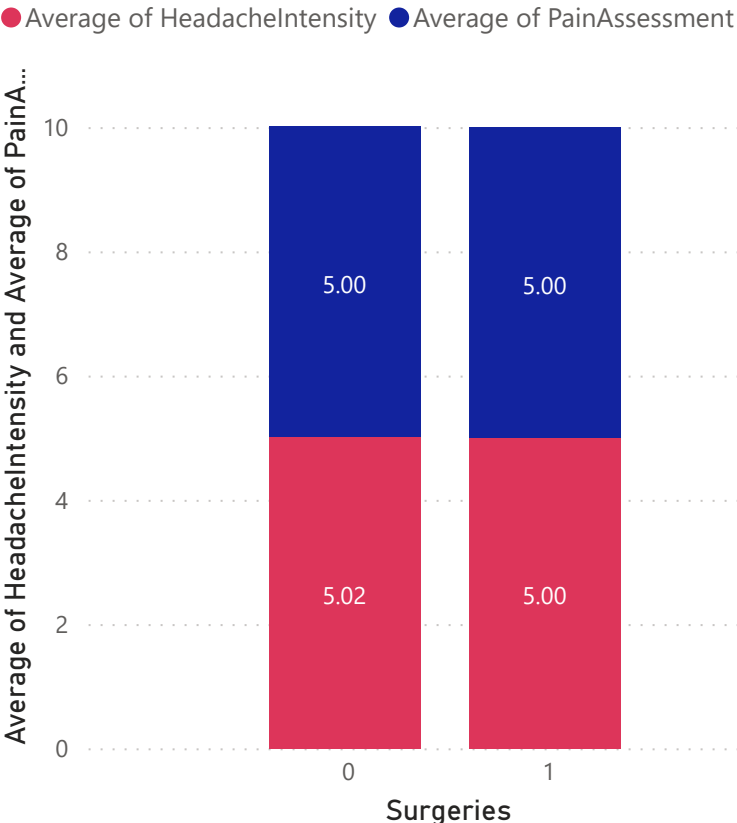
Avg Temprature by Allergies



Avg Joint Pain and Cough Severity by Skin Condition



Avg Headache and Pain Assessment by Surgries





Skin
Diagnose

Select
Height

151.13

160.00

Select
Weight

50.91

99.93

Select Marital
Status

All



Select
Age

18

71



48.54

Avg Age

154.34

Avg Height

78.63

Avg Weight

22.93

Avg BMI

253.64K

Total Patients

126.92K

Total Males

126.72K

Total Females

2414

Total Married



Avg Diagnostic Results by Disease Parameters

SkinConditionsPresence	Average of Weight	Average of Height	Average of Age	Average of BMI	Average of AxillaryTemperature	Average of JointPainSeverity	Average of CoughSeverity
[-] 1	74.95	169.97	44.46	24.00	36.25	5.00	1.50
[+] 0	74.91	169.93	44.47	24.00	36.25	5.00	1.50
[-] 1	74.98	170.00	44.46	24.00	36.25	5.00	1.51
[+] 0	74.92	170.02	44.33	24.01	36.25	5.03	1.51
[-] 1	75.04	169.98	44.59	23.98	36.25	4.97	1.51
[-] 1	75.16	170.01	44.60	23.98	36.25	4.98	1.52
[+] 2	75.37	169.86	44.65	23.92	36.25	5.01	1.52
[+] 1	74.99	170.09	44.55	24.02	36.25	5.00	1.51
[-] 3	75.26	170.01	44.61	23.97	36.25	4.95	1.51
[+] 0	75.32	169.77	44.43	24.02	36.25	5.03	1.49
[-] 1	75.21	170.24	44.78	23.93	36.26	4.87	1.53
1	75.00	170.28	44.42	23.98	36.25	4.88	1.54
0	75.41	170.20	45.12	23.87	36.27	4.87	1.52
[+] 0	75.00	170.09	44.61	24.04	36.26	4.94	1.53
[+] 0	74.91	169.95	44.57	23.98	36.25	4.96	1.49
[+] 0	74.98	169.95	44.51	24.00	36.25	5.00	1.50
Total	74.96	169.96	44.49	24.00	36.25	5.00	1.50



Psychological Diagnose

Select Height

151.13

160.00

Select Weight

50.91

99.93

Select Marital Status

All

Select Age

18

71



48.54

Avg Age

154.34

Avg Height

78.63

Avg Weight

22.93

Avg BMI

253.64K

Total Patients

126.92K

Total Males

126.72K

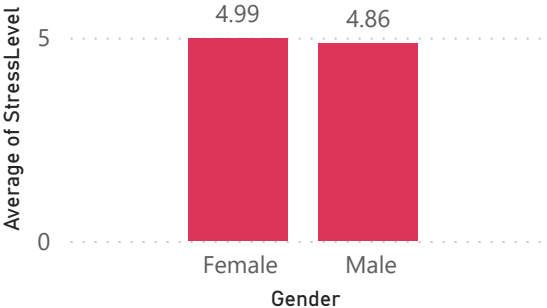
Total Females

2414

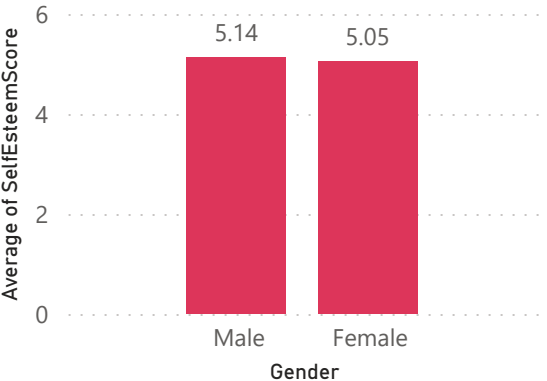
Total Married



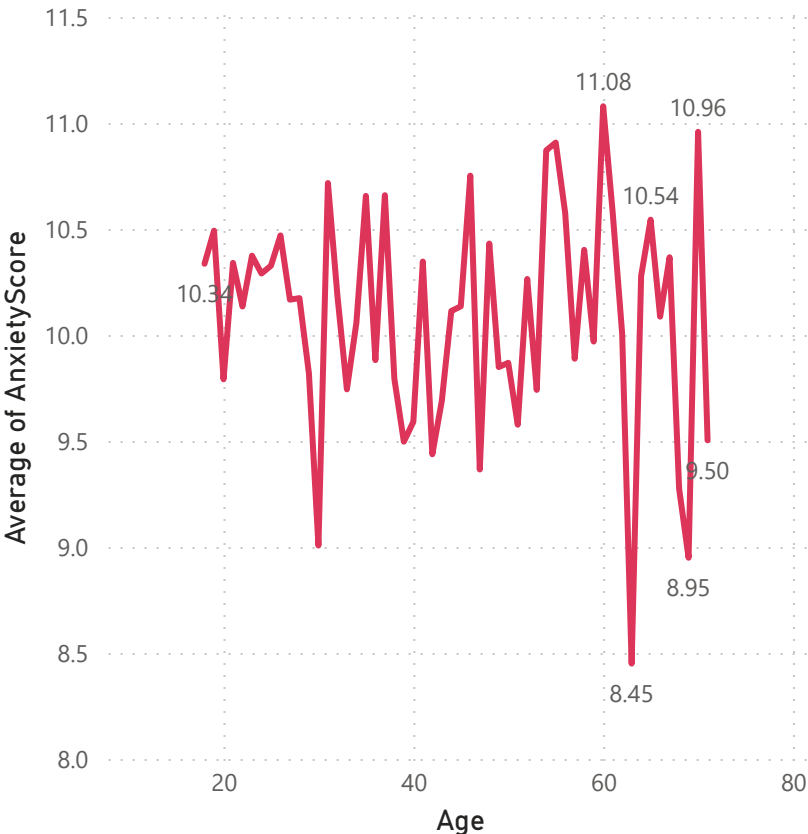
Avg Stress Level by Gender



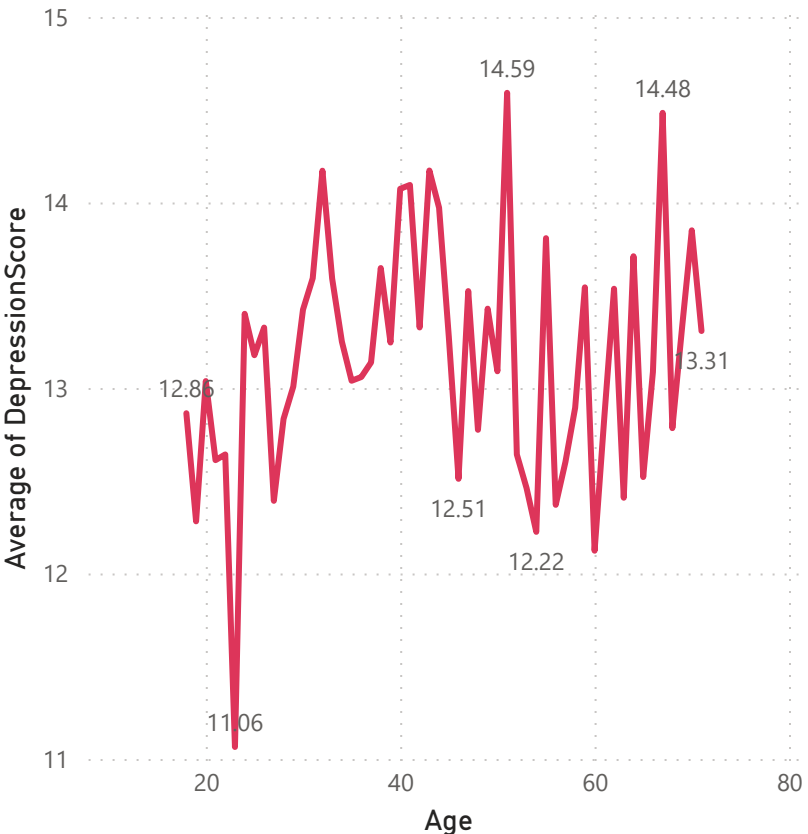
Avg Self Esteem by Gender



Avg Anxiety Score by Age



Avg Depression Score by Age





Psychological Diagnose

Select Height

151.13

160.00

Select Weight

50.91

99.93

Select Marital Status

All

Select Age

18

71



48.54

Avg Age



154.34

Avg Height



78.63

Avg Weight



22.93

Avg BMI

253.64K

Total Patients

126.92K

Total Males

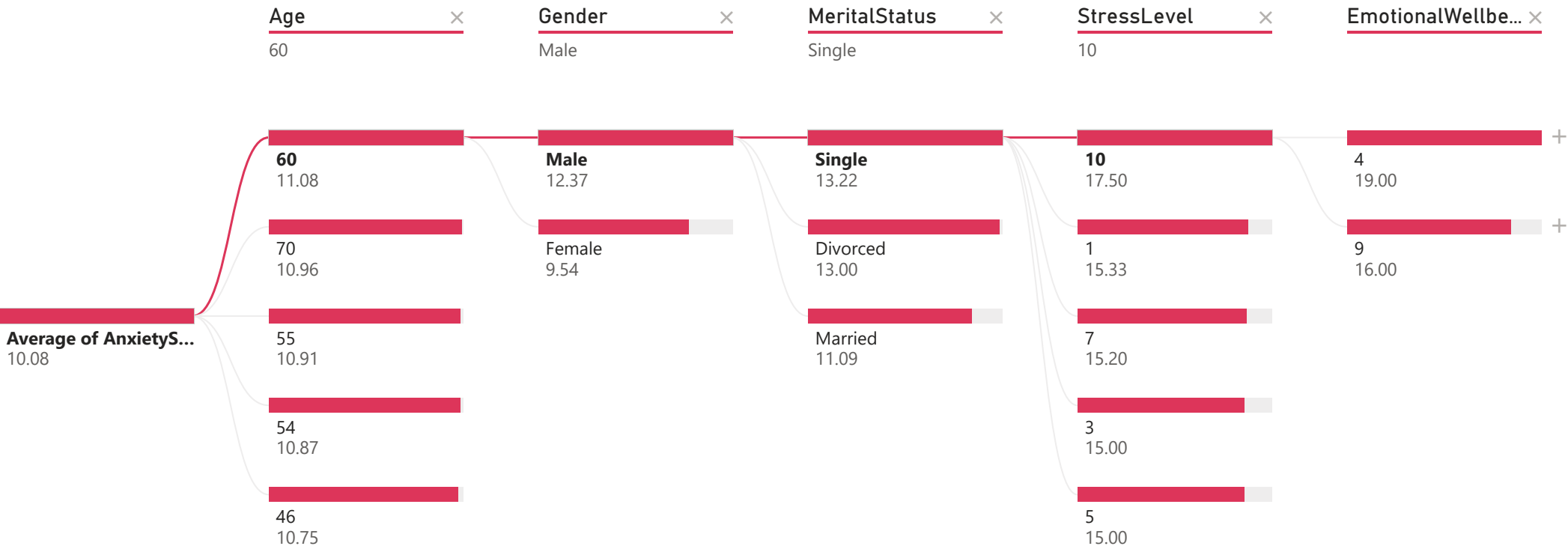
126.72K

Total Females

2414

Total Married

Avg Anxiety Score by Diagnostic Parameters





Psychological Diagnose

Select Height

151.13

189.11

Select Weight

50.91

99.93

Select Marital Status

All

Select Age

18

71



44.50

Avg Age



172.13

Avg Height



75.16

Avg Weight



22.99

Avg BMI

253.68K

Total Patients

126.94K

Total Males

126.74K

Total Females

2427

Total Married

Key Factors of Avg Anxiety Score by Diagnostic Parameters

Key influencers Top segments



What influences Average of AnxietyScore to ?

When...

....the average of Average of AnxietyScore increases by

Average of StressLevel goes down 0.11

0.07

Average of GoalSettingScore goes up 0.11

0.07

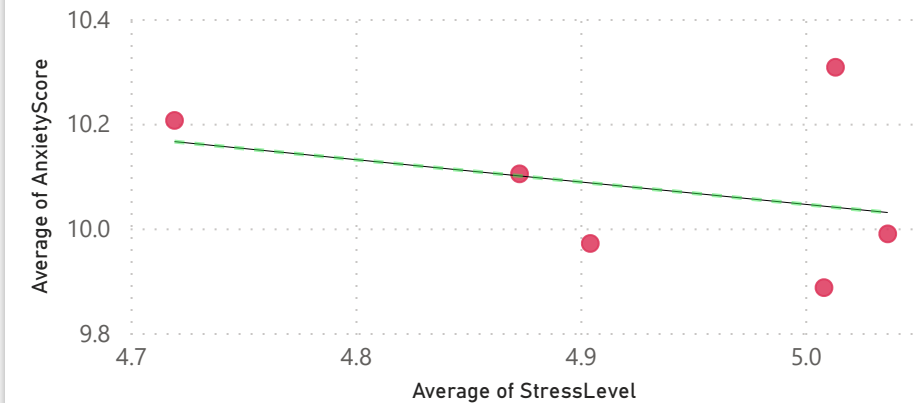
Average of EmotionalWellbeingScore goes down 0.05

0.06

Average of Age goes up 0.36

0.01

← On average when Average of StressLevel decreases, Average of AnxietyScore increases.





Psychological Q & A

Select
Height

151.13

189.11

Select
Weight

50.91

99.93

Select Marital
Status

All



Select
Age

18

71



44.50

Avg Age



172.13

Avg Height



75.16

Avg Weight



22.99

Avg BMI

253.68K

Total Patients

126.94K

Total Males

126.74K

Total Females

2427

Total Married



Preparing Q&A





Psychological Diagnose

Select Height

151.13

189.11

Select Weight

50.91

99.93

Select Marital Status

All



Select Age

18

71



Key Findings

• Patients Patterns:

1.

• Pain Patterns:

1.

• Skin Patterns:

1.

• Breathing Patterns:

1.



Psychological Diagnose

Select Height

151.13

189.11

Select Weight

50.91

99.93

Select Marital Status

All



Select Age

18

71



Help Guide

• Slicers Selection:

1.

• Page Navigation:

1.

• Get Graph Details:

1.

• Drill Through:

1.