

HR INSIGHTS & TRENDS

Human Resources

Research & Develop...

Sales

Count of Employee

1416

Attrition

229

Attrition Rate

16.2%

Avg Age

37

Avg Salary

6.5K

Avg Years

7.0

Attrition Analysis by Gender

Male

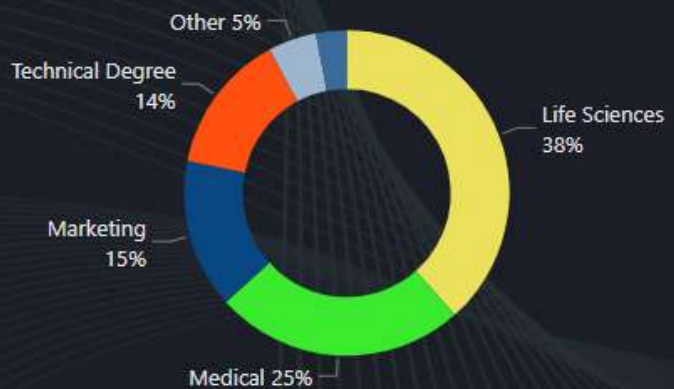
136

Female

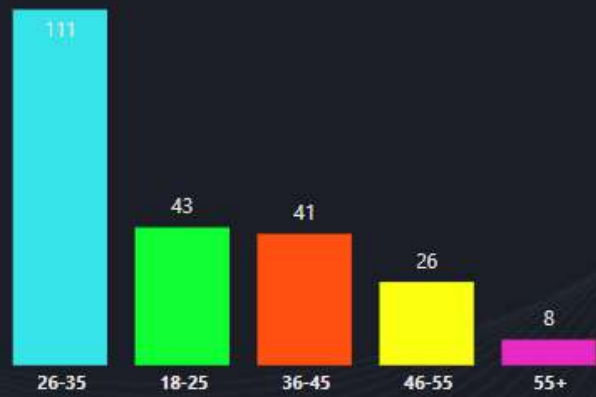
76

JobRole	1	2	3	4	Total
Sales Representative	7	10	9	7	33
Sales Executive	16	9	18	12	55
Research Scientist	11	10	14	9	44
Research Director	0	1	1	0	2
Manufacturing Director	2	2	3	2	9
Manager	1	2	1	1	5
Total	62	46	71	50	229

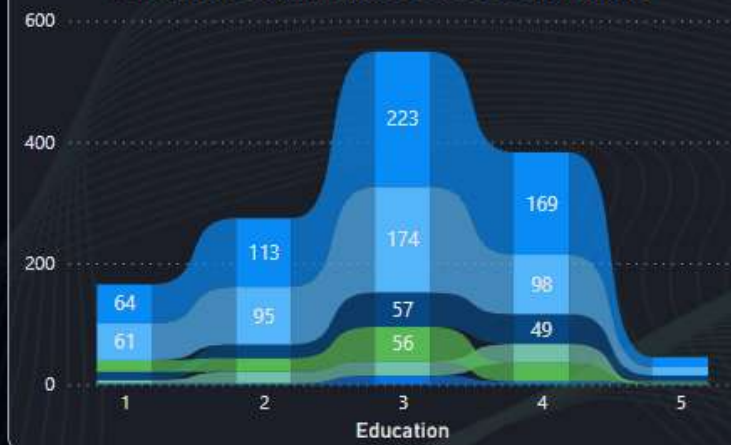
Attrition Trends Across Education Fields



Attrition Analysis by Age Group



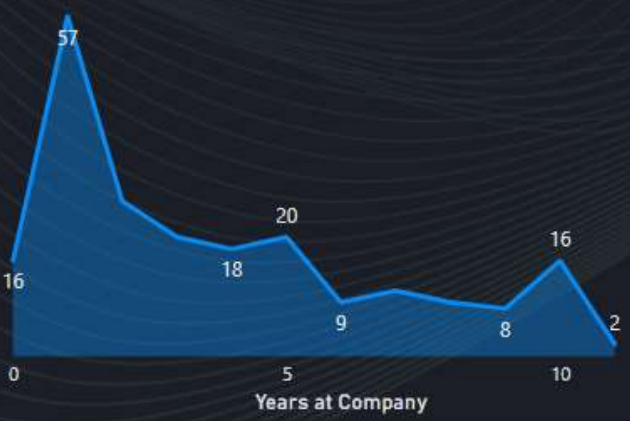
Education Demographics across Department



Attrition Analysis by Salary Slab



Employee Attrition Trends Over Years of Service



Attrition by Job Role

