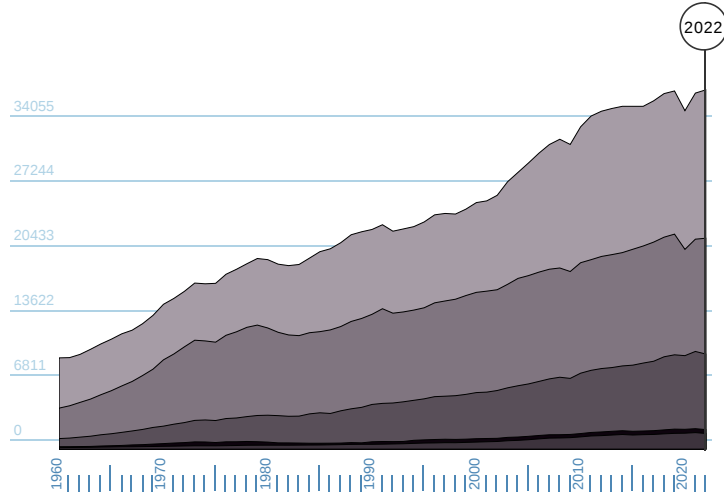


WORLD Territorial emissions

Territorial
Mean annual growth rate

1990 - 2022 2021 - 2022

1.8% 0.9%



Emissions	MtCO ₂ (2022)
Coal	15219
Oil	11878
Gas	7749
Gas Flaring	398
Cement	1606

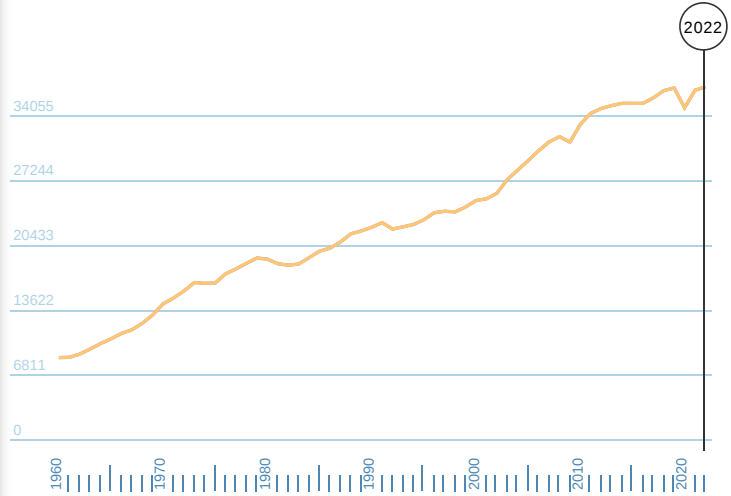
1

WORLD Consumption emissions

Territorial
Mean annual growth rate

1990 - 2022 2021 - 2022

1.8% 0.9%



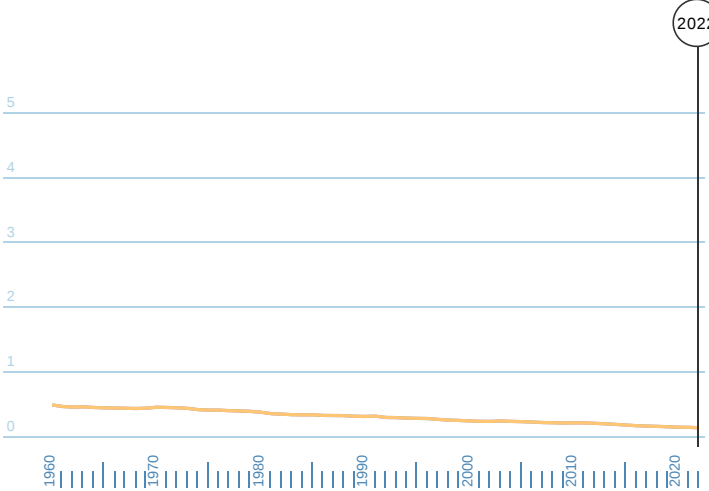
Emissions	MtCO ₂ (2022)
Consumption	37150
Territorial	37150

2

WORLD
Emissions per GDP

Territorial per GDP
Mean annual growth rate

1990 - 2022	2021 - 2022
-1.4%	-2.5%



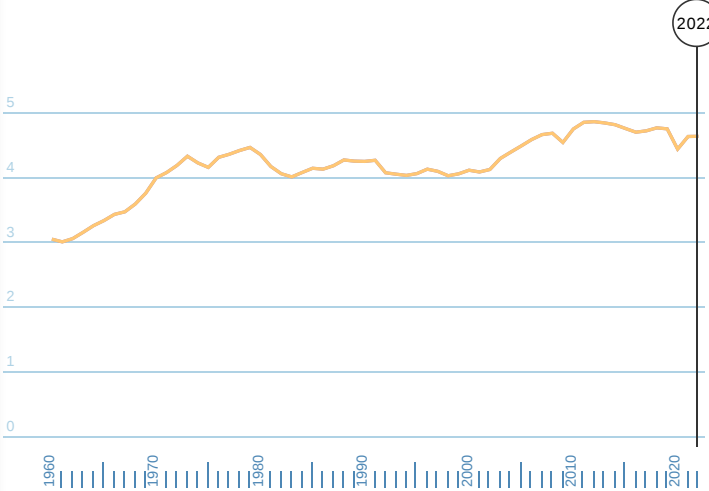
Emissions	kgCO ₂ /GDP(2022)
Territorial Per GDP	0.3
Consumption Per GDP	0.3

3

WORLD
Emissions per capita

Territorial per capita
Mean annual growth rate

1990 - 2022	2021 - 2022
0.6%	0.1%



Emissions	tCO ₂ /person (2022)
Territorial Per Capita	4.7
Consumption Per Capita	4.7

4

