

Nama : Muhammad Askah

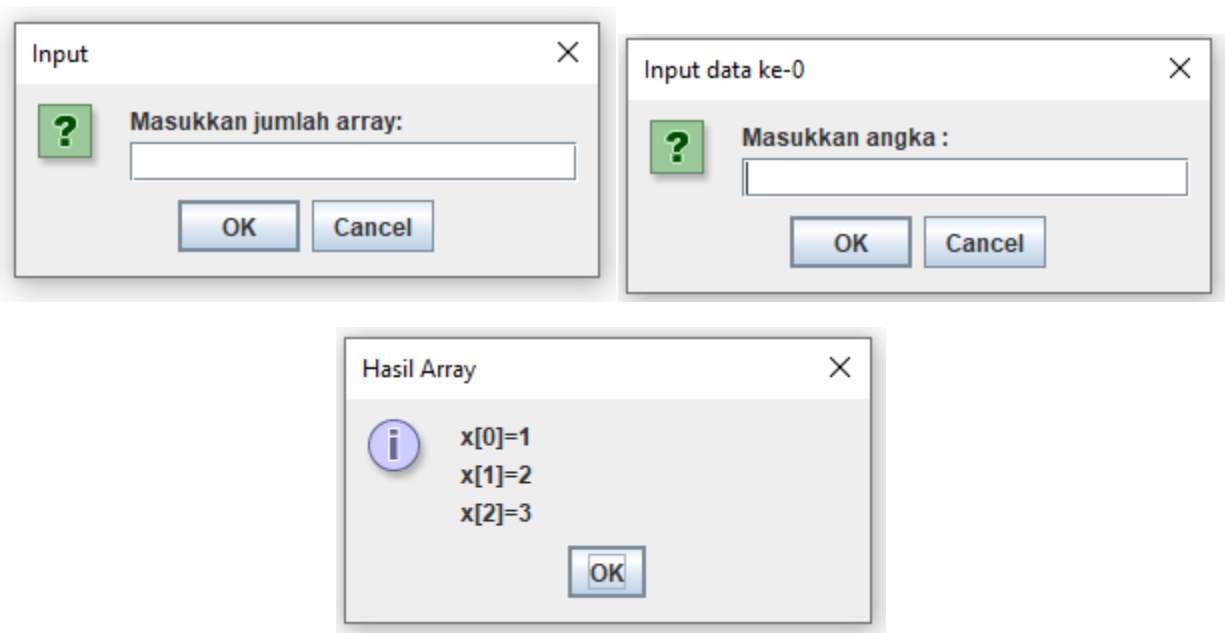
NPM : 212310027

Kelas : TI-21-KA

Output Latihan02

```
<terminated> Latihan02 (1) [Java Application] C:\Users\Hapiz\p2\p  
=Output by index=  
x[0]=5  
x[1]=6  
x[2]=7  
=Output by loop=  
x[0]5  
x[1]6  
x[2]7
```

Output Latihan03



Output Latihan04

The first dialog box, titled 'Input', contains a green question mark icon and the text 'Masukkan jumlah array:'. It has an empty text input field and 'OK' and 'Cancel' buttons at the bottom.

The second dialog box, titled 'Input data ke-0', contains a green question mark icon and the text 'Masukkan angka :'. It has an empty text input field and 'OK' and 'Cancel' buttons at the bottom.

The third dialog box, titled 'Hasil Array', contains a blue information icon and the following text:
x[0]=1
x[1]=2
x[2]=3
Nilai Terbesar adalah 3
Nilai Terkecil adalah 1
It has an 'OK' button at the bottom.

Output Latihan05

The first dialog box, titled 'Data array ke-0', contains a green question mark icon and the text 'Masukkan Nama Lengkap :'. It has an empty text input field and 'OK' and 'Cancel' buttons at the bottom.


The second dialog box, titled 'Data array ke-1', contains a green question mark icon and the text 'Masukkan Alamat :'. It has an empty text input field and 'OK' and 'Cancel' buttons at the bottom.

The third dialog box, titled 'Data array ke-2', contains a green question mark icon and the text 'Masukkan No Telp :'. It has an empty text input field and 'OK' and 'Cancel' buttons at the bottom.


The fourth dialog box, titled 'Data Diri', contains a blue information icon and the following text:
Nama Lengkap : Hapiz Ilham Maulana
Alamat : Jl. Roda
No Telp : 0896000000
It has an 'OK' button at the bottom.

Output Latihan06


Matrix A [0][0] X

 Masukkan angka :


Matrix A [0][1] X

 Masukkan angka :


Matrix A [1][1] X

 Masukkan angka :


Matrix B [0][0] X

 Masukkan angka :


Matrix B [0][1] X

 Masukkan angka :

Matrix B [1][1] X

 Masukkan angka :

Message X

 Matrix A :

1 2

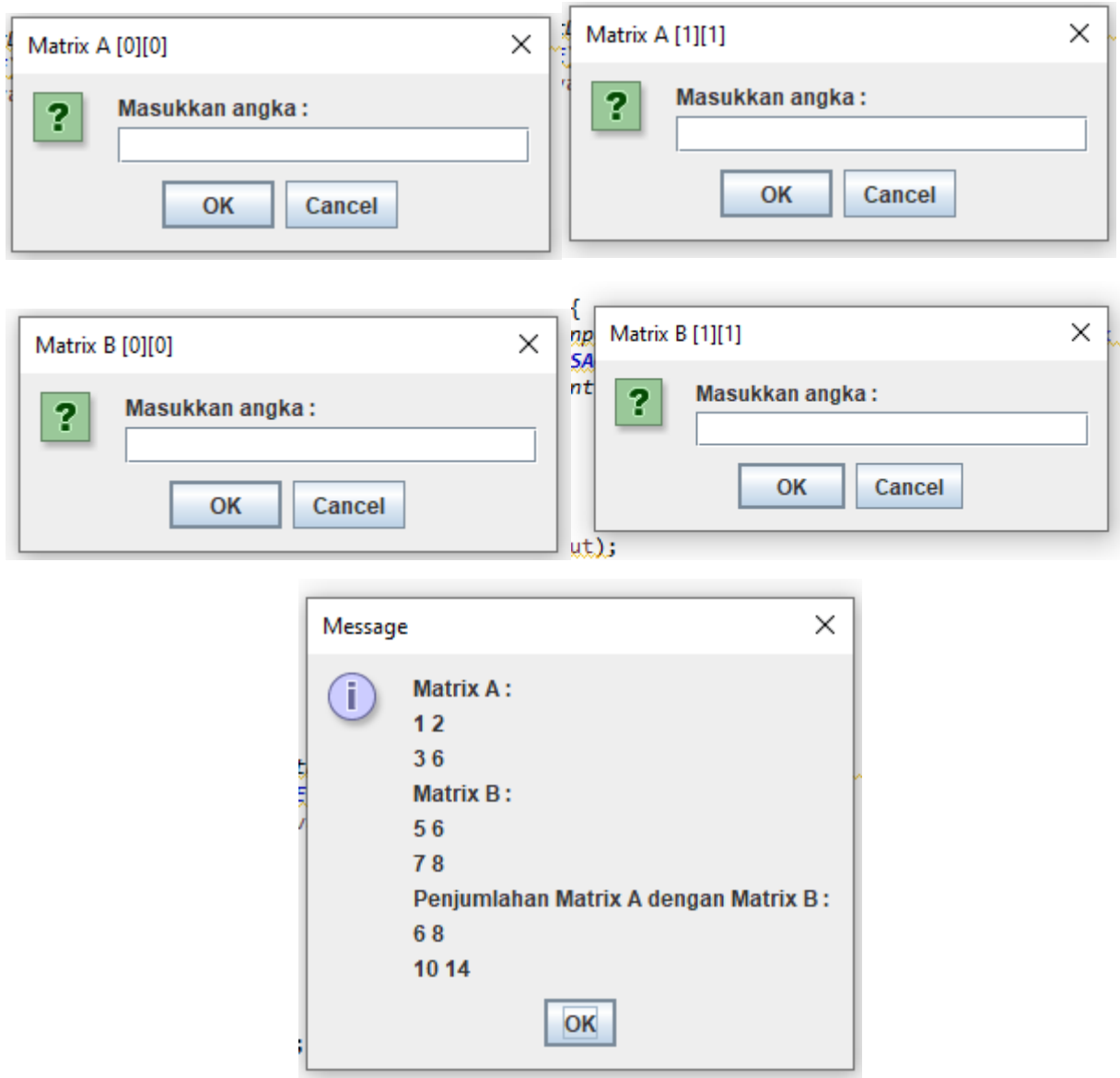
3 6

Matrix B :

8 9

5 3

Output Latihan07



Output Latihan08

Input

Masukkan Jumlah Data :

OK Cancel

Data array ke - 1

Masukan Nama Lengkap:

OK Cancel

Data

Data ke - 1
Nama Lengkap: Septian Cahyadi
Alamat: Dramaga cantik residence II, Bogor
No Telp: +62 899-9506-210

Data ke - 2
Nama Lengkap: Isnain Mulia
Alamat: Jl. Manunggal, Bogor
No Telp: +62 819-3208-0875

Data ke - 3
Nama Lengkap: Edi Nurachmad
Alamat: Taman Cimanggu Permai, Bogor
No Telp: +62 856-9380-0384

OK

Data array ke - 1

Masukan Alamat:

OK Cancel

Output Latihan09

Input

Masukkan jumlah array:

OK Cancel

Input data ke-0

Masukkan angka :

OK Cancel

Hasil Array

x[0]=1
x[1]=2
x[2]=3
Nilai Terbesar adalah 3
Nilai Terkecil adalah 1

OK

Output Latihan10

Data array ke-0

?

Masukkan Nama Lengkap :

OK Cancel

Data array ke-1

?

Masukkan Alamat :

OK Cancel

Data array ke-2

?

Masukkan No Telp :

OK Cancel

Data Diri

i

Nama Lengkap : Hapiz Ilham Maulana
Alamat : Jl. Roda
No Telp : 0896000000

OK