

**LAPORAN PRAKTIKUM  
PEMROGRAMAN WEB**



**Disusun Oleh:**

**Nama : Muhammad Fikri Gunawan**

**NIM : 2170231081**

**Dosen Pembimbing: Avip Kurniawan S.Kom, M.Kom**

**FAKULTAS TEKNIK**

**PRODI TEKNIK INFORMATIKA**

**UNIVERSITAS KRISNADWIPAYANA**

**2022**

## PERTEMUAN 1 (HTML)

### Latihan 15

```
<!DOCTYPE html>
<html lang="en">
  <head>
    <meta charset="UTF-8">
    <meta http-equiv="X-UA-Compatible" content="IE=edge">
    <meta name="viewport" content="width=device-width, initial-scale=1.0">
    <title>Document</title>
  </head>
  <body>
    password=<input type="password" name="nama" maxlength="9">
  </body>
</html>
```

- Output

password=

### Latihan 16

- Input

```
<!DOCTYPE html>
<html lang="en">
  <head>
    <meta charset="UTF-8">
    <meta http-equiv="X-UA-Compatible" content="IE=edge">
    <meta name="viewport" content="width=device-width, initial-
scale=1.0">
    <title>Document</title>
  </head>
```

```

<body>
  Jenis Kelamin :
  <br>
  <input type="radio" name="jenis_kelamin" value="L"> Laki-laki
  <br>
  <input type="radio" name="jenis_kelamin" value="P"> Perempuan
  <br>
</body>
</html>

```

- Output

Jenis Kelamin :

☐ Laki-laki

☐ Perempuan

## Latihan 17

- Input

```

<!DOCTYPE html>
<html lang="en">
<head>
  <meta charset="UTF-8">
  <meta http-equiv="X-UA-Compatible" content="IE=edge">
  <meta name="viewport" content="width=device-width, initial-scale=1.0">
  <title>Document</title>
</head>
<body>
  Sebutkan Hobi Anda, boleh lebih dari satu :
  <br>
  <input type="checkbox" name="hobi_1" value="Menonton"> Menonton

```

```
<br>
<input type="checkbox" name="hobi_2" value="Game"> Bermain Game
<br>
<input type="checkbox" name="hobi_3" value="Shopping"> Belanja
<br>
<input type="checkbox" name="hobi_4" value="Mancing"> Memancing
<br>
<input type="checkbox" name="hobi_5" value="Olahraga"> Olahraga
</body>
</html>
```

- Output

Sebutkan Hobi Anda, boleh lebih dari satu :

- ☐ Menonton
- ☐ Bermain Game
- ☐ Belanja
- ☐ Memancing
- ☐ Olahraga

## Latihan 18

- Input

```
<!DOCTYPE html>
<html lang="en">
<head>
  <meta charset="UTF-8">
  <meta http-equiv="X-UA-Compatible" content="IE=edge">
  <meta name="viewport" content="width=device-width, initial-scale=1.0">
  <title>Document</title>
</head>
<body>
  <form>
```

```

<input type="submit" value="Kirim" name="Submit">
<input type="reset" value="Ulangi" name="Reset">
<input type="button" value="Batal" name="Cancel">
<input type="image" name="Gambar" img
src="https://media.istockphoto.com/id/511469914/id/foto/es-kopi-di-atas-meja-
di-kedai-
kopi.jpg?s=612x612&w=0&k=20&c=ch_85AUd9xuTDl5MC7qOCocoirDcG4
XB78ZwBarXWyY=" width="194" height="90">
</form>
</body>
</html>

```

- Output



## Latihan 19

- Input

```

<!DOCTYPE html>
<html lang="en">
<head>
  <meta charset="UTF-8">
  <meta http-equiv="X-UA-Compatible" content="IE=edge">
  <meta name="viewport" content="width=device-width, initial-scale=1.0">
  <title>Document</title>
</head>
<body>
  Deskripsi Diri :
  <br>

```

`<textarea name="deskripsi" cols="45" rows="5" align="center"> Tuliskan deskripsi singkat tentang Anda.`

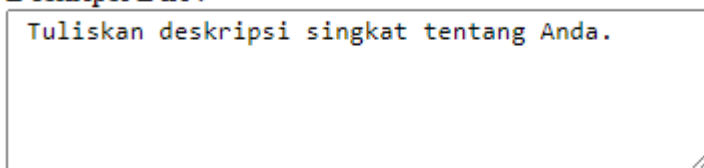
`</textarea>`

`</body>`

`</html>`

- Output

Deskripsi Diri :

A screenshot of a web browser showing a form. The form has a title "Deskripsi Diri :" and a text area with the placeholder text "Tuliskan deskripsi singkat tentang Anda." The text area is empty and has a small cursor icon at the bottom right.

## Latihan 20

- Input

`<!DOCTYPE html>`

`<html lang="en">`

`<head>`

`<meta charset="UTF-8">`

`<meta http-equiv="X-UA-Compatible" content="IE=edge">`

`<meta name="viewport" content="width=device-width, initial-scale=1.0">`

`<title>Document</title>`

`</head>`

`<body>`

``

`<br>`

Silahkan pilih orientasi minal :

`<br>`

```
<select name="Orientasi Minat">
  <option value="dg"> Design Grafis</option>
  <option value="pj"> Programmer Java</option>
  <option value="sa"> Sistem Analis</option>
  <option value="aj"> Ahli Jaringan</option>
  <option value="it"> Trainer IT</option>
  <option value="ds"> Dagelan Saja</option>

</select>
```

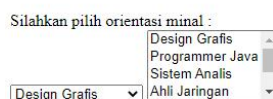
```
<select name="Orientasi Minat" multiple>
  <option value="dg"> Design Grafis</option>
  <option value="pj"> Programmer Java</option>
  <option value="sa"> Sistem Analis</option>
  <option value="aj"> Ahli Jaringan</option>
  <option value="it"> Trainer IT</option>
  <option value="ds"> Dagelan Saja</option>
```

```
</select>
```

```
</body>
```

```
</html>
```

- Output



## TUGAS PERTEMUAN 1 (FORM HTML)

- Input

```
<!DOCTYPE html>
```

```
<html>
```

```
<head>
```

```
<meta charset="utf-8">
```

```
<meta name="viewport" content="width=device-width, initial-scale=1">
```

```
<title>Tugas Pertemuan 1</title>
```

```
</head>
```

```
<body>
```

```
<h2>Form HTML</h2>
```

```
<form action="" method="">
```

```
<table>
```

```
<tr>
```

```
<td>Name</td>
```

```
<td>:</td>
```

```
<td><input type="text" name="name"></td>
```

```
</tr>
```

```
<tr>
```

```
<td>Gender</td>
```

```
<td>:</td>
```

```
<td><input type="radio" name="sex" value="Man">Man
```

```
<input type="radio" name="sex" value="Woman">Woman</td>
```

```
</tr>
```

```
<tr>
```



```
<td>Address</td>
```

```
<td>:</td>
```

```
<td><input type="text" name="Address"></td>
```

```
</tr>
```

```
<tr>
```

```
<td>Country</td>
```

```
<td>:</td>
```

```
<td><select name="country">
```

```
  <option value="indonesia">Indonesia</option>
```

```
  <option value="malaysia">Malaysia</option>
```

```
  <option value="filipina">Filipina</option>
```

```
  <option value="vietnam">Vietnam</option>
```

```
  <option value="Thailand">Thailand</option>
```

```
</select></td>
```

```
</tr>
```

```
<tr>
```

```
<td>Email</td>
```

```
<td>:</td>
```

```
<td><input type="email" name="email" required=""></td>
```

```
</tr>
```

```
<tr>
```

```
<td>Photo</td>
```

```
<td>:</td>
```

```
<td><input type="text" name="photo">
```

```
  <input type="file" name="Photo"></td>
```

```
</tr>
```

```
<tr>
```

```
<td>Comment</td>
```

```
<td>:</td>
```

```
<td><textarea name="Coment" cols="30" rows="7"></textarea></td>
```

```
</tr>
```

```
<td><input type="submit" name="submit"></td>
```

```
</table>
```

```
</body>
```

```
</html>
```

- Output

## Form HTML

Name :

Gender : ☐ Man ☐ Woman

Address :

Country :

Email :

Photo :   No file chosen

Comment :

## PERTEMUAN 2 (HTML CSS)

### TUGAS PEMBUATAN WEB PRIBADI

- Input

```
<!DOCTYPE html>
```

```
<html lang="en">
```

```
<head>
```

```
  <meta charset="UTF-8">
```

```
  <meta http-equiv="X-UA-Compatible" content="IE=edge">
```

```
  <meta name="viewport" content="width=device-width, initial-scale=1.0">
```

```
  <title>aktivitas</title>
```

```
  <!-- font awesome cdn link -->
```

```
  <link rel="stylesheet" href="https://cdnjs.cloudflare.com/ajax/libs/font-awesome/5.15.4/css/all.min.css">
```

```
  <!-- custom css file link -->
```

```
  <link rel="stylesheet" href="CSS/style3.css">
```

```
</head>
```

```
<body>
```

```
  <!-- navbar section starts -->
```

```
  <nav class="navbar">
```

[<i class="fas fa-home"></i>  
<span>Home</span> </a>](Muhammad Fikri Gunawan.html)

[<i class="fas fa-user"></i>  
<span>Pendidikan</span> </a>](pendidikan.html)

[<i class="fas fa-briefcase"></i> <span>Jadwal  
Kuliah</span> </a>](jadwalkuliah.html)

</nav>

<section class="blogs">

<h1 class="heading"> <span>Aktivitas</span> Saya </h1>

<div class="box-container">

<div class="box">

<div class="image">



</div>

<div class="content">

<div class="icons">

<a href="#"> <i class="fas fa-calendar"></i></a>

<a href="#"> <i class="fas fa-user"></i></a>

</div>

<h3>Kegiatan</h3>

<p>Kuliah, Organisasi</p>

<a href="#" class="btn"> read more <i class="fas fa-link"></i> </a>

</div>

</div>

<div class="box">

<div class="image">



</div>

<div class="content">

<div class="icons">

<a href="#"> <i class="fas fa-calendar"></i></a>

<a href="#"> <i class="fas fa-user"></i></a>

</div>

<h3>Kegiatan</h3>

<p>Hilingg</p>

<a href="#" class="btn"> read more <i class="fas fa-link"></i> </a>

</div>

</div>

<div class="box">

<div class="image">



</div>

<div class="content">

<div class="icons">

<a href="#"> <i class="fas fa-calendar"></i></a>

<a href="#"> <i class="fas fa-user"></i></a>

</div>

<h3>Kegiatan</h3>

<p>Bermain bersama teman</p>

<a href="#" class="btn"> read more <i class="fas fa-link"></i> </a>

</div>

</div>

</div>

</section>

<!-- blogs section ends -->

</body>

</html>

- Jadwal Kuliah.HTML

<!DOCTYPE html>

<html lang="en">

<head>

<meta charset="UTF-8">

<meta http-equiv="X-UA-Compatible" content="IE=edge">

<meta name="viewport" content="width=device-width, initial-scale=1.0">

<title>Jadwal Kuliah</title>

```
<!-- font awesome cdn link -->
```

```
<link rel="stylesheet" href="https://cdnjs.cloudflare.com/ajax/libs/font-awesome/5.15.4/css/all.min.css">
```

```
<!-- custom css file link -->
```

```
<link rel="stylesheet" href="CSS/style3.css">
```

```
</head>
```

```
<body>
```

```
<!-- navbar section starts -->
```

```
<nav class="navbar">
```

```
<a href="home.html"> <i class="fas fa-home"></i> <span>home</span>
</a>
```

```
<a href="pendidikan.html"> <i class="fas fa-user"></i>
<span>Pendidikan</span> </a>
```

```
<a href="jadwal kuliah.html"> <i class="fas fa-briefcase"></i>
<span>Jadwal Kuliah</span> </a>
```

```
<a href="aktivitas.html"> <i class="fas fa-blog"></i>
<span>Aktivitas</span> </a>
```

```
</nav>
```

```
<!-- navbar section ends -->
```

```
<!-- portfolio section starts -->
```

```
<section class="portfolio">
```

```
<h1 class="heading"> <span>Jadwal</span> Kuliah </h1>
```

```
<div class="box-container">
```

```
<div class="box">
```

```

```

```
<div class="content">
```

```
<h3>Selasa</h3>
```

```
<p>Teori Graf & Otomota (08.00-10.00) Ruang 312 & Model  
Bisnis Digital (15.00-16.30) Ruang 308 </p>
```

```
<a href="#">read more</a>
```

```
</div>
```

```
</div>
```

```
<div class="box">
```

```

```

```
<div class="content">
```

```
<h3>Rabu</h3>
```

```
<p>Komputasi Cerdas (08.00-10.00) Ruang 308 & Statistik  
Probabilitas (15.00-16.30) Ruang 308.</p>
```

```
<a href="#">read more</a>
```



</div>

</div>

<div class="box">



<div class="content">

<h3>Kamis</h3>

<p>Pemrograman Web (10.00-12.30) Ruangan 409 & Basis Data Lanjutan (15.00-17.30) Ruangan 309</p>

<a href="#">read more</a>

</div>

</div>

<div class="box">



<div class="content">

<h3>Jumat</h3>

<p>Bahasa Inggris 2 (13.00-14.40) Ruangan 203 & Grafika Komputer (15.00-17.00) Ruangan 312</p>

<a href="#">read more</a>

</div>

</div>

<div class="box">



<div class="content">

<h3>Sabtu</h3>

```
<p>Kosong</p>
<a href="#">read more</a>
</div>
</div>
```

```
<div class="box">
  
  <div class="content">
    <h3>Minggu</h3>
    <p>Libur</p>
    <a href="#">read more</a>
  </div>
</div>
```

```
</div>
```

```
<a href="#" class="btn"> load more <i class="fas fa-redo"></i> </a>
```

```
</section>
```

```
<!-- portfolio section ends -->
```

```
</body>
```

```
</html>
```

- Pendidikan.HTML

```
<!DOCTYPE html>
```

```
<html lang="en">
```

```
<head>
```

```
  <meta charset="UTF-8">
```

```
  <meta http-equiv="X-UA-Compatible" content="IE=edge">
```

```
  <meta name="viewport" content="width=device-width, initial-scale=1.0">
```

```
  <title>Pendidikan</title>
```

```
  <!-- font awesome cdn link -->
```

```
  <link rel="stylesheet" href="https://cdnjs.cloudflare.com/ajax/libs/font-  
awesome/5.15.4/css/all.min.css">
```

```
  <!-- custom css file link -->
```

```
  <link rel="stylesheet" href="CSS/style5.css">
```

```
</head>
```

```
<body>
```

```
  <!-- navbar section starts -->
```

```
  <nav class="navbar">
```

```
    <a href="Muhammad Fikri Gunawan.html"> <i class="fas fa-home"></i>  
<span>Home</span> </a>
```

```
<a href="pendidikan.html"> <i class="fas fa-user"></i>
<span>Pendidikan</span> </a>
```

```
<a href="jadwalkuliah.html"> <i class="fas fa-briefcase"></i> <span>Jadwal
Kuliah</span> </a>
```

```
<a href="aktivitas.html"> <i class="fas fa-blog"></i>
<span>Aktivitas</span> </a>
```

```
<a href="Muhammad Fikri Gunawan.html"> <i class="fas fa-address-
book"></i> <span>Kontak</span> </a>
```

```
</nav>
```

```
<!-- navbar section ends -->
```

```
<!-- about section starts -->
```

```
<section class="about">
```

```
<h1 class="heading"> Tentang <span> Saya</span> </h1>
```

```
<div class="row">
```

```
<div class="info-container">
```

```
<h1>Info Pribadi</h1>
```

```
<div class="box-container">
```

```
<div class="box">
```

```
<h3> <span>nama : </span> Muhammad Fikri Gunawan </h3>
```

```
<h3> <span>umur : </span> 20 </h3>
```

```
<h3> <span>email : </span> venoxetm4@gmail.com </h3>
```

```
<h3> <span>alamat : </span> Jakarta Timur, Cipinang Muara  
Jatinegara- 13420 </h3>
```

```
</div>
```

```
<div class="box">
```

```
<h3> <span>freelance : </span> Tersedia </h3>
```

```
<h3> <span>skill : </span> css-html-javascript,edit video </h3>
```

```
<h3> <span>berpengalaman : </span> 2 tahun </h3>
```

```
<h3> <span>bahasa : </span> indonesia </h3>
```

```
</div>
```

```
</div>
```

```
<a href="#" class="btn"> download <i class="fas fa-download"></i>  
</a>
```

```
</div>
```

```
<div class="count-container">
```

```
<div class="box">
  <h3>SD</h3>
  <p>band Musik sekolah</p>
</div>
```

```
<div class="box">
  <h3>SMP</h3>
  <p>Lomba Futsal</p>
</div>
```

```
<div class="box">
  <h3>SMAS</h3>
  <p>Organisasi Sekolah</p>
</div>
```

```
<div class="box">
  <h3>KULIAH</h3>
  <p>organisasi Kepanitaan</p>
</div>
```

```
</div>
```

```
</div>
```

</section>

<!-- about section ends -->

<!-- skills section starts -->

<section class="skills">

<h1 class="heading"> <span>Skill</span> Saya </h1>

<div class="box-container">

<div class="box">



<h3>javascript</h3>

</div>

<div class="box">



<h3>Css</h3>

</div>

<div class="box">



<h3>Html</h3>

</div>

```
<div class="box">
  
  <h3>excel</h3>
</div>
</div>
```

```
</section>
```

```
<!-- skills section ends -->
```

```
<!-- education section starts -->
```

```
<section class="education">
```

```
<h1 class="heading"> <span>pendidikan</span> saya </h1>
```

```
<div class="box-container">
```

```
<div class="box">
  <i class="fas fa-graduation-cap"></i>
  <span>2009 - 2015</span>
  <h3>SDN</h3>
  <p>SDN 16 Cipinang Muara JAKARTA </p>
```



</div>

<div class="box">

<i class="fas fa-graduation-cap"></i>

<span>2018 - 2021</span>

<h3>SMAS</h3>

<p>SMAS Budaya JAKARTA</p>

</div>

<div class="box">

<i class="fas fa-graduation-cap"></i>

<span>2015 - 2018</span>

<h3>SMPN</h3>

<p>SMPN 62 JAKARTA TIMUR</p>

</div>

<div class="box">

<i class="fas fa-graduation-cap"></i>

<span>2021 - 2025</span>

<h3>UNIVERSITAS</h3>

<p>UNIVERSITAS KRSINADWIPAYANA</p>

</div>

</div>

</section>

<!-- education section ends -->

</body>

- Muhammad Fikri Gunawan.HTML

<!DOCTYPE html>

<html>

<head>

<meta charset="utf-8">

<title>Personal Website</title>

<link rel="stylesheet" type="text/css" href="CSS/styleKu.css"/>

<script src="https://kit.fontawesome.com/c8e4d183c2.js"  
crossorigin="anonymous"></script>

</head>

<body>

<section>

<!-- navigation --->

<nav>

<!-- logo --->

<a href="#" class="logo">Portfolio Tutorial</a>

<!-- menu --->

<ul>

```
<li><a href="Muhammad Fikri Gunawan.html"
class="active">Home</a></li>

<li><a href="aktivitas.html">Aktifitas</a></li>

<li><a href="jadwalkuliah.html">jadwal kuliah</a></li>

<li><a href="pendidikan.html">pendidikan</a></li>

</ul>

</nav>
```

```
<!-- text --->

<div class="text-container">

<p>Hello,</p>

<p>I&#8217;Fikri</p>

<p>Trainee IT</p>

<p>An Sagitarius Man who loves music, watching movies,Play Games
and play football

<br>of course Write Code.</p>

<button class="hire-btn">Hire me</button>

<button class="down-cv">Download CV</button>

</div>

<!-- model -->



</section>
```

```
<!-- services -->

<div class="services">

<!--text-->

<div class="services-text ">
```

<p>Services</p>

<p>Lorem Ipsum is simply dummy text of the printing and typesetting industry. Lorem Ipsum has been the industry's standard dummy text ever since the 1500s, when an unknown printer took a galley of type and scrambled it to make a type specimen book. It has survived not only five centuries, but also the leap into electronic typesetting, remaining essentially unchanged.</p>

</div>

<div class="box-container">

<!-- 1 --->

<div class="box-1">

<span>1</span>

<p class="heading">Technical Writing</p>

<p class="details">Lorem Ipsum is simply dummy text of the printing and typesetting industry. Lorem Ipsum has been the industry's standard dummy text ever since the 1500s.</p>

<button>Read More</button>

</div>

<!-- 2 --->

<div class="box-2">

<span>2</span>

<p class="heading">Web Design</p>

<p class="details">Lorem Ipsum is simply dummy text of the printing and typesetting industry. Lorem Ipsum has been the industry's standard dummy text ever since the 1500s.</p>

<button>Read More</button>

</div>

<!-- 3 --->

<div class="box-3">

<span>3</span>

<p class="heading">Web Development</p>

<p class="details">Lorem Ipsum is simply dummy text of the printing and typesetting industry. Lorem Ipsum has been the industry's standard dummy text ever since the 1500s.</p>

<button>Read More</button>

</div>

</div>

</div>

<!--testimonials-->

<div class="testimoni">

<!--text-->

<div class="testimoni-text ">

<p>What They Says..</p>

</div>

<div class="testimoni-col">

<div class="testimoni-1">



<div>

<p>Lorem Ipsum is simply dummy text of the printing and typesetting industry. Lorem Ipsum has been the industry's standard dummy text ever since the 1500s.</p>

<h3>Client Pertama</h3>

<i class="fas fa-star"></i>

<i class="fas fa-star"></i>

<i class="fas fa-star"></i>

<i class="fas fa-star"></i>

```
<i class="far fa-star"></i>
</div>
</div>
```

```
<div class="testimoni-2">
  
  <div>
    <p>Lorem Ipsum is simply dummy text of the printing and
typesetting industry. Lorem Ipsum has been the industry's standard dummy text
ever since the 1500s.</p>
```

```
    <h3>Client Kedua</h3>
    <i class="fas fa-star"></i>
    <i class="fas fa-star"></i>
    <i class="fas fa-star"></i>
    <i class="fas fa-star"></i>
    <i class="fas fa-star"></i>
  </div>
</div>
</div>
</div>
```

```
<!-- footer -->
<footer>
  <p>Interested In Using Our Services?</p>

  <!--paragraph-->
```

<p>I try to work on your project as quickly as possible. Guarantee for revision until you are satisfied with my work.</p>

<!--social-->

<div class="social-icons">

<a href="#"><i class="fab fa-whatsapp"></i></a>

<a href="#"><i class="fab fa-youtube"></i></a>

</div>

</footer>

<!--social-attach-bar-->

<div class="social">

<a href="whatsapp://send?text=Hello&phone=+628151769"><i class="fab fa-whatsapp" ></i></a>

<a href="https://www.youtube.com/channel/UCIdDym3lKHv0Isryu\_QwCwg/about"><i class="fab fa-youtube"></i></a>

</div>

</body>

</html>

## CSS

@import

url('https://fonts.googleapis.com/css2?family=Poppins:wght@100;300;400;500;600;700&display=swap');

\*{

```
font-family: 'Poppins', sans-serif;
margin:0; padding:0;
box-sizing: border-box;
text-decoration: none;
outline: none; border:none;
text-transform: capitalize;
}
```

```
$crimson : crimson;
$black:#0d0d0d;
$light-bg:#1a1a1a;
$white:#fff;
$light-color:#aaa;
$box-shadow:0 .5rem 1rem rgba(0,0,0,.7);
```

```
@mixin grid($val) {
  display: grid;
  grid-template-columns: repeat(auto-fit, minmax($val, 1fr));
  gap:1.5rem;
}
```

```
html{
  font-size: 62.5%;
  overflow-x: hidden;
```



```
&::-webkit-scrollbar{  
  width: 1rem;;  
}
```

```
&::-webkit-scrollbar-track{  
  background: $black;  
}
```

```
&::-webkit-scrollbar-thumb{  
  background: $crimson;  
  border-radius: 5rem;  
}  
}
```

```
body{  
  background: $black;  
  padding-bottom: 6.5rem;  
}
```

```
section{  
  padding:5rem 9%;  
}
```

```
.heading{  
  text-align: center;
```

```
font-size: 6vw;  
color:$white;  
margin-bottom: 3rem;  
text-transform: uppercase;
```

```
span{  
  text-transform: uppercase;  
  color:$crimson;  
}  
}
```

```
.btn{  
  display: inline-block;  
  margin-top: 1rem;  
  border-radius: 5rem;  
  background: $crimson;  
  padding:.7rem;  
  font-size: 1.7rem;  
  color:$white;  
  padding-left: 2rem;
```

```
i{  
  height: 4rem;  
  width: 4rem;  
  line-height: 4rem;  
  font-size: 1.7rem;
```

```
text-align: center;
background: $white;
color:$crimson;
border-radius: 50%;
margin-left: 1rem;
transition: .2s linear;
}
```

```
&:hover i{
margin-left: 2rem;
}
}
```

```
.navbar{
position: fixed;
bottom:0; left:0; right:0;
display: flex;
z-index: 1000;
align-items: flex-end;
```

```
a{
padding:2rem;
font-size: 2rem;
background: $light-bg;
flex:1;
color:$white;
```

```
text-align: center;  
transition: .2s linear;
```

```
i{  
  color:$crimson;  
  padding-right: .5rem;  
}
```

```
&:hover{  
  background: $crimson;  
  padding-bottom: 6rem;
```

```
i{  
  color:$white;  
}  
}  
}  
}
```

```
.home{  
  display: flex;  
  align-items: center;  
  flex-wrap: wrap;  
  gap:4rem;  
  min-height: calc(100vh - 6.5rem);
```

```
.image{  
  flex:1 1 42rem;  
  text-align: center;
```

```
  img{  
    height: 50rem;  
    width: 50rem;  
    border-radius: 30% 70% 70% 30% / 30% 30% 70% 70%;  
  }  
}
```

```
.content{  
  flex:1 1 42rem;
```

```
  h3{  
    color:$white;  
    font-size: 4rem;  
    padding-bottom: .5rem;  
  }
```

```
  span{  
    font-size: 3rem;  
    color:$crimson;  
    padding:.5rem 0;
```

```
display: block;  
}
```

```
p{  
  font-size: 1.5rem;  
  color:$light-color;  
  padding:1rem 0;  
  line-height: 2;  
}  
}  
}
```

```
.about{
```

```
.row{  
  display: flex;  
  align-items: center;  
  flex-wrap: wrap;  
  gap:2rem;
```

```
.info-container{  
  flex:1 1 42rem;
```

```
h1{  
  font-size: 3rem;
```

```
color:$white;  
text-transform: uppercase;  
padding-bottom: 1rem;  
}
```

```
.box-container{  
padding:1rem 0;  
display: flex;  
flex-wrap: wrap;  
gap:2rem;
```

```
.box{  
flex:1 1 20rem;
```

```
h3{  
font-size: 1.7rem;  
color:$white;  
padding:1rem 0;  
font-weight: normal;
```

```
span{  
color:$light-color;  
font-weight: lighter;  
}  
}
```

```
    }  
  }  
}
```

```
.count-container{  
  flex:1 1 42rem;  
  display: flex;  
  flex-wrap: wrap;  
  gap:2rem;
```

```
.box{  
  flex:1 1 20rem;  
  padding:3rem 4rem;  
  border-radius: .5rem;  
  background: $light-bg;  
  box-shadow: $box-shadow;
```

```
h3{  
  font-size: 5rem;  
  color:$crimson;  
}
```

```
p{  
  font-size: 2rem;  
  color:$light-color;
```



```
    }  
  }  
}  
}  
}
```

```
.skills{
```

```
.box-container{  
  @include grid(16rem);
```

```
.box{  
  padding:2rem;  
  text-align: center;  
  box-shadow: $box-shadow;  
  border-radius: .5rem;  
  background: $light-bg;
```

```
&:hover{  
  background: $white;
```

```
h3{  
  color:$black;  
}  
}
```

```
img{  
  height: 7rem;  
  margin-bottom: 1rem;  
}
```

```
h3{  
  color:$white;  
  font-size: 1.7rem;  
  font-weight: normal;  
  text-transform: uppercase;  
}  
}  
}  
}
```

```
.education{
```

```
.box-container{  
  display: flex;  
  flex-wrap: wrap;
```

```
.box{  
  flex:1 1 40rem;  
  margin-left: 2rem;
```

```
padding-top: 0;
padding-bottom: 0;
padding-left: 3.5rem;
padding-bottom: 3rem;
border-left: .1rem solid $light-color;
position: relative;
```

```
i{
  height: 4.5rem;
  width: 4.5rem;
  line-height: 4.5rem;
  font-size: 1.7rem;
  border-radius: 50%;
  background: $crimson;
  color:$white;
  text-align: center;
  position: absolute;
  top:-1rem; left:-2.5rem;
}
```

```
span{
  font-size: 1.7rem;
  color:$white;
  border-radius: 5rem;
  padding:.5rem 1.5rem;
  background: $light-bg;
```

```
}
```

```
h3{  
  font-size: 2rem;  
  padding: 1rem 0;  
  color:$white;  
  padding-top: 3rem;  
  font-weight: normal;  
}
```

```
p{  
  font-size: 1.5rem;  
  color:$light-color;  
  line-height: 2;  
}  
}  
}  
}
```

```
.portfolio{  
  text-align: center;
```

```
.box-container{  
  @include grid(31rem);  
  margin-bottom: 2rem;
```

```
.box{  
  height: 30rem;  
  overflow:hidden;  
  position: relative;
```

```
&:hover{  
  .content{  
    transform: translateY(0%);  
  }  
}
```

```
img{  
  height: 100%;  
  width:100%;  
  object-fit: cover;  
}
```

```
.content{  
  position: absolute;  
  top:0; left:0;  
  height: 100%;  
  width:100%;  
  background: $light-bg;  
  display: flex;
```

```
flex-flow: column;  
align-items: center;  
justify-content: center;  
padding: 2rem;  
transform: translateY(-100%);  
transition: .2s linear;
```

```
h3{  
  font-size: 2.5rem;  
  color: $white;  
  text-transform: uppercase;  
  font-weight: normal;  
}
```

```
p{  
  padding: 1rem 0;  
  font-size: 1.5rem;  
  line-height: 2;  
  color: $light-color;  
}
```

```
a{  
  font-size: 2rem;  
  color: $crimson;
```

```
    &:hover{
        color:$white;
    }
}
}
}
}
}
```

```
.blogs{
```

```
.box-container{
    @include grid(31rem);
```

```
.box{
    text-align: center;
    padding:2rem;
    border-radius: .5rem;
    background: $light-bg;
    box-shadow: $box-shadow;
```

```
&:hover .image img{
    transform: scale(1.2);
}
```

```
.image{  
  height: 25rem;  
  width:100%;  
  border-radius: .5rem;  
  overflow:hidden;
```

```
  img{  
    height: 100%;  
    width:100%;  
    object-fit: cover;  
    transition: .2s linear;  
  }  
}
```

```
.content{
```

```
  .icons{  
    position: relative;  
    top:-1rem;  
    border-radius: .5rem;  
    padding:1.5rem;  
    display: inline-block;  
    background: $black;
```

```
  a{
```



```
font-size: 1.4rem;  
margin:0 1rem;  
color:$white;
```

```
&:hover{  
    color:$crimson;  
}
```

```
i{  
    padding-right: .5rem;  
    color:$crimson;  
}  
}  
}
```

```
h3{  
    font-size: 2rem;  
    color:$white;  
    font-weight: normal;  
}
```

```
p{  
    font-size: 1.5rem;  
    color:$light-color;  
    padding:1rem 0;
```

```
        line-height: 2;
    }
}
}
}
}
```

```
.contact{
```

```
.row{
    display: flex;
    align-items: center;
    flex-wrap: wrap;
    gap:2rem;
```

```
.info-container{
    width:40rem;
```

```
h1{
    font-size: 3rem;
    text-transform: uppercase;
    color:$white;
    padding-bottom: 1rem;
}
```

```
p{
  font-size: 1.5rem;
  line-height: 2;
  color:$light-color;
  padding:1rem 0;
}
```

```
.box-container{
  padding:2rem 0;
```

```
.box{
  display: flex;
  gap:2rem;
  padding:1rem 0;
```

```
i{
  font-size: 3rem;
  color:$crimson;
}
```

```
h3{
  font-size: 2rem;
  color:$white;
}
}
```

```
}
```

```
.share{
```

```
  a{
```

```
    font-size: 2rem;
```

```
    height: 4.5rem;
```

```
    width: 4.5rem;
```

```
    line-height: 4.5rem;
```

```
    border-radius: 50%;
```

```
    background: $light-bg;
```

```
    color:$white;
```

```
    text-align: center;
```

```
    margin-right: .3rem;
```

```
    &:hover{
```

```
      background: $crimson;
```

```
    }
```

```
  }
```

```
}
```

```
}
```

```
form{
```

```
  flex:1 1 42rem;
```

```
.inputBox{  
  display: flex;  
  flex-wrap: wrap;  
  justify-content: space-between;
```

```
  input{  
    width:49%;  
  }  
}
```

```
.inputBox input,  
textarea{  
  border-radius: 5rem;  
  padding:1.2rem 1.8rem;  
  font-size: 1.6rem;  
  color:$white;  
  text-transform: none;  
  margin:.7rem 0;  
  background: $light-bg;  
}
```

```
textarea{  
  width:100%;  
  border-radius: 1rem;;  
  resize: none;  
  height: 25rem;
```

```
}
```

```
.btn{  
  padding:1rem 3rem;  
  cursor: pointer;
```

```
  &:hover{  
    background: $white;  
    color:$black;  
  }
```

```
}
```

```
}
```

```
}
```

```
}
```

```
// media queries
```

```
@media (max-width:1200px){
```

```
html{  
  font-size: 55%;  
}
```

```
section{  
  padding:3rem 2rem;  
}
```

```
}
```

```
@media (max-width:768px){
```

```
.heading{  
  font-size: 12vw;  
}
```

```
.navbar{
```

```
  a{
```

```
    i{  
      padding:0;
```

```
}
```

```
span{  
  display: none;  
}
```

```
&:hover{  
  padding-bottom: 2rem;  
}  
}  
}
```

```
.home{  
  text-align: center;  
  gap:2rem;
```

```
.image img{  
  height: 30rem;  
  width: 30rem;  
}
```

```
.content{
```

```
h3{
```



```
    font-size: 3rem;
}
```

```
    span{
        font-size: 2.5rem;
    }
}
```

```
.contact .row form .inputBox input{
    width:100%;
    margin-bottom: 1rem;
}
}
```

```
@media (max-width:450px){
```

```
    html{
        font-size: 50%;
    }
}
```

Hello,

# I'Fikri

Trainee IT

An Sagitarius Man who loves music, watching movies, Play Games and play football  
of course Write Code.

[Hire me](#)[Download CV](#)

## AKTIVITAS SAYA



### Kegiatan

Kuliah, Organisasi

[Read More](#)[Home](#)

### Kegiatan

Hilangg

[Read More](#)[Pendidikan](#)

### Kegiatan

Bermain Bersama Teman

[Read More](#)[Jadwal Kuliah](#)

# TENTANG SAYA

## INFO PRIBADI

Nama : **Muhammad Fikri Gunawan**

Umur : **20**

Email : **Venoxetm4@Gmail.Com**

Alamat : **Jakarta Timur,  
Cipinang Muara Jatinegara-  
13420**

Freelance : **Tersedia**

Skill : **Css-Html-Javascript,Edit  
Video**

Berpengalaman : **2 Tahun**

Bahasa : **Indonesia**

### SD

Band Musik  
Sekolah

### SMP

Lomba Futsal

### SMAS

Organisasi  
Sekolah

### KULIAH

Organisasi  
Kepanitaan

Download



Home

Pendidikan

Jadwal Kuliah

Aktivitas

Kontak

# JADWAL KULIAH

## SELASA

Teori Graf & Otomata (08.00-10.00)  
Ruangan 312 & Model Bisnis Digital (15.00-  
16.30) Ruangan 308

[Read More](#)

Senin

Rabu

Jumat

Minggu

Selasa

Kamis

Sabtu

Senin

Rabu

Jumat

Minggu

Selasa

Kamis

Sabtu

## RABU

Komputasi Cerdas (08.00-10.00) Ruang  
308 & Statistik Probabilitas (15.00-16.30)  
Ruang 308.

[Read More](#)

## KAMIS

Pemrograman Web (10.00-12.30) Ruang  
409 & Basis Data Lanjutan (15.00-17.30)  
Ruang 309

[Read More](#)

## JUMAT

Bahasa Inggris 2 (13.00-14.40) Ruang 203  
& Grafika Komputer (15.00-17.00) Ruang  
312

[Read More](#)

## SABTU

Kosong

[Read More](#)

## MINGGU

Libur

[Read More](#)

## PERTEMUAN 3 (JAVASCRIPT)

### Latihan 1

- Input

HTML>

<HEAD>

<TITLE>Alert Box</TITLE>

<BODY>

<SCRIPT> LANGUAGE = "JavaScript">

//<!--

window.alert("Ini merupakan pesan untuk anda");

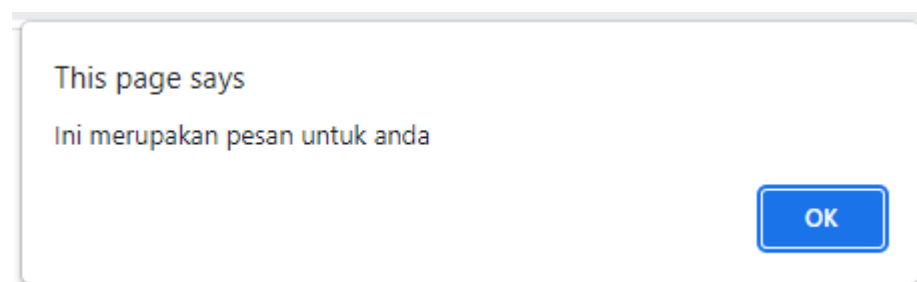
//-->

</SCRIPT>

</BODY>

</HTML>

- Output



### Latihan 2

- Input

<HTML>

<HEAD>

```
<TITLE>Skrip JavaScript</TITLE>
```

```
</HEAD>
```

```
<BODY>
```

```
Percobaan memakai JavaScript:<BR>
```

```
<SCRIPT LANGUAGE = "JavaScript">
```

```
//<!--
```

```
document.write("Selamat Mencoba JavaScript<BR>");
```

```
document.write("Semoga sukses!");
```

```
//-->
```

```
</SCRIPT>
```

```
</BODY>
```

```
</HTML>
```

- Output

```
Percobaan memakai JavaScript:  
Selamat Mencoba JavaScript  
Semoga sukses!
```

### Latihan 3

- Input

<HTML>

<HEAD>

<TITLE>Pemasukan data</TITLE>

</HEAD>

<BODY>

<SCRIPT LANGUAGE = "JavaScript">

//<!--

var nama = prompt("Siapa nama Anda?","Masukkan nama anda");

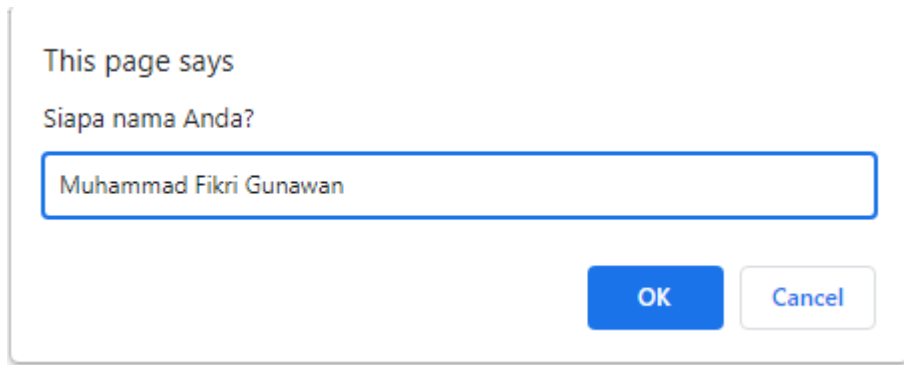
//->

</SCRIPT>

</BODY>

</HTML>

- Output



This page says

Siapa nama Anda?

Muhammad Fikri Gunawan

OK Cancel

#### Latihan 4

- Input

<HTML>

<HEAD>

<TITLE>Contoh Program Javascript</TITLE>

</HEAD>

<SCRIPT language="JavaScript">

```
function pesan(){
```

```
    alert ("memanggil javascript lewat body onload")
```

```
}
```

</SCRIPT>

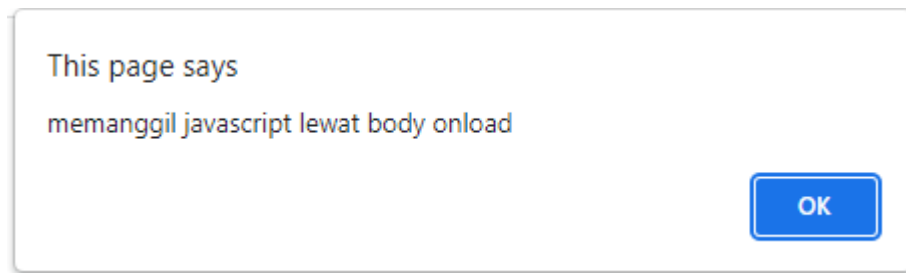
<BODY onload=pesan()>

</BODY>

</HTML>



- Output



## Latihan 5

- Input

<HTML>

<HEAD>

<TITLE>Contoh Program Javascript</TITLE>

</HEAD>

<SCRIPT language="Javascript">

function test (val1,val2)

{

document.write("<br>"+"Perkalian : val1\*val2 "+"<br>")

document.write(val1\*val2)

document.write("<br>"+"Pembagian : val1/val2 "+"<br>")

document.write(val1/val2)

```
document.write("<br>"+"Penjumlahan : val1+val2 "+ "<br>")
```

```
document.write(val1+val2)
```

```
document.write("<br>"+"Pengurangan : val1-val2 "+ "<br>")
```

```
document.write(val1-val2)
```

```
document.write("<br>"+"Modulus : val1%val2 "+ "<br>")
```

```
document.write(val1%val2)
```

```
}
```

```
</SCRIPT>
```

```
<BODY>
```

```
<input type="button" name="button1" value="arithmetic"
```

```
onclick=test(9,4)>
```

```
</BODY>
```

```
</HTML>
```

- Output

Perkalian : val1\*val2  
36  
Pembagian : val1/val2  
2.25  
Penjumlahan : val1+val2  
13  
Pengurangan : val1-val2  
5  
Modulus : val1%val2  
1

## Latihan 6

- Input

<HTML>

<HEAD>

<TiTLE>Contoh Program Javascript</TiTLE>

</HEAD>

<SCRIPT language="Javascript">

function test () {

val1=window.prompt("Nilai I :")

val2=window.prompt("Nilai II :")

document.write("<br>"+"val1==val2"+"<br>")

document.write(val1==val2)

document.write("<br>"+"val1!=val2"+"<br>")

document.write(val1!=val2)

document.write("<br>"+"val1&gtval2"+"<br>")

document.write(val1>val2)

document.write("<br>"+"val1&ltval2"+"<br>")

document.write(val1<val2) }

</SCRIPT>

<BODY>

<input type="button" name="button1" value="relational" onclick=test()>

</BODY>

</HTML>

- Output

```
val1==val2  
false  
val1!=val2  
true  
val1>val2  
false  
val1<val2  
true
```

## Latihan 7

- Input

<HTML>

<HEAD>

<TITLE>Contoh Program Javascript</TITLE>

</HEAD>

<SCRIPT LANGUAGE = "Javascript">

//<!--

```
var nilai = prompt("Nilai (0-100): ", 0);
```

```
var hasil = "";
```

```
if (nilai >= 60)
```

```
    hasil = "Lulus";
```

```
else
```

```
    hasil = "Tidak Lulus";
```

```
document.write("Hasil: " + hasil);
```

//-->

</SCRIPT>

</BODY>

</HTML>

- Output

Hasil: Lulus

## Latihan 8

- Input

```
<HTML>
```

```
<HEAD>
```

```
<TITLE>Contoh Program Javascript</TITLE>
```

```
</HEAD>
```

```
<SCRIPT language="Javascript">
```

```
function test ()
```

```
{
```

```
val1=window.prompt("Input Nilai (1-5):")
```

```
switch (val1)
```

```
{
```

```
case "1" :
```

```
document.write("bilangan satu")
```

```
break
```

```
case "2" :
```

```
document.write("bilangan dua")
```

```
break
```

```
case "3" :
```

```
document.write("bilangan tiga")
```

```
break
```

```
case "4" :
```

```
document.write("bilangan empat")
```

```
break
```

```
case "5" :
```

```
document.write("bilangan lima")
```

```
break
```

```
default :
```

```
document.write("bilangan lainnya")
```

```
}
```

```
}
```

```
</SCRIPT>
```

```
<BODY>
```

```
<input type="button" name="button1" value="switch"
```

```
onclick=test()>
```

```
</BODY>
```

```
</HTML>
```

- Output

**bilangan lima**

## Latihan 9

- Input

<HTML>

<HEAD>

<TITLE>Contoh Program Javascript</TITLE>

</HEAD>

<BODY>

<SCRIPT language="Javascript">

//<!--

for (x=0;x<=10;x++)

document.write(x+"<br>")

// -> </SCRIPT>

</BODY>

</HTML>

- Output

0  
1  
2  
3  
4  
5  
6  
7  
8  
9  
10

## Latihan 10

- Input

<HTML>

<HEAD>

<TITTLE>Contoh Program Javascript</TITTLE>

</HEAD>

<BODY>

<SCRIPT language="Javascript">

//<!--

var x=0

do{

document.write(x+"<br>")

x++;

}

while (x<=10)



```
// -> </SCRIPT> </BODY>
```

```
</HTML>
```

- Output

Contoh Program Javascript 0

```
1  
2  
3  
4  
5  
6  
7  
8  
9  
10
```

Latihan 11

- Input

```
<HTML>
```

```
<head> </head>
```

```
<SCRIPT language="Javascript">
```

```
function test () {
```

```
var val1=document.kirim. T1. value
```

```
if (val1%2==0)
```

```
document.kirim.T2. value="bilangan genap"
```

```
else
```

```
document.kirim.T2. value="bilangan ganjil"
```

```
}
```

```
</SCRIPT>
```

```
<body>
```

```
<form method="POST" name=" kirim">
```

```
<p>BIL <input type="text" name="T1" size="20"> Merupakan BIL <input  
type="text" name="T2" size="20"></p>
```

```
</form>
```

```
</body>
```

```
</HTML>
```

- Output

BIL  Merupakan BIL

## Latihan 12

- Input

```
<!DOCTYPE html>
```

```
<html>
```

```
<head>
```

```
<title>Objek Document</title>
```

```
</head>
```

```
<body>
```

```
<script language="JavaScript">
```

```
function ubahwarnaLB(warna)
```

```
{
document.bgColor = warna;
}
function ubahwarnaLD(warna)
{
document.fgColor = warna;
}
```

```
</script>
```

```
<h1>TES</h1>
```

```
<form>
```

```
  <input type="button" value="Latar Belakang Hijau"
onclick="ubahwarnaLB('GREEN')">
```

```
  <input type="button" value="Latar Belakang Putih"
onclick="ubahwarnaLB('WHITE')">
```

```
  <input type="button" value="Teks Kuning"
onclick="ubahwarnaLD('YELLOW')">
```

```
  <input type="button" value="teks Biru" onclick="ubahwarnaLD('BLUE')">
</form>
```

```
</body>
```

```
</html>
```

- Output

**TES**

Latar Belakang Hijau

Latar Belakang Putih

Teks Kuning

teks Biru

## TUGAS PERTEMUAN 3

### Tugas 1.

- Input

```
<html>

<head>

  <title>Tugas no.1</title>

</head>

<script language="Javascript">

  var nilai = prompt("Nilai(0-100): ", 0);

  var hasil = "";

  if(nilai >= 0 && nilai <=40){

    hasil ="E";}

  else if(nilai >= 41 && nilai <= 55){

    hasil ="D";}

  else if(nilai >=56 && nilai <= 60){

    hasil ="C";}

  else if(nilai >=61 && nilai <= 65){

    hasil ="BC";}

  else if(nilai >=66 && nilai <= 70){

    hasil ="B";}

  else if(nilai >= 71 && nilai <= 80){

    hasil ="AB";}

  else {

    hasil ="A";}

  document.write('Grade Anda:' + hasil );

</script>
```

</html>

- Output

Grade Anda: A

Tugas 2.

- Input

<!DOCTYPE html>

<html lang="en">

<head>

<meta charset="UTF-8">

<meta http-equiv="X-UA-Compatible" content="IE=edge">

<meta name="viewport" content="width=device-width, initial-scale=1.0">

<title>Kalkulator</title>

</head>

<body>

bilangan 1: <input type="text" name="bil1" id="bil1"><br> bilangan 2:  
<input type="text" name="bil2" id="bil2"><br> Operator:

<input type="submit" value="+" id="tambah">

<input type="submit" value="-" id="kurang">

<input type="submit" value="\*" id="kali">

<input type="submit" value="/" id="bagi"><br> Hasil: <input type="text"  
name="hasil" id="hasil">

<script>

```
const bil1 = document.getElementById('bil1')
const bil2 = document.getElementById('bil2')
```

```
const tambah = document.getElementById('tambah')
const kurang = document.getElementById('kurang')
const kali = document.getElementById('kali')
const bagi = document.getElementById('bagi')
```

```
const hasil = document.getElementById('hasil')
```

```
tambah.addEventListener('click', () => {
  let result = Number(bil1.value) + Number(bil2.value)
  hasil.setAttribute('value', result)
})
```

```
kurang.addEventListener('click', () => {
  let result = Number(bil1.value) - Number(bil2.value)
  hasil.setAttribute('value', result)
})
```

```
kali.addEventListener('click', () => {
  let result = Number(bil1.value) * Number(bil2.value)
  hasil.setAttribute('value', result)
})
```

```
    bagi.addEventListener('click', () => {  
        let result = Number(bil1.value) / Number(bil2.value)  
        hasil.setAttribute('value', result)  
    })  
</script>  
</body>  
  
</html>
```

- Output

bilangan 1:   
bilangan 2:   
Operator:      
Hasil:

## PERTEMUAN 4 (PHP)

### Latihan 1

- Input

```
<html>
<head>
<title> Variabel </title>
</head>
<body>
<?php
$nilai_1 = 10;
$nilai_2 = 3;
$nilai_3 = 2 * $nilai_1 + 8 * $nilai_2;
echo "nilai = ", $nilai_3;
echo "<br>";
$jumlah = $nilai_1 + $nilai_2;
echo "hasil dari $nilai_1 + $nilai_2 adalah : $jumlah"; echo
"<br><br>";
echo "\"Nama : Muhammad Fikri Gunawan\" <br>";
echo "NIM : 2170231009";
?>
</body>
</html>
```

- Output



```
nilai = 44  
hasil dari 10 + 3 adalah : 13
```

```
"Nama : Muhammad Fikri Gunawan"  
NIM : 2170231009
```

## Latihan 2

- Input

```
<html>  
<head>  
<title> Pemrograman PHP dengan Array</title>  
</head>  
<body>  
<?php
```

```
$nama[] = "Muhammad";  
$nama[] = "Fikri";  
$nama[] = "Gunawan";  
echo $nama[1] . $nama[2] . $nama[0];  
echo "<br>";  
?>  
</body>  
</html>
```

- Output

```
FikriGunawanMuhammad
```

## Latihan 3

- Input

```

<html>
<head>
<title> Konversi Tipe</title>
</head>
<body>
<?php
$a = 300.4;
echo $a;
echo "<br>";
echo "tipe Double : ", doubleval($a), "<br>";
echo "tipe integer : ", intval($a), "<br>";
echo "tipe string :", strval($a);
?>
</body>
</html>

```

- Output

```

300.4
tipe Double : 300.4
tipe integer : 300
tipe string :300.4

```

#### Latihan 4

- Input

```

<html>
<head>
<title>Tanggal</title>
</head>
<body>
<?php
echo date("m-F-Y, g:i:s a"); ?>

```

</body>

</html>

- Output

12-December-2022, 2:42:30 pm

## Latihan 5

- Input

```

<html>
<head><title>LUAS PERSEGI PANJANG</title></head>
<h1>William Timothy Rumahorbo</h1>
<h3> APLIKASI PENGHITUNG LUAS PERSEGI PANJANG </h3>
<body>
<form actiton="" method="post">
<table border=0>
<tr>
<td>Panjang Persegi Panjang
<td>:
<td><input type="text" name="panjang"><br>
</tr>
<tr>
<td>Lebar Persegi Panjang
<td>:
<td><input type="text" name="lebar"><br>
</tr>
<tr>
<td><input type="submit" name="input-data" value=Input>

</tr>
</table>
</form>
</body>
</html>
<h5> Hasil Perhitungan Luas Persegi Panjang </h5>
<?php
if (isset ($_POST["input-data"]))
{
$panjang=$_POST["panjang"];
$lebar=$_POST["lebar"];
$luas= $panjang*$lebar;
echo "Panjang Persegi Panjang Adalah : $panjang <br>";
echo "Lebar Persegi Panjang Adalah : $lebar <br>";
echo "Rumus : $panjang * $lebar <br>";
echo "Hasil : $luas";
}
?>
</body>
</html>

```

- Output

# Muhammad Fikri Gunawan

## APLIKASI PENGHITUNG LUAS PERSEGI PANJANG

Panjang Persegi Panjang :

Lebar Persegi Panjang :

### Hasil Perhitungan Luas Persegi Panjang

## 1 Post (Variabel)

- Input

1. `<html>`
2. `<head>`
3. `<title></title>`
4. `</head>`
5. `<body>`
6. `<form method="POST" action="postAct.php">`
7. `<table>`
8. `<tr>`
9. `<td width="130">Nama</td>`
10. `<td><input type="text" name="nama"></td>`
11. `</tr>`
12. `<tr>`
13. `<td width="130">Email</td>`
14. `<td><input type="text" name="email"></td>`
15. `</tr>`
16. `<tr>`
17. `<td>`
18. `<input type="submit" name="btnLogin" value="Login">`
19. `<input type="reset" name="reset" value="Reset">`
20. `</td>`
21. `</tr>`
22. `</table>`
23. `</body>`
24. `</html>`
- 25.

- Output

Nama

Email

## 2. Post act.php

- Input

```
<?php
```

```
echo "<center>Nama :".$_POST['nama']. "</center><br>";
```

```
echo "<center>Email :".$_POST['email']. "</center><br>";
```

```
?>
```

- Output

Warning: Undefined array key "nama" in C:\xampp\htdocs\postAct.php on line 2

Nama :

Warning: Undefined array key "email" in C:\xampp\htdocs\postAct.php on line 3

Email :

## 3. Inc.php

- Input

```
<?php
```

```
$angka=90;
```

```
?>
```

- Output

## 4. Proses.php

- Input

```
<?php
```

```
include "inc.php";
```

```
echo $angka;
```

```
echo "<br>";
```

```
if ($angka==100){
```

```
    echo "Memuaskan";
```

```
} elseif ($angka<100&&$angka>=85) {
```

```
    echo "Sangat Baik";
```

```

} elseif ($angka<85&&$angka>=70) {
    echo "Baik";
} elseif ($angka<70&&$angka>=55) {
    echo "Cukup";
} elseif ($angka<55&&$angka>=0) {
    echo "Kurang";
}
?>

```

- Output

90  
Sangat Baik

## 5. LinkCookies.php

- Input

```

<?php
setcookie("variable_cookies","ini adalah variable cookies",time()+60);
echo "<a href=cekcookies.php>Cek Cookies</a>"
?>

```

- Output

[Cek Cookies](#)

## 6. CekCookies.php

- Input

```

<?php
if (isset($variable_cookies)) {
    echo 'variable cookiesnya "$variable_cookies" nilainya adalah'
    .$variable_cookies;
} else {
    echo "Variable cookies belum diterapkan";
}

```

?>

- Output

Variable cookies belum diterapkan

## 7. Redirect.php

- Input

<html>

<head>

<meta http-equiv="refresh" content="2;  
url=https://localhost/modul8/test.html">

</head>

<body>

Tes Redirect

</body>

</html>

- Output

Tes Redirect

## 8. Input.php

- Input

<!DOCTYPE html>

<html>

<head>

<title></title>

</head>

<body>

<form method="POST" action="hasil kirim.php">

<table width="400" align="center" cellpadding="2"  
cellspacing="2">



```

<tr>
    <td width="130">Nama</td>
    <td><input type="text" name="nama"></td>
</tr>
<tr>
    <td colspan="2" align="center">
        <input type="submit" name="btnlogin" value="Kirim">
        <input type="reset" name="reset" value="Reset">
    </td>
</tr>
</table>
</form>
</body>
</html>

```

- Output



## 9. HasilKirim.php

- Input

```

<?php
if (empty($_POST['nama'])) {
    header("Location:kosong.php");
} else {
    echo "<center>Nama :".$_POST['nama']. "</center><br>";
}
?>

```

- Output



## This page isn't working right now

**localhost** redirected you too many times.

To fix this issue, try [clearing your cookies](#).

ERR\_TOO\_MANY\_REDIRECTS

Refresh

### 10. Kosong.php

- Input

```
<?php
```

```
echo "Data Kosong";
```

```
?>
```

- Output

---

Data Kosong