

Financial Reports

Segment

All

Year, Month

All

Country

All

118.7M

Sales

16.9M

Profit

1.13M

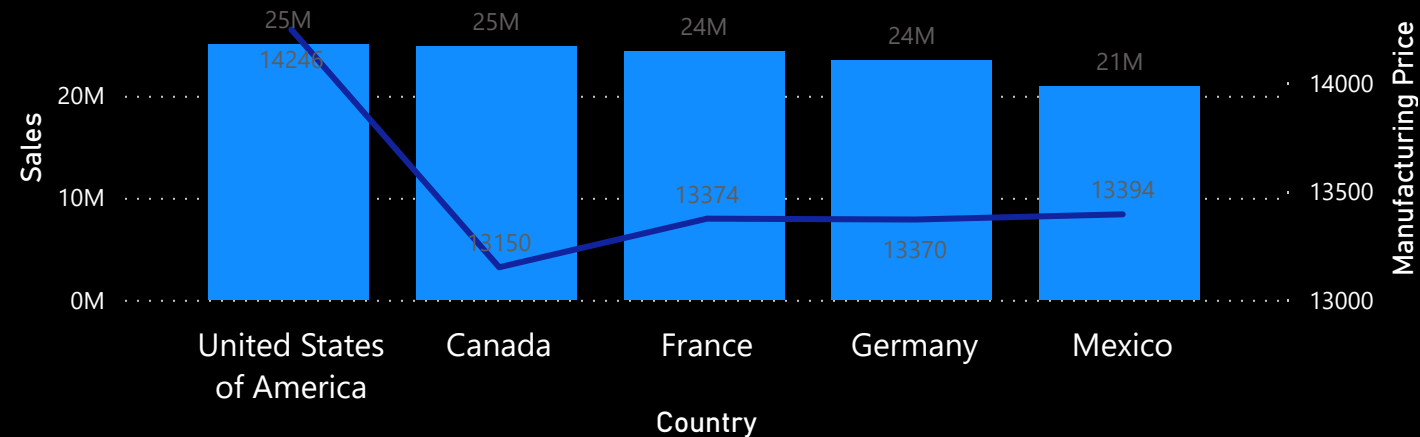
Units Sold

Sales by Country & Segments

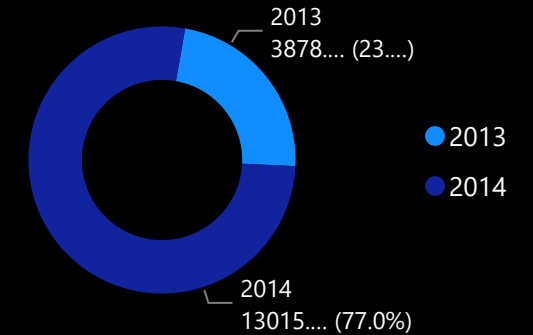
Country	Channel Partners	Enterprise	Government	Midmarket	Small Business	Total
Canada	491164.1	3967491.3	10741236.5	510214.0	9177549.0	24887654
France	372090.4	3890890.6	12127782.7	593802.1	7369606.5	24354172
Germany	336425.9	4086826.3	11452895.9	301344.8	7327848.0	23505340
Mexico	234379.1	3315881.3	9791599.4	511136.4	7096356.0	20949352
Total	1800593.6	19611694.4	52504260.7	2381883.1	42427918.5	118726350

Sales and Manufacturing Price by Country

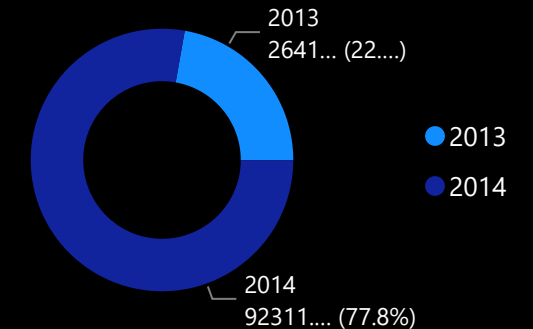
● Sales ● Manufacturing Price



Profit by Year



Sales by Year



Manufacturing Price by Year

