

# Credit Card Transaction Report

Revenue

55M

Interest

7.84M

Count

656K

Amount

45M

Silver

Blue

Gold

Platin...

F

M

Starting Date

All

Q4

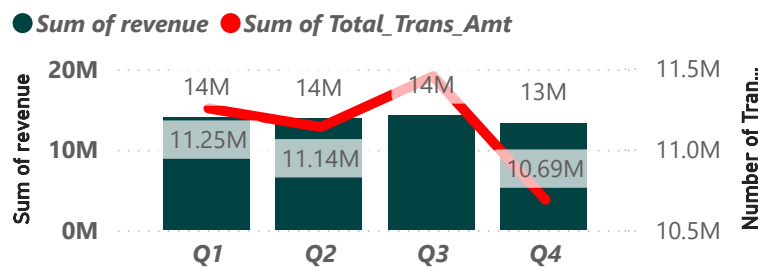
Q3

Q2

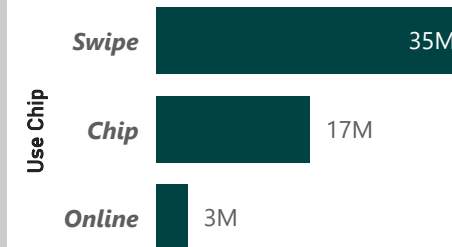
Q1

Card_Category	Sum of revenue	Sum of Total_Trans_Amt	Sum of Interest_Earned
Blue	46139398	36957875	6,495,887.74
Silver	5586332	4586746	812,081.28
Gold	2454072	2024078	373,784.16
Platinum	1135608	953314	161,629.05
Total	55315410	44522013	7,843,382.23

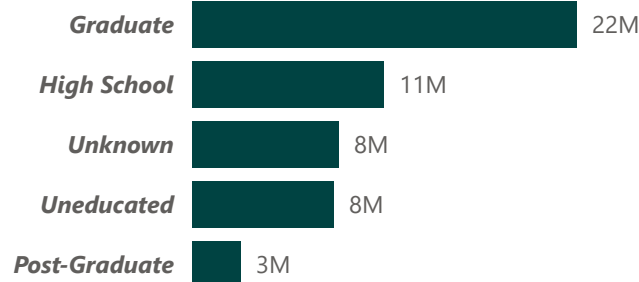
## Quarter wise revenue and Transaction counts



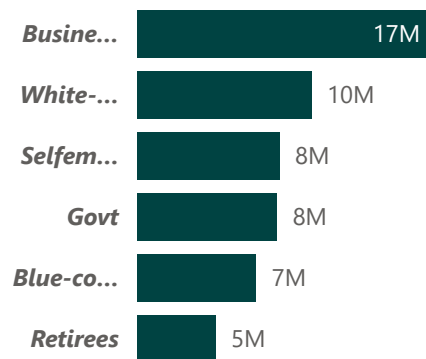
## Use of Cards



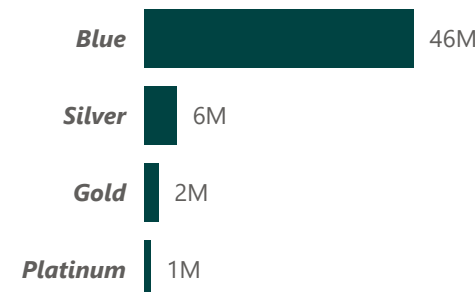
## Sum of revenue by Education Level



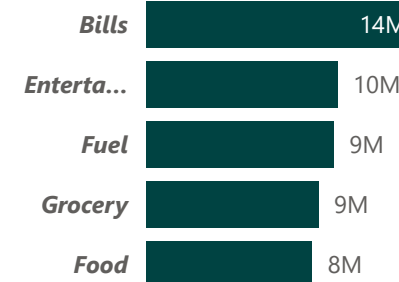
## Sum of revenue by Job



## Sum of revenue by Card Type



## Sum of revenue by Expenditure Type



# Credit Card Customer Report

Silver

Blue

Gold

Platin...

M

F

Revenue

55M

Interest

7.84M

Income

576M

CSS

3.19

Starting Date

All

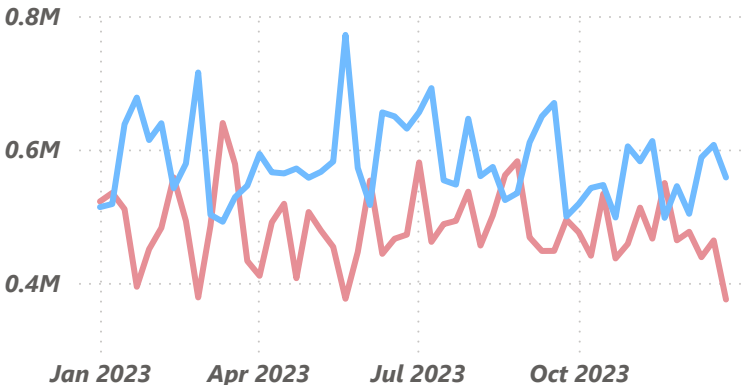
Q1

Q2

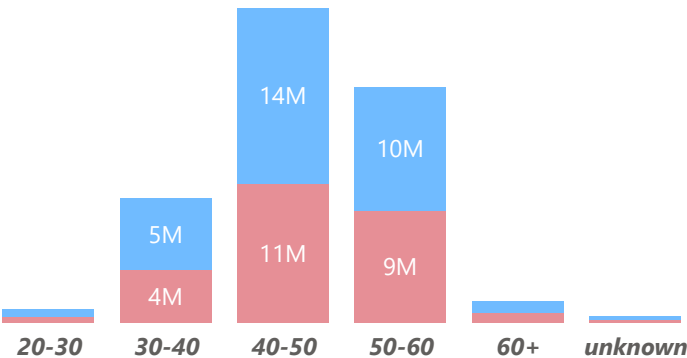
Q3

Q4

Sum of revenue by week and Gender

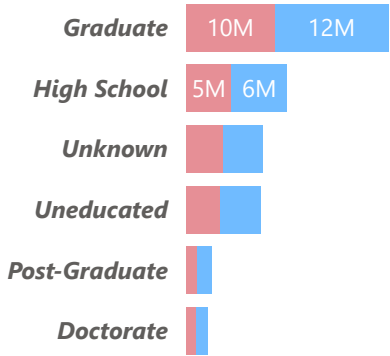


Revenue By Age Group

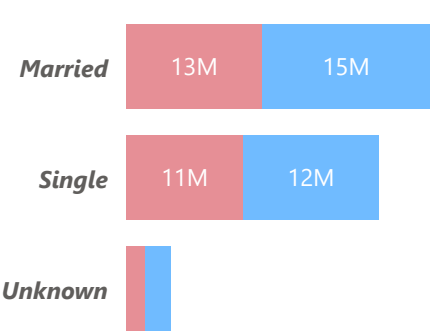


Customer_Job	Sum of revenue	Sum of Income	Sum of I
White-collar	10114656	103930055	
Selfemployed	8261758	75313288	
Retirees	4535184	48675030	
Govt	8111701	88773989	
Businessman	17387832	186959919	
Blue-collar	6904279	72262158	
<b>Total</b>	<b>55315410</b>	<b>575914439</b>	

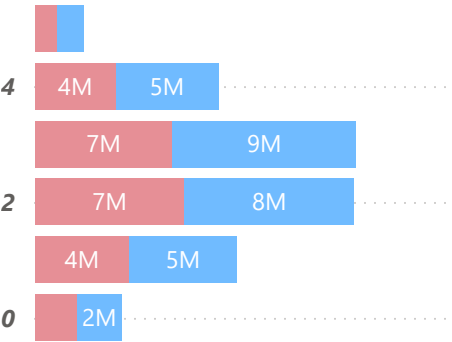
Revenue By Education



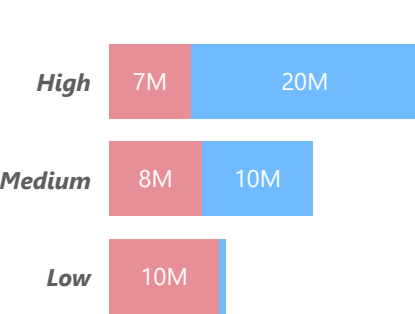
Revenue By Marriage



Revenue By Dependant Count



Revenue By Income Group



Revenue By State

