



# Ecommerce Sales Dashboard

[Clear Filter](#)

438K

Sum of Amount

5615

Sum of Quantity

37K

Sum of Profit

121.0...

Sum of AOV

Qtr 1

Qtr 2

Qtr 3

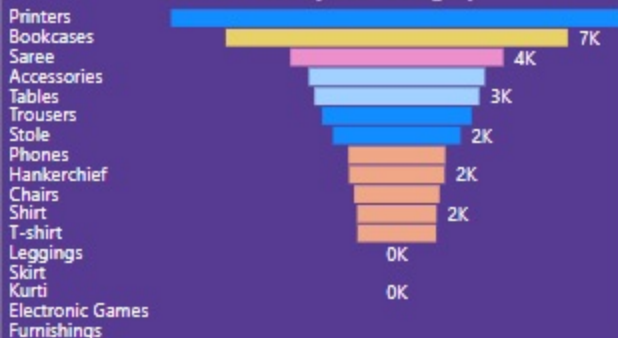
Qtr 4

All

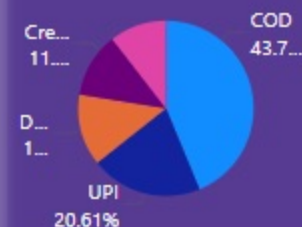
Sum of Profit by Month



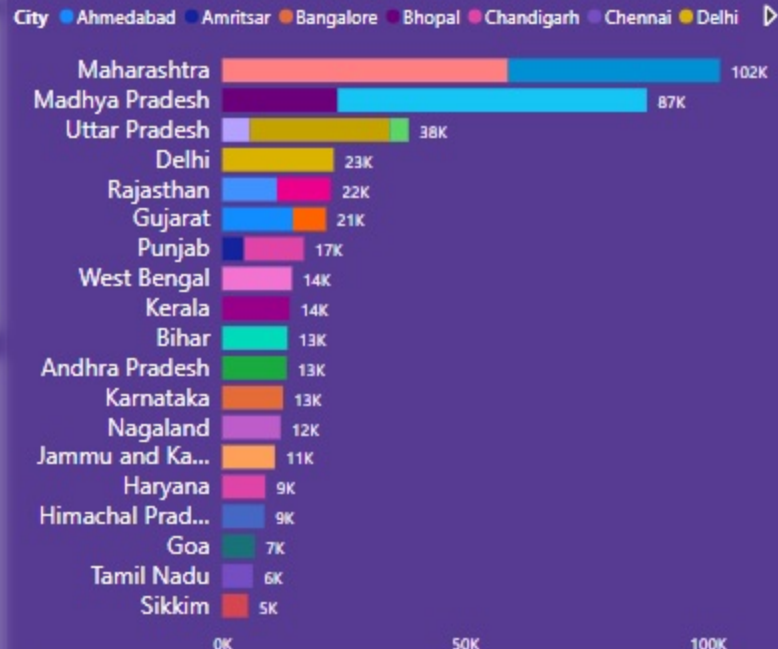
Sum of Profit by Sub-Category



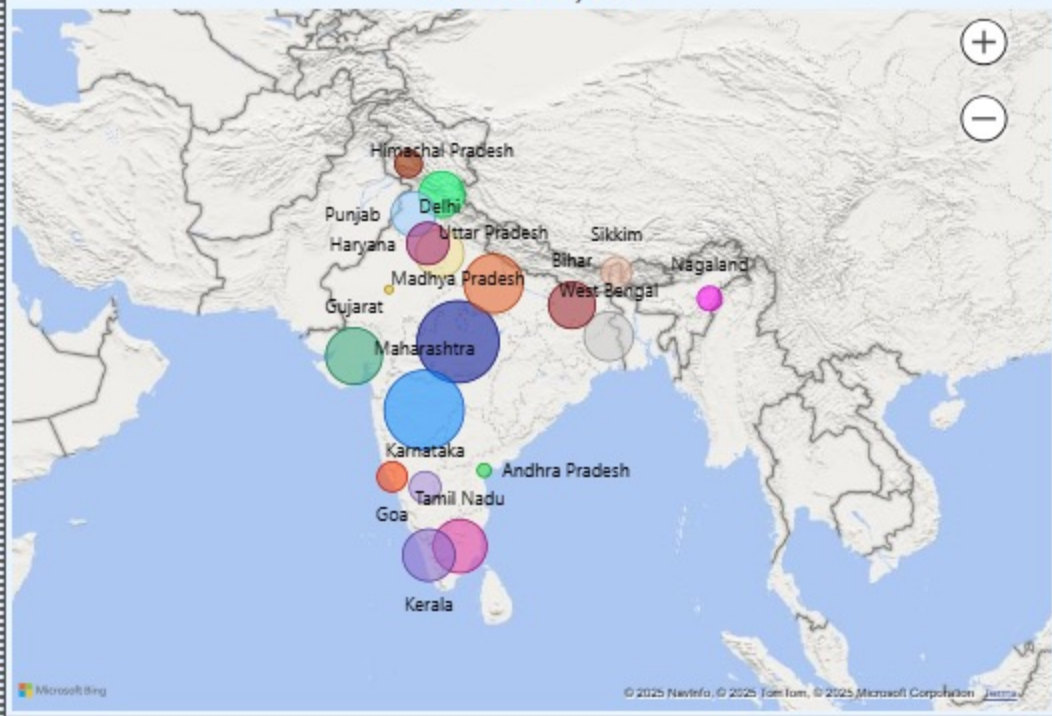
Sum of Quantity by PaymentMode



Sum of Amount by State and City



Sum of Profit by State



State	City	Count of Order ID	Sum of Profit
Andhra Pradesh	Hyderabad	15	-280
Bihar	Patna	16	1787
Delhi	Delhi	24	1958
Goa	Goa	14	350
Gujarat	Ahmedabad	17	1846
Gujarat	Surat	10	1155
Haryana	Chandigarh	14	1325
Himachal Pradesh	Simla	14	1662
Jammu and Kashmir	Kashmir	14	208
Karnataka	Bangalore	20	449
Kerala	Thiruvananthapuram	16	2435
Madhya Pradesh	Bhopal	22	619
Madhya Pradesh	Indore	71	6763
Maharashtra	Mumbai	67	803
Maharashtra	Pune	27	6160
Nagaland	Kohima	15	40
Punjab	Amritsar	9	118
<b>Total</b>		<b>500</b>	<b>36963</b>