

Credit Card Transaction Report

NEXT PAGE

Revenue

55M

Total Interest

8M

Amount

45M

Count

656K

Card_Category	Revenue	Total_Trans_Amt	Interest_Earned
Blue	46139398	36957875	6495888
Silver	5586332	4586746	812081
Gold	2454072	2024078	373784
Platinum	1135608	953314	161629
Total	55315410	44522013	7843382

Q4

Q3

Q2

Q1

Week_Start_Date

All

F

M

Low

Med

High

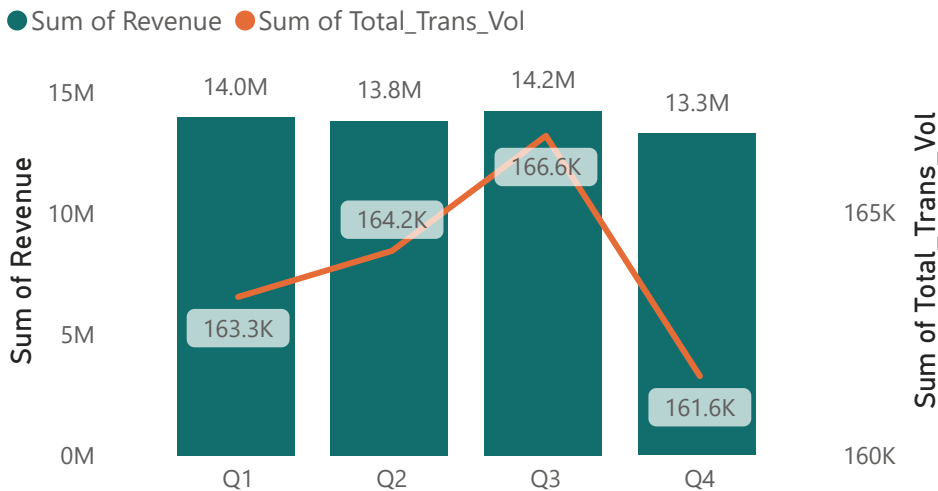
Silver

Blue

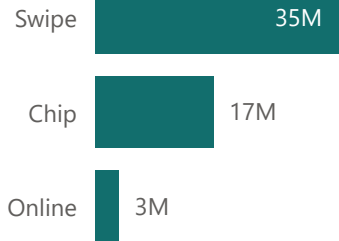
Gold

Platinum

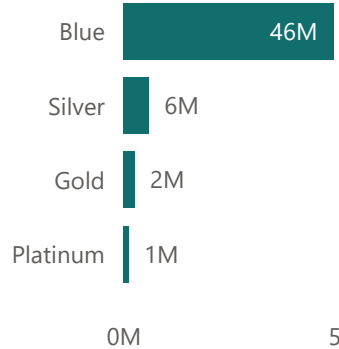
Qtr Revenue by Total Trans Vol



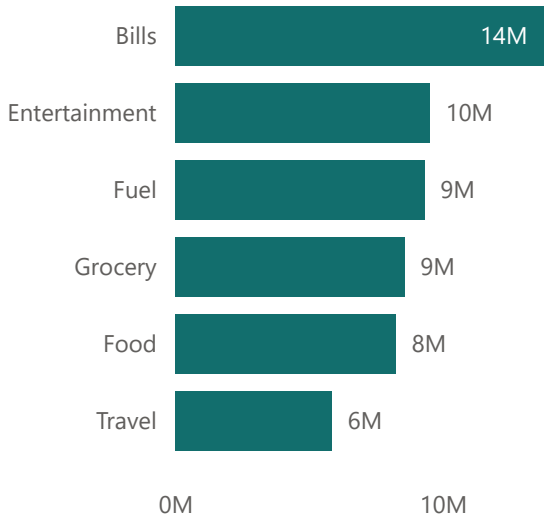
Revenue by Chip



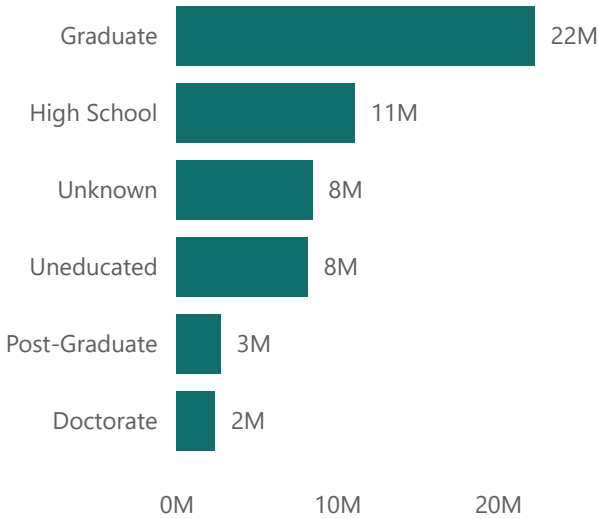
Revenue by Category



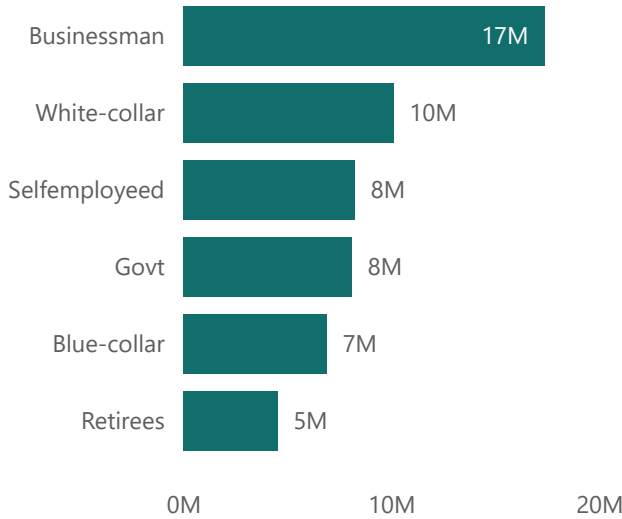
Revenue by Exp Type



Revenue by Education



Revenue by Customer job





Credit Card Customer Report

55315410
Total Reven...

7843382
Total Interest

575914439
Income

3.19
CSS

Week_Start_Date

All



Q4

Q3

Q2

Q1

M

30M

F

25M

Silver

Blue

Gold

Platinum

Swipe

Online

Chip

Customer_Job

Revenue

Income

Interest_Earned

Businessman 17387832 186959919 2539390

White-collar 10114656 103930055 1441074

Govt 8111701 88773989 1160016

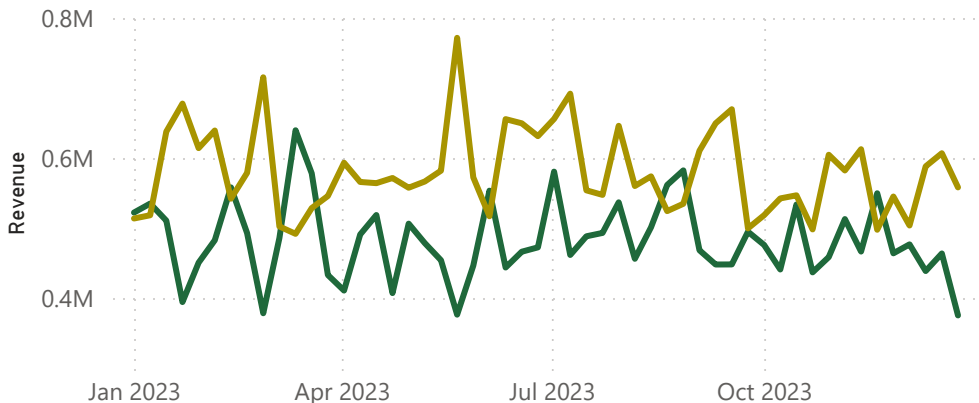
Selfemployeed 8261758 75313288 1119742

Blue-collar 6904279 72262158 952801

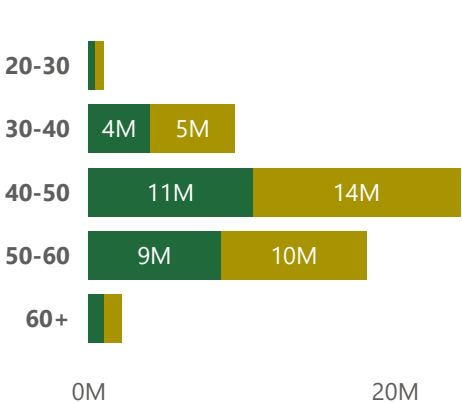
Retirees 4535184 48675030 630359

Total 55315410 575914439 7843382

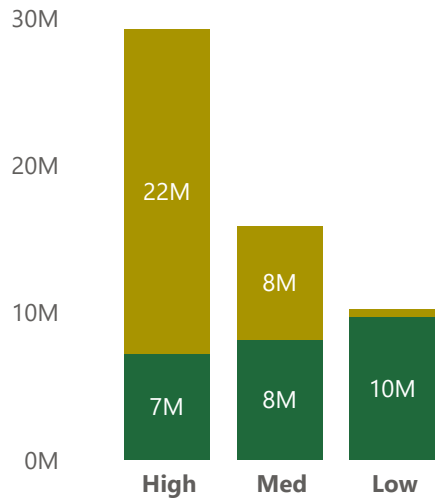
Revenue by Week



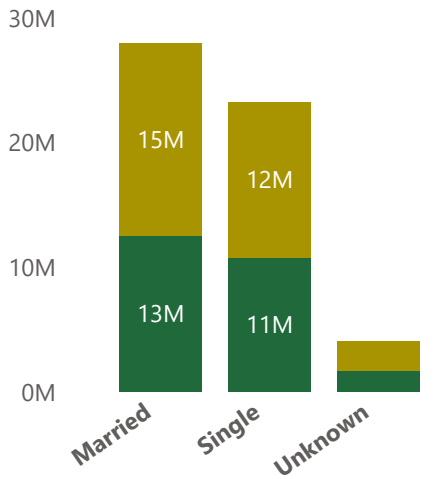
Revenue by Age Grup



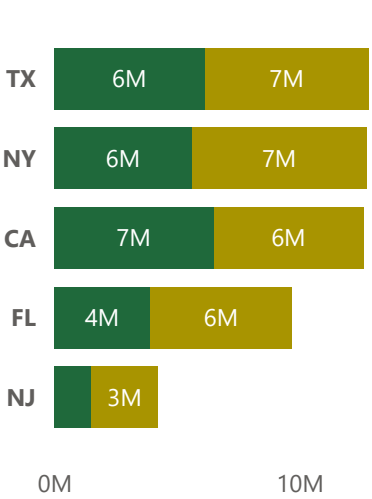
Revenue by Income



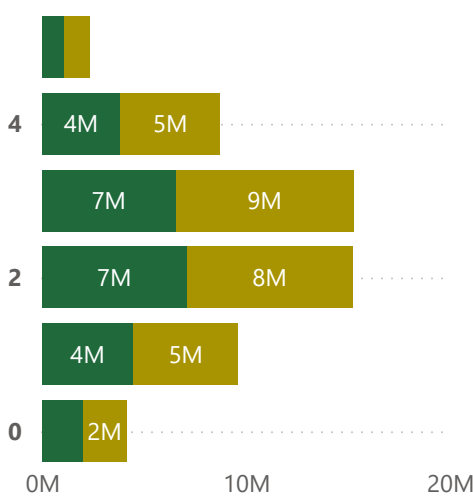
Revenue by Marital Status



Top5 State



Revenue by Dependent



Revenue by Education

