

E-Commerce Sales Analysis

Product Category

All



Country

Search



8023381.00

Sales

37,29,902.95

Profit

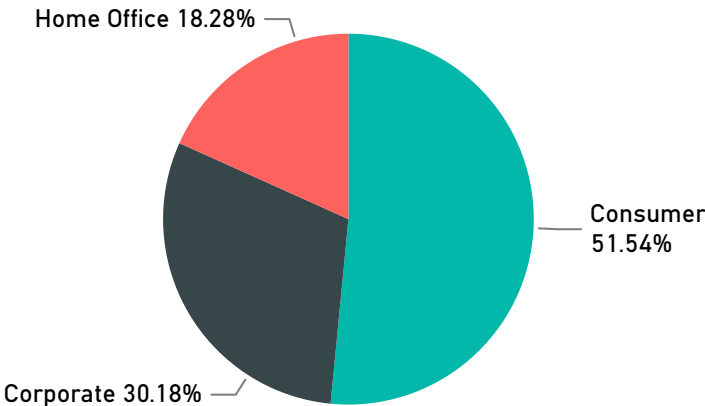
51,290

Orders

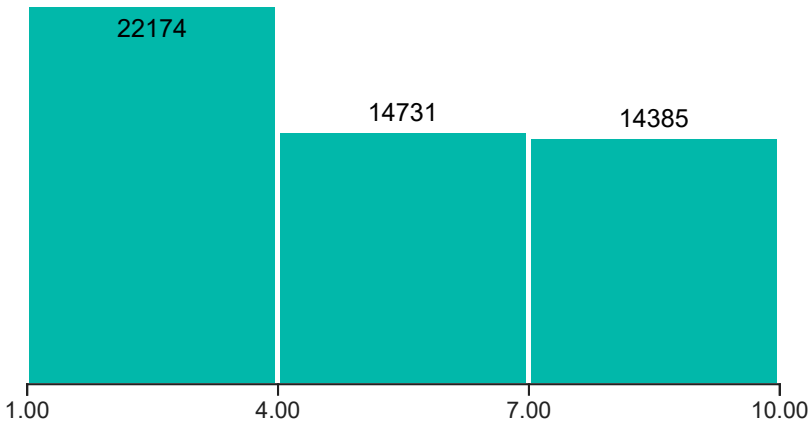
153732

Quantity

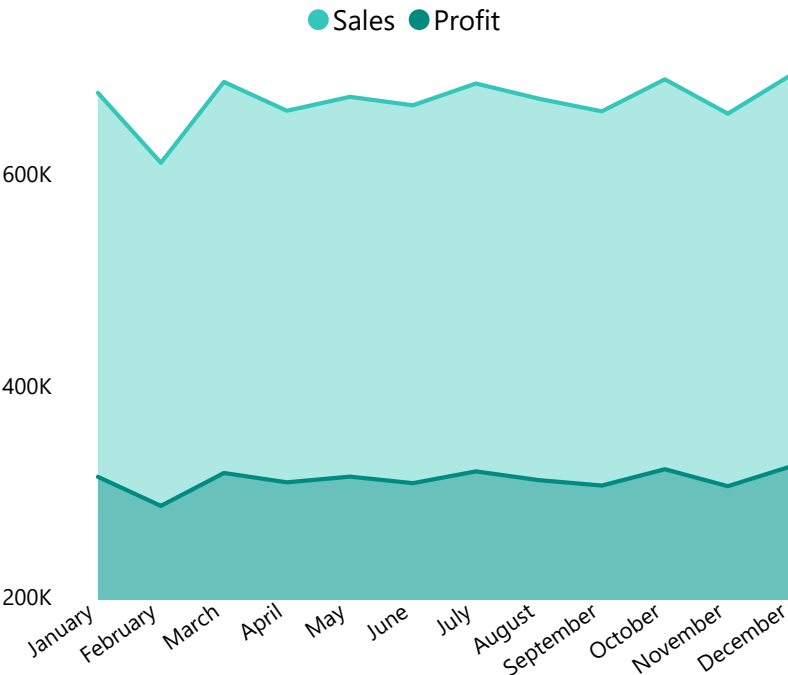
Sales by Segment



Count of Orders by Delivery Days



Product	Sales	Quantity	Profit
T - Shirts	692912	8346	4,07,716.8
Titak watch	637260	8535	3,55,244.1
Running Shoes	626080	8345	3,46,338.8
Jeans	609092	8266	3,31,900.4
Formal Shoes	595335	8438	3,18,363.5
Shirts	547624	8237	2,75,252.9
Fossil Watch	444564	8308	1,81,680.9
Casula Shoes	340990	8436	86,332.4
Suits	304655	8295	53,725.4
Sports Wear	240295	8512	47,239.4



Sales by Country

