

Railway Operations Dashboard

Filter for Line Chart

Select all

Revenue

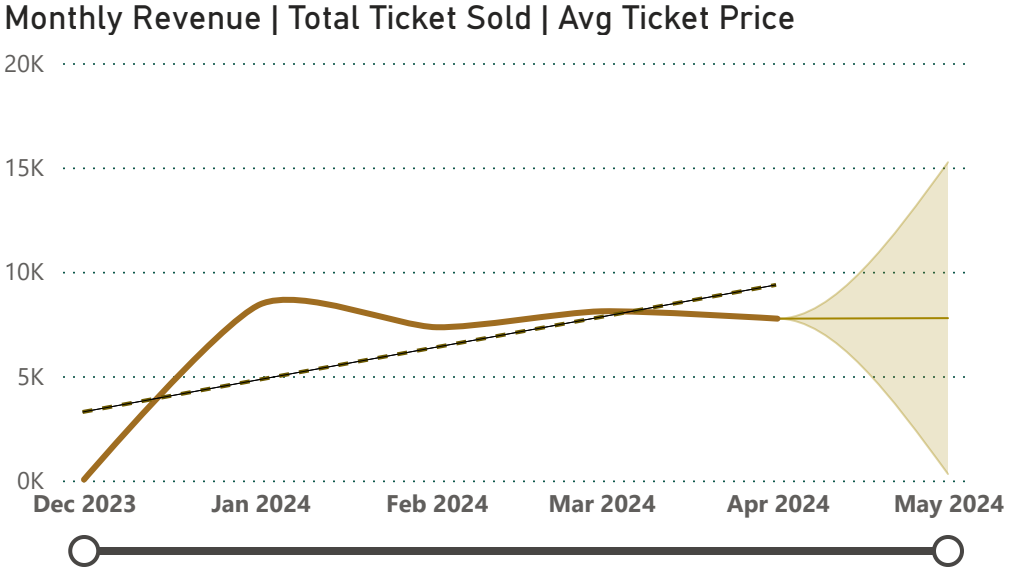
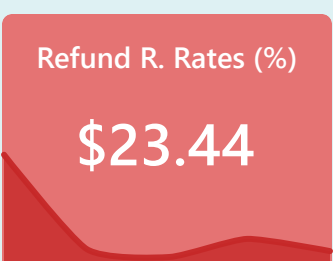
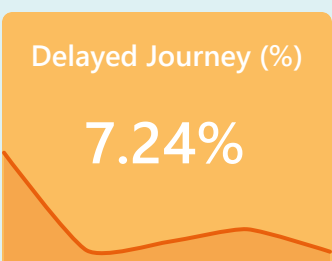
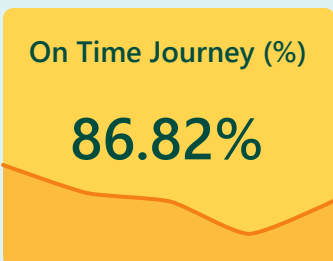
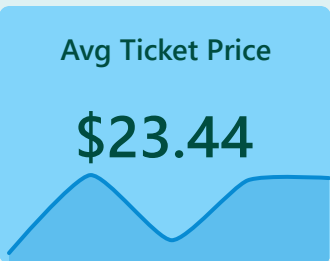
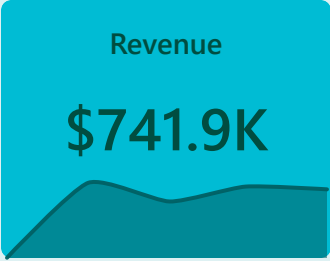
Total Ticket Sold

Avg Ticket Price

Hour Type

AM

PM



Day	1	2	3	4	5	6	7	8	9	10	11	12	
Fri	275	254	262	506	511	903	484	490	235	188	266	253	4.6K
Sat	286	262	238	466	515	838	464	460	275	191	247	235	4.5K
Sun	256	283	268	481	521	934	491	473	292	193	244	240	4.7K
Mon	284	256	248	460	519	883	444	451	261	183	246	220	4.5K
Tue	274	262	247	463	527	890	466	437	227	174	260	227	4.5K
Wed	268	246	236	481	526	972	441	474	254	188	264	252	4.6K
Thu	277	234	264	485	494	805	443	452	256	196	257	199	4.4K

