

HR Analytics Dashboard

Human Resources

Research &
Development

Sales

Male

136

Female

76

Count of Emp.
1210

Attrition
212

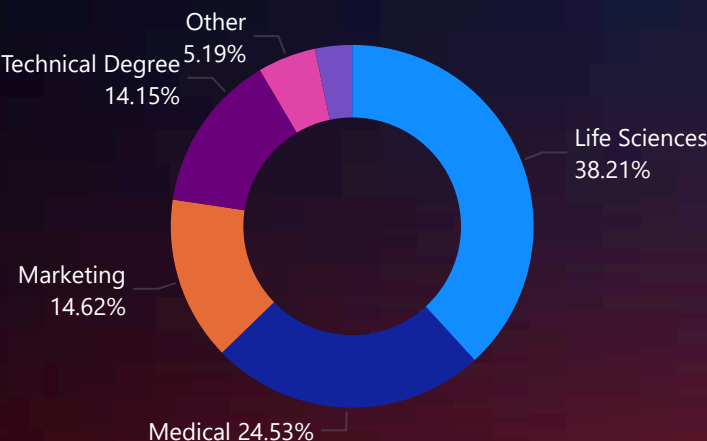
Att. By Rate
18%

Avg. Salary
5.7K

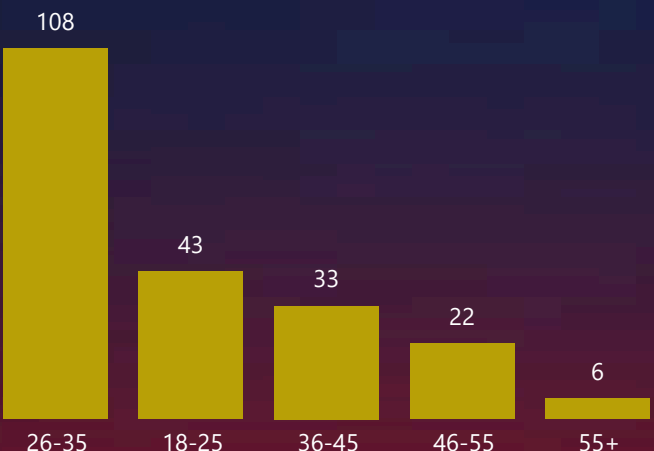
Avg. Age
36.0

Avg. Year
5

Attribution By Education



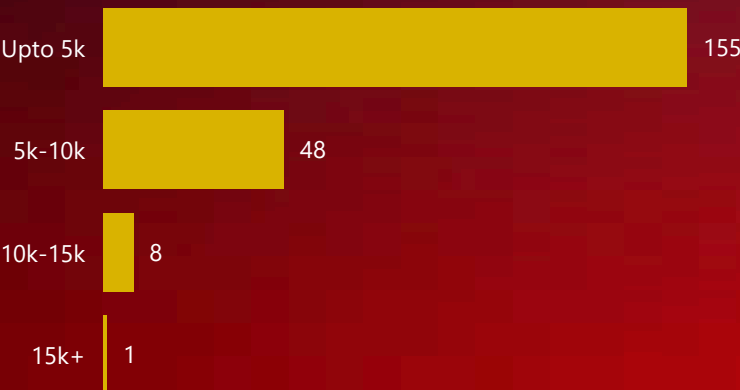
Attribution By Age



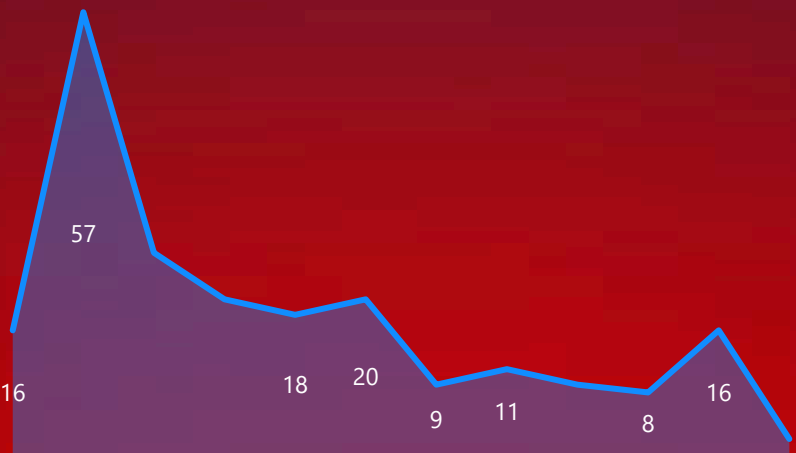
Attribution By Job Role



Attribution By salary slab



Attribution By year at company



JobRole	1	2	3	4	Total
Sales Representative	7	10	9	7	33
Sales Executive	14	8	15	11	48
Research Scientist	11	10	13	9	43
Research Director	0	0	0	0	0
Manufacturing Director	2	2	3	1	8
Manager	1	1	1	0	3
Laboratory Technician	17	8	21	13	59
Human Resources	4	2	3	2	11
Healthcare Representative	2	2	1	2	7
Total	58	43	66	45	212