

TOTAL REVENUE

\$10,231K

Arrival Date Year
2018 to 2020

Avg ADR
\$104.44

Guest
203,050

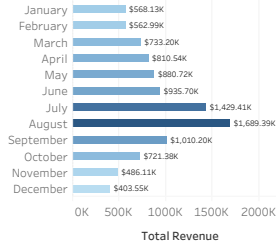
Total Nights
367,943

Car Spacing
8,692

Hotel
All

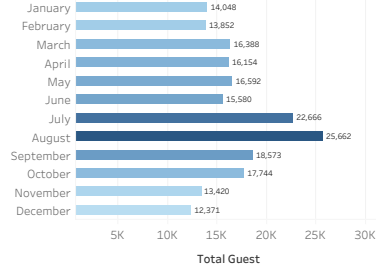
Revenue Graphs

Month of Reservation Sta..

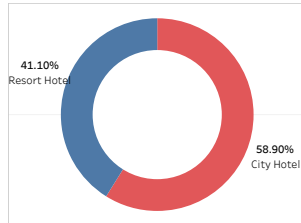
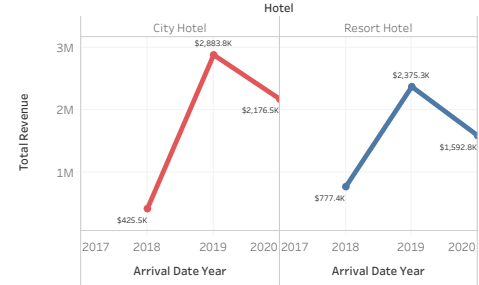


Guest Graphs

Month of R..



Revenue per Year



Month of Reservatio..	Total Revenue	Total Guest	Required Car Parking..
January	\$568.13K	14,048	590
February	\$562.99K	13,852	481
March	\$733.20K	16,388	585
April	\$810.54K	16,154	605
May	\$880.72K	16,592	617
June	\$935.70K	15,580	583
July	\$1,429.41K	22,666	1,031
August	\$1,689.39K	25,662	1,215
September	\$1,010.20K	18,573	835
October	\$721.38K	17,744	835
November	\$486.11K	13,420	700
December	\$403.55K	12,371	615

Car Graphs

Month of R..

