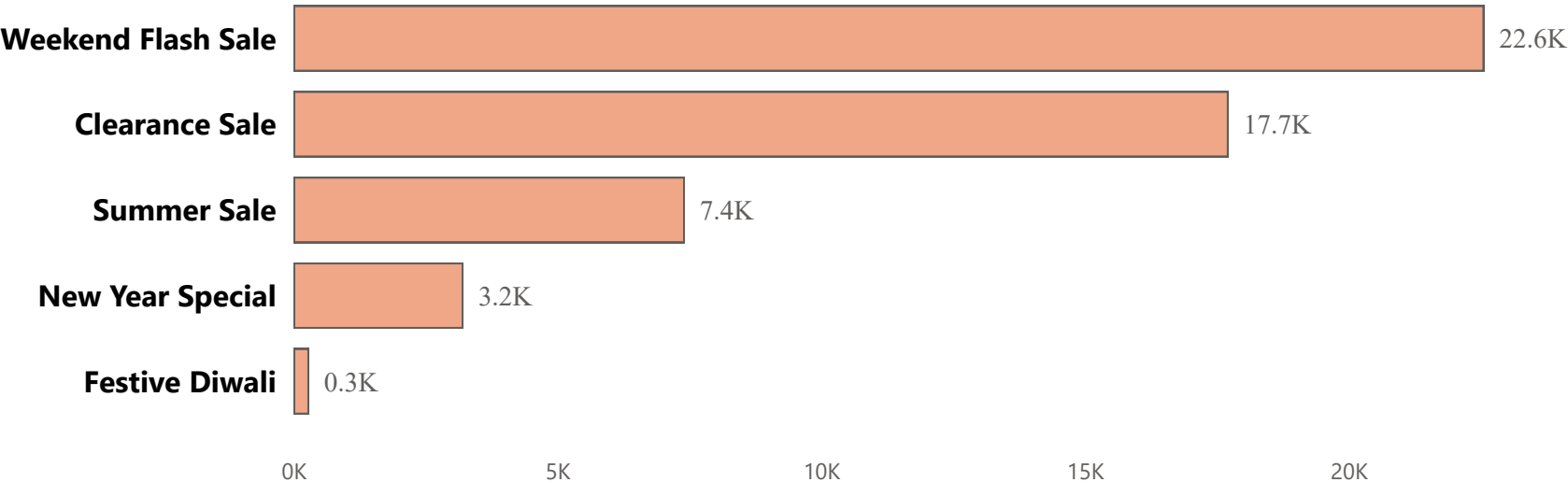


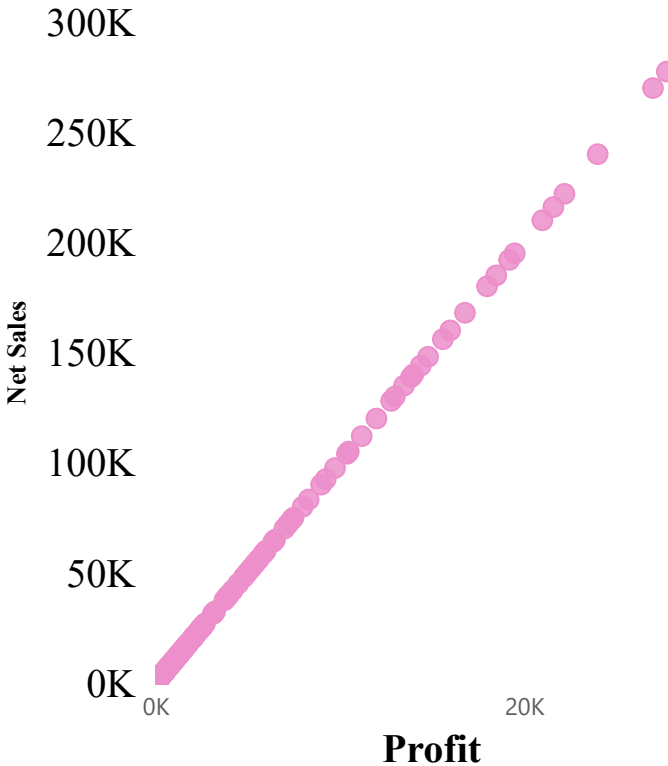
3510

Number of Order

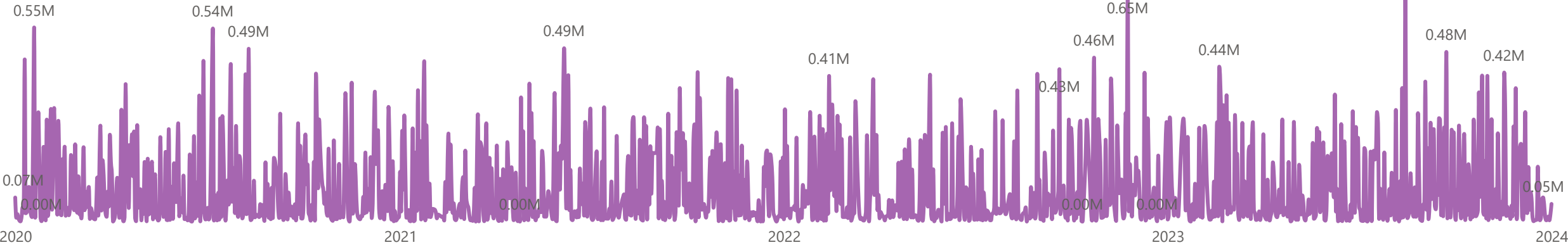
Average of Discount by Promotion Category



Profit Vs Net Sales



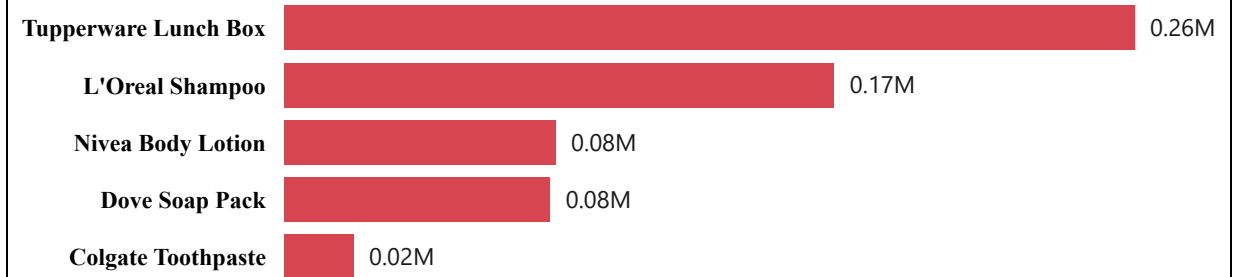
Sales Trend By Periods



Top Five Products by Sales



Bottom 5 Products by Sales




Top Five Products by Quantity



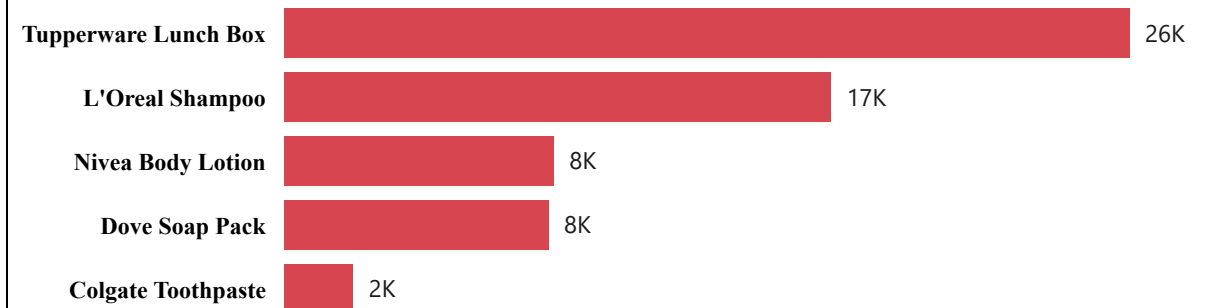
Bottom 5 Products by Quantity



Top 5 Products by Profit



Bottom 5 Products by Profit



Date Filter 1

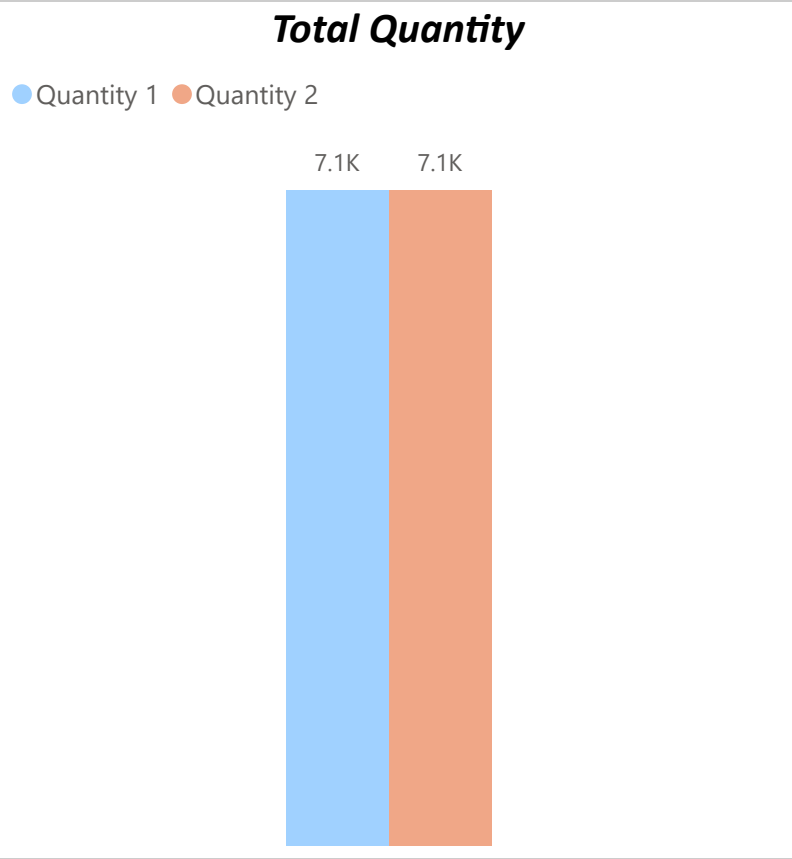
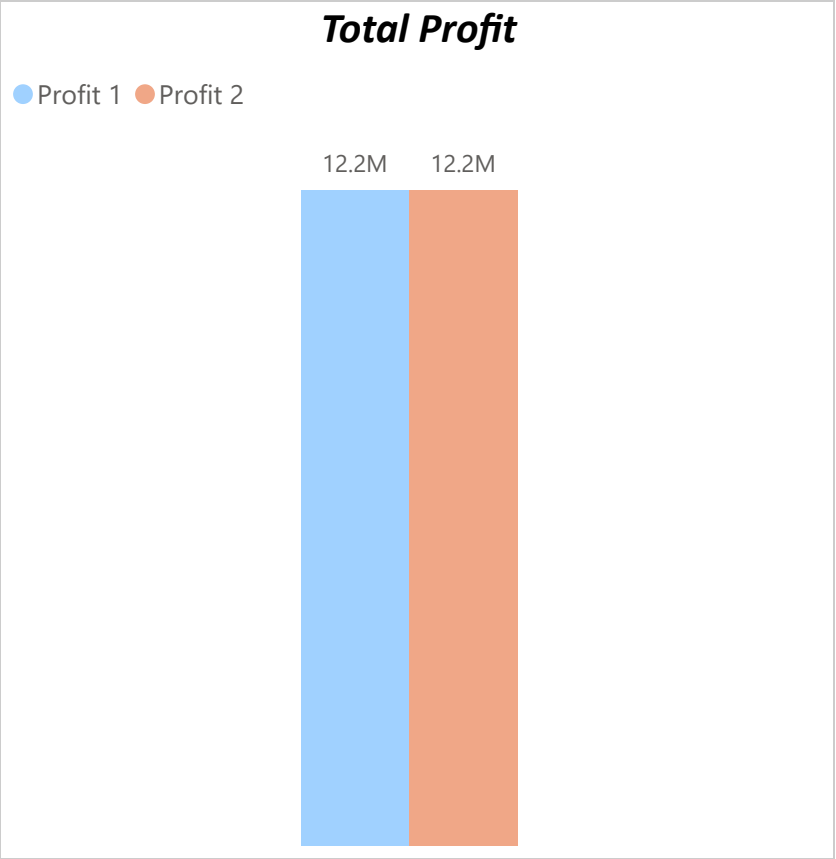
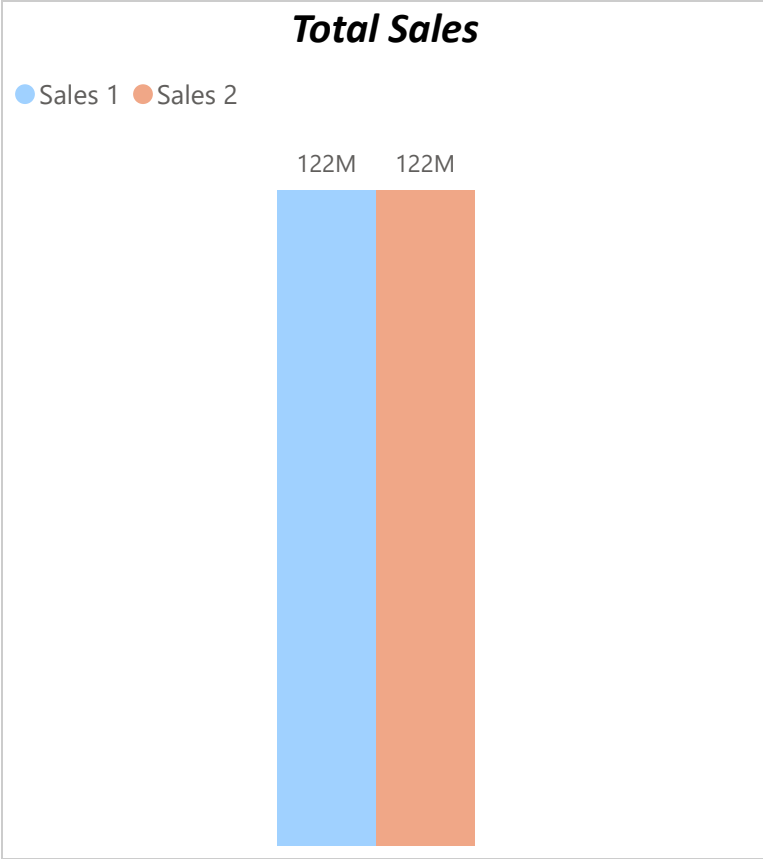
01-01-2020

31-12-2024

Date Filter 2

01-01-2020

31-12-2024





Total Sales



Total Profit



Total Quantity Sold



Total Sales



Total Profit



Total Quantity Sold



Date

▼

All

▼

Customer Name

▼

All

▼

Product Name

▼

All

▼

Promotion Name

▼

All

▼

CustomerID	Order Id	Product ID	PromotionID	Date (dd/mm/yyyy)	Discount	Discount Percentage	Net Sales	Price Per Unit (INR)	Profit	Total Sales	Units Sold
1	2250	P005	0	11 August 2022	0.00	0.00	2,77,497.00	92499	27,749.70	277497	3
1	2521	P005	0	27 October 2022	0.00	0.00	2,77,497.00	92499	27,749.70	277497	3
10	1244	P005	0	06 March 2023	0.00	0.00	2,77,497.00	92499	27,749.70	277497	3
12	600	P005	0	18 January 2021	0.00	0.00	2,77,497.00	92499	27,749.70	277497	3
15	1239	P005	0	16 March 2021	0.00	0.00	2,77,497.00	92499	27,749.70	277497	3
17	1208	P005	0	16 October 2022	0.00	0.00	2,77,497.00	92499	27,749.70	277497	3
18	1557	P005	0	28 June 2020	0.00	0.00	2,77,497.00	92499	27,749.70	277497	3
18	2055	P005	0	19 July 2023	0.00	0.00	2,77,497.00	92499	27,749.70	277497	3
18	3135	P005	0	07 December 2023	0.00	0.00	2,77,497.00	92499	27,749.70	277497	3
19	497	P005	0	26 September 2020	0.00	0.00	2,77,497.00	92499	27,749.70	277497	3
21	2497	P005	0	21 December 2020	0.00	0.00	2,77,497.00	92499	27,749.70	277497	3
21	3289	P005	0	21 July 2022	0.00	0.00	2,77,497.00	92499	27,749.70	277497	3
21	1501	P005	0	03 January 2023	0.00	0.00	2,77,497.00	92499	27,749.70	277497	3
22	2737	P005	0	24 October 2023	0.00	0.00	2,77,497.00	92499	27,749.70	277497	3
24	1943	P005	0	04 June 2020	0.00	0.00	2,77,497.00	92499	27,749.70	277497	3
24	2848	P005	0	24 July 2020	0.00	0.00	2,77,497.00	92499	27,749.70	277497	3
24	627	P005	0	28 February 2023	0.00	0.00	2,77,497.00	92499	27,749.70	277497	3
24	2076	P005	0	23 September 2023	0.00	0.00	2,77,497.00	92499	27,749.70	277497	3
25	2562	P005	0	26 January 2022	0.00	0.00	2,77,497.00	92499	27,749.70	277497	3
26	2242	P005	0	11 October 2021	0.00	0.00	2,77,497.00	92499	27,749.70	277497	3
28	773	P005	0	10 August 2020	0.00	0.00	2,77,497.00	92499	27,749.70	277497	3
32	3463	P005	0	23 March 2023	0.00	0.00	2,77,497.00	92499	27,749.70	277497	3
Total					71,86,162.40	19,880.00	12,23,07,912.60	61861040	1,22,30,791.26	129494075	7125