

Tours & Travels



Team members

Anubhav Baranawal

RA1711003010665

Mukund Sharma

RA1711003010683

Yashwant Narayan Ray

RA1711003010777

Introduction

Our website is a destination discovery website that helps travellers find the right destinations according to their preferences and help them plan their holidays in a hassle-free manner.

We aim to make discovering your next holiday destination as much of an eye-opener as your vacation itself. We help you break out of the monotony of the same vacation spots you have known for years and open in front of you, a world of possibilities. With our interactive interfaces and powerful filters, you can plan your vacation like never before.

While searching for places to visit, one generally comes across the same bustling hotspots that are common and well known. By doing so, travellers usually miss the hidden sites of any city. We via this website of ours have tried to do our utmost to find those hidden gems that are not found on any other travel site.

We also tried to keep our travel site solely focused on Indian cities, to promote tourism in our country more and to give a glimpse of the actual beauty that the Incredible India beholds.

System Requirements

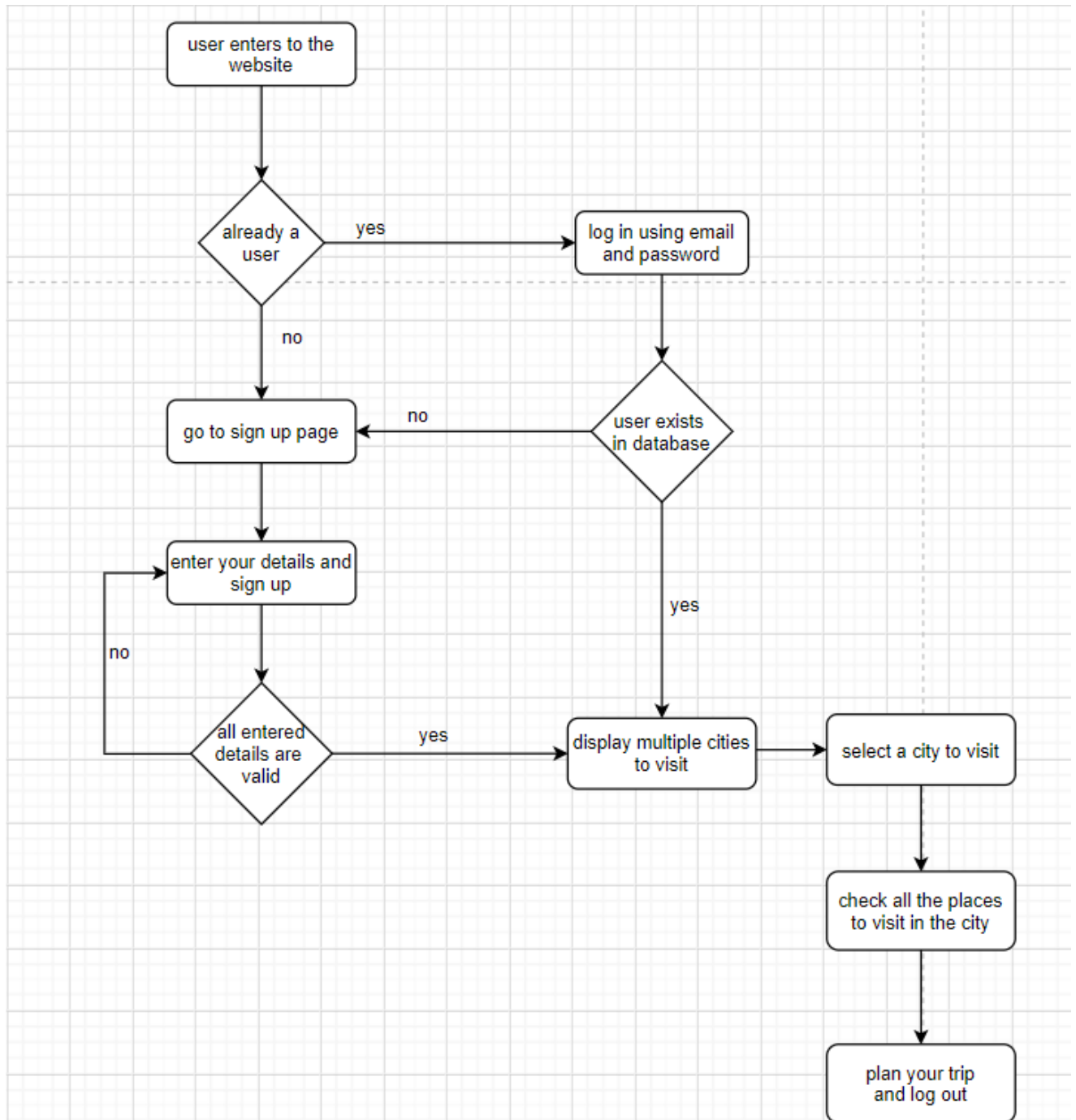
Languages used:

- HTML
- CSS
- JavaScript
- PHP
- MySQL

Software used:

- Xampp (for hosting the website locally)
- Sublime Text (for coding)

System Architecture



Project Description

Our website is a destination discovery website that helps travellers find the right destinations according to their preferences and help them plan their holidays in a hassle-free manner.

We aim to make discovering your next holiday destination as much of an eye-opener as your vacation itself. We help you break out of the monotony of the same vacation spots you have known for years and open in front of you, a world of possibilities. With our interactive interfaces and powerful filters, you can plan your vacation like never before.

The front end for the website is built using html, css, javascript and mainly php

While the back end is managed using sql and the project is hosted on local systems using apache servers.

The website enables user to perform following tasks:

- Login to the website
- In case new user, sign up to the website
- Surf through multiple cities across India
- Choose a city that he wants to visit
- Go through all the hotspots that city has to offer
- Plan their trip accordingly
- Log out of the website

At first, the user enters the website a link is provided which takes him to the login page, where the user can enter his email and password to log in to the website.

The email and password fields are authenticated thus the user cannot use wrong details to enter the website.

If the user details are not found in the database, the user is asked to sign up to the website and is redirected to the signup page.

The user can enter his name, email, password that he wants to set and his contact number to sign up to the website.

Even here authentication of email and contact number is performed to make sure the user has entered valid details and have not left the fields empty.

The user information is stored and managed locally on the systems. Language used for back-end is MySQL and the application that enables us to host the whole website locally is Xampp, which uses Apache servers and enables us to setup a connection between back-end database and the front-end. Using phpMyAdmin we can manage our databases pretty easily, even without having extensive knowledge about SQL.

Once logged in, the user is displayed various cities and locations to choose from, the wide array of places enables users to pick a place which can give them an entirely unique experience.

The places shown for every city are hand picked after doing extensive research on the tourism sites and documents provided by the state and central government on those locations. While selecting locations to visit, various factors were taken into account such as the ease to reach the location, visitors population density, popularity of the location among locals, etc.

Also, while searching for ideal holiday locations, we made sure that we bring out the diversity of India in all its glory, by keeping our picked cities diverse based on weather, terrain, population density, how modernised the city is, and various other factors that differ from city to city.

We also added the logout feature so at the end when the user is satisfied and has picked his ideal holiday destination, he can simply logout and all his searches will remain private to him.

We have provided our contact information in form of email id and helpdesk number on the footer of each page so that the user can communicate with us in case of any queries that he might have.

Implementation

Index page:

```
<?php
include 'common.php';
if(isset($_SESSION['email'])){
    header('location: login.php');
}
?>

<!DOCTYPE html>
<head>
    <link rel="stylesheet" href="https://maxcdn.bootstrapcdn.com/bootstrap/3.3.7/css/bootstrap.min.css" >
    <!--jQuery library-->
    <script src="https://ajax.googleapis.com/ajax/libs/jquery/1.12.4/jquery.min.js"></script>
    <!--Latest compiled and minified JavaScript-->
    <script src="https://maxcdn.bootstrapcdn.com/bootstrap/3.3.7/js/bootstrap.min.js"></script>
    <link rel="stylesheet" href="./style.css" type="text/css">
    <title>Tours & Travels</title>
</head>
<body>
<?php
include 'header.php';
?>
<div class="row">
    <div class="banner-image">
        <div class="container">
            <div class="banner_content col-xs-4 col-xs-offset-4">
                <button type="submit"><a href="page1.php" class="btn btn-danger btn-lg active">Start Exploring</a></button>
            </div>
        </div>
    </div>
</div>

<h4><center>A Web Project Created by: Anubhav,Mukund,Yashwant</center></h4>
<?php
include 'footer.php'
?>
</body>
</html>
```


Log in page:

```
<?php
include 'common.php';
?>
<!DOCTYPE html>
<head>
    <link rel="stylesheet" href="https://maxcdn.bootstrapcdn.com/bootstrap/3.3.7/css/bootstrap.min.css" >
    <!--jQuery library-->
    <script src="https://ajax.googleapis.com/ajax/libs/jquery/1.12.4/jquery.min.js"></script>
    <!--Latest compiled and minified JavaScript-->
    <script src="https://maxcdn.bootstrapcdn.com/bootstrap/3.3.7/js/bootstrap.min.js"></script>
    <title>Login</title>
    <link rel="stylesheet" href="./style.css" type="text/css">
</head>
<body>
    <!-- <nav class="navbar navbar-inverse navbar-fixed-top">
        <div class="container">
            <div class="navbar-header">
                <button type="button" class="navbar-toggle" data-toggle="collapse" data-target="#myNavbar">
                    <span class="icon-bar"></span>
                    <span class="icon-bar"></span>
                    <span class="icon-bar"></span>
                </button>
                <a class="navbar-brand" href="index.html">Lifestyle Store</a>
            </div>
            <div class="collapse navbar-collapse" id="myNavbar">
                <ul class="nav navbar-nav navbar-right">
                    <li><a href="signup.html"><span class="glyphicon glyphicon-user"></span> Sign Up</a></li>
                    <li><a href="login.html"><span class="glyphicon glyphicon-log-in"></span> Login</a></li>
                </ul>
            </div>
        </div>
    </nav> -->
<?php
include 'header.php';
?>
<br><br><br><br>
<div class="container banner-image1">
    <div class="row">
        <div class="col-xs-4 col-xs-offset-4">
```

```

        <div class="panel panel-primary">
            <div class="panel-heading">
                <h4>LOGIN</h4>
            </div>
            <div class="panel-body">
                <form method="POST" action="login_submit.php">
                    <div class="form-group">
                        <p>Login to make purchase</p>
                    </div>
                    <div class="form-group">
                        <input type="email" name="email" class="form-
control" placeholder="Email" required="true">
                    </div>
                    <div class="form-group">
                        <input type="password" name="password" class="form-
control" placeholder="Password" required="true">
                    </div>
                    <button type="submit" name="submit" class="btn btn-
primary">Login</button>
                </form>
            </div>
            <div class="panel-footer">
                <p>Don't have an account?</p>
                <a href="signup.php">Register</a>
            </div>
        </div>
    </div>
</div>
<!-- <footer>
    <div class="container">
        <centre>Copyright © Lifestyle Store. All Rights Reserved ||Contact Us
: +91 90000 00000</centre>
    </div>
</footer> -->
<?php
include 'footer.php';
?>
</body>
</html>

```

Log in submit page:

```

<?php
include 'common.php';

$e = $_POST['email'];

```

```

$p = $_POST['password'];
//$d = md5($p);
$select = "Select email from user where email='$e' AND password='$p'";
$run = mysqli_query($con,$select);
if(mysqli_num_rows($run,0))
{
    echo "Invalid username or password";
}
else
{
    $fetch = mysqli_fetch_array($run);
    $_SESSION['email'] = $fetch['email'];
    $_SESSION['user_id'] = $fetch['id'];
    header('location: page1.php');
}
?>

```

Sign up page:

```

<?php
include 'common.php';

?>
<!DOCTYPE html>
<head>
    <link rel="stylesheet" href="https://maxcdn.bootstrapcdn.com/bootstrap/3.3.7/css/bootstrap.min.css" >
    <!--jQuery library-->
    <script src="https://ajax.googleapis.com/ajax/libs/jquery/1.12.4/jquery.min.js"></script>
    <!--Latest compiled and minified JavaScript-->
    <script src="https://maxcdn.bootstrapcdn.com/bootstrap/3.3.7/js/bootstrap.min.js"></script>
    <title>Sign Up</title>
    <link rel="stylesheet" href="./style.css" type="text/css">
</head>
<body>
    <!-- <nav class="navbar navbar-inverse navbar-fixed-top">
        <div class="container">
            <div class="navbar-header">
                <button type="button" class="navbar-toggle" data-
toggle="collapse" data-target="#myNavbar">
                    <span class="icon-bar"></span>
                    <span class="icon-bar"></span>
                    <span class="icon-bar"></span>
                </button>

```

```

        <a class="navbar-brand" href="index.html">Lifestyle Store</a>
    </div>
    <div class="collapse navbar-collapse" id="myNavbar">
        <ul class="nav navbar-nav navbar-right">
            <li><a href="signup.html"><span class="glyphicon glyphicon-
-user"></span> Sign Up</a></li>
            <li><a href="login.html"><span class="glyphicon glyphicon-
log-in"></span> Login</a></li>
        </ul>
    </div>
</div>
</nav> -->
<?php
include 'header.php';
?>
<br><br><br><br>
<div class="container banner-image1">
    <div class="row">
        <div class="col-xs-4 col-xs-offset-4">
            <div class="panel panel-default">
                <div class="panel-heading">
                    <h4><b>SIGN UP</b></h4>
                </div>
                <div class="panel-body">
                    <form method="POST" action="signup_submit.php">
                        <div class="form-group">
                            <input type="text" name="name" class="form-
control" placeholder="Name" required="true">
                        </div>
                        <div class="form-group">
                            <input type="email" name="mail" class="form-
control" placeholder="Email" required="true" name="email">
                        </div>
                        <div class="form-group">
                            <input type="password" name="pass" class="form-
control" placeholder="Password" required="true">
                        </div>
                        <div class="form-group">
                            <input type="number" name="contact" class="form-
control" placeholder="Contact" required="true">
                        </div>
                        <button type="submit" name="submit" class="btn btn-
primary">Sign Up</button>
                    </form>
                </div>
            </div>
        </div>
    </div>
</div>

```

```

</div>

<!-- <footer>
    <div class="container">
        <centre>Copyright © Lifestyle Store. All Rights Reserved ||Contact Us
: +91 90000 00000</centre>
    </div>
</footer> -->
<?php
include 'footer.php';
?>
</body>
</html>

```

Sign up submit page:

```

<?php
include 'common.php';

$e = $_POST['email'];
$select = "select id from users where email='$e'";
$run = mysqli_query($con,$select);
$num = mysqli_num_rows($run);
if($num>0)
{
    echo "Email already exists";
}
else
{
    $n = $_POST['name'];
    $p = ($_POST['password']);
    $insert = "Insert into user(name,email,password) values('$n','$e','$p')";
    $put = mysqli_query($con,$insert);
    $id = mysqli_insert_id($con);
    $_SESSION['user_id']=$id;
    $_SESSION['email']=$e;
    header('location: page1.php');
}
?>

```

Cities page:

```

<?php
include 'common.php';

```

```

?>
<!DOCTYPE html>
<head>
    <link rel="stylesheet" href="https://maxcdn.bootstrapcdn.com/bootstrap/3.3.7/css/bootstrap.min.css" >
    <!--jQuery library-->
    <script src="https://ajax.googleapis.com/ajax/libs/jquery/1.12.4/jquery.min.js"></script>
    <!--Latest compiled and minified JavaScript-->
    <script src="https://maxcdn.bootstrapcdn.com/bootstrap/3.3.7/js/bootstrap.min.js"></script>

    <link rel="stylesheet" href="./style.css" type="text/css">
    <title>Login</title>
</head>
<body>
<?php
include 'header.php';
?>
<br><br><br><br>
<div class="container">
    <div class="jumbotron">
        <h1>Welcome to our Travel Website!</h1>
        <p>We provide you with the best possible deals in the best cities of India.</p>
    </div>
    <div class="row">
        <div class="col-sm-4">
            <a href="delhi.php"><div class="thumbnail">
                
                <div class="caption">
                    <h3><center><b>Delhi</b></center></h3>
                </div>
            </div></a>
        </div>
        <div class="col-sm-4">
            <a href="mumbai.php"><div class="thumbnail">
                
                <div class="caption">
                    <h3><center><b>Mumbai</b></center></h3>
                </div>
            </div></a>
        </div>
        <div class="col-sm-4">
            <a href="j&k.php"><div class="thumbnail">
                
                <div class="caption">
                    <h3><center><b>J&K</b></center></h3>

```

```

        </div>
    </div></a>
</div>
</div>
<div class="row">
    <div class="col-sm-4">
        <a href="kolkata.php"><div class="thumbnail">
            
            <div class="caption">
                <h3><center><b>Kolkata</b></center></h3>
            </div>
        </div></a>
    </div>
    <div class="col-sm-4">
        <a href="darjeeling.php"><div class="thumbnail">
            
            <div class="caption">
                <h3><center><b>Darjeeling</b></center></h3>
            </div>
        </div></a>
    </div>
    <div class="col-sm-4">
        <a href="goa.php"><div class="thumbnail">
            
            <div class="caption">
                <h3><center><b>Goa</b></center></h3>
            </div>
        </div></a>
    </div>
</div>
<div class="row">
    <div class="col-sm-4">
        <a href="manali.php"><div class="thumbnail">
            
            <div class="caption">
                <h3><center><b>Manali</b></center></h3>
            </div>
        </div></a>
    </div>
    <div class="col-sm-4">
        <a href="shimla.php"><div class="thumbnail">
            
            <div class="caption">
                <h3><center><b>Shimla</b></center></h3>
            </div>
        </div></a>
    </div>
</div>
<div class="col-sm-4">

```

```

        <a href="hyderabad.php"><div class="thumbnail">
            
            <div class="caption">
                <h3><center><b>Hyderabad</b></center></h3>
            </div>
        </div></a>
    </div>
</div>
<div class="row">
    <div class="col-sm-4">
        <a href="assam.php"><div class="thumbnail">
            
            <div class="caption">
                <h3><center><b>Assam</b></center></h3>
            </div>
        </div></a>
    </div>
    <div class="col-sm-4">
        <a href="varanasi.php"><div class="thumbnail">
            
            <div class="caption">
                <h3><center><b>Varanasi</b></center></h3>
            </div>
        </div></a>
    </div>
    <div class="col-sm-4">
        <a href="kerala.php"><div class="thumbnail">
            
            <div class="caption">
                <h3><center><b>Kerala</b></center></h3>
            </div>
        </div></a>
    </div>
</div>
</div>
<?php
include 'footer.php';
?>
</body>
</html>

```

Header page:

```

<div class="navbar navbar-inverse navbar-fixed-top">
    <div class="container">
        <div class="navbar-header">

```



```

        <button type="button" class="navbar-toggle" data-
toggle="collapse" data-target="#myNav">
            <span class="icon-bar"></span>
            <span class="icon-bar"></span>
            <span class="icon-bar"></span>
        </button>
        <b><a class="navbar-
brand" href="index.php">Tours & Travels</a></b>
        <!-- <b><a class="navbar-brand" href="page1.php">City</a></b> -->
    </div>
    <div class="collapse navbar-collapse" id="myNav">
        <ul class="nav navbar-nav navbar-right">
            <?php
                if(isset($_SESSION['email'])){
                    ?>
                    <li><a href="cart.php"><span class="glyphicon glyphicon-
shopping-cart"></span>City</a></li>
                    <li><a href="logout.php"><span class="glyphicon glyphicon-log-
in"></span>Logout</a></li>

                    <?php
                        }else{
                            ?>
                            <li><a href="page1.php"></span>City</a></li>
                            <li><a href="signup.php"><span class="glyphicon glyphicon-
user"></span> Sign Up</a></li>
                            <li><a href="login.php"><span class="glyphicon glyphicon-log-
in"></span> Login</a></li>
                        </ul>
                    </div>
                <?php
                    }
                ?>
            </div>
        </div>
    </div>

```

Footer page:

```

<footer>
    <div class="container">
        <center>
            <p>Copyright &copy; Tours & travels. All Rights Reserved | Contac
t Us: +919000000000</p>
        </center>
    </div>
</footer>

```

Database connection page:

```
<?php
$con = mysqli_connect("localhost","root","","logindetails") or die(mysqli_error($con));
session_start();
?>
```

Various cities pages:

delhi.php

```
<?php
include 'common.php';
?>
<!DOCTYPE html>
<head>
    <link rel="stylesheet" href="https://maxcdn.bootstrapcdn.com/bootstrap/3.3.7/css/bootstrap.min.css" >
    <!--jQuery library-->
    <script src="https://ajax.googleapis.com/ajax/libs/jquery/1.12.4/jquery.min.js"></script>
    <!--Latest compiled and minified JavaScript-->
    <script src="https://maxcdn.bootstrapcdn.com/bootstrap/3.3.7/js/bootstrap.min.js"></script>
    <title>Delhi</title>
    <link rel="stylesheet" href="./style.css" type="text/css">
</head>
<body>
<?php
include 'header.php';
?>
<br><br><br><br>
<div class="container">
    <div class="jumbotron">
        <h1>Delhi</h1>
        <p>Dildaar Dilli!</p>
    </div>
</div>
<div class="container">
    <div class="row">
        <div class="col-sm-6">
            <div class="thumbnail">
                <b><h2><center>Trip to Agra</center></h2></b>
```

```

        
        <p style="float:right"><b><h4>Make a tour to Agra easy and
stress-free with round-trip private
transportation and a dedicated guide. Make your own schedule f
or pickup
and drop-
off at your New Delhi hotel; move at your own pace while exploring
the landmarks in Agra. Lunch at a top Agra restaurant and entr
y fees to sites
visited are included in the tour price.</h4></b></p>
    </div>
</div>
<div class="col-sm-6">
    <div class="thumbnail">
        <b><h2><center>Trip to Red Fort</center></h2></b>
        
        <p style="float:right"><b><h4>The Red Fort is a historic f
ort in the
city of Delhi (in Old Delhi) in India that served as t
he main
residence of the Mughal Emperors. Emperor Shah Jahan c
ommissioned
construction of the Red Fort on 12 May 1638, when he d
ecided to
shift his capital from Agra to Delhi. Originally red a
nd white,
its design is credited to architect Ustad Ahmad Lahori
, who also
constructed the Taj Mahal. It was constructed between
May 1639 and
April 1648.</h4></b></p>
    </div>
</div>
</div>
<div class="row">
    <div class="col-sm-6">
        <div class="thumbnail">
            <b><h2><center>Trip to Raj Ghat</center></h2></b>
            
            <p style="float:right"><b><h4>Raj Ghat is a memorial dedic
ated to
Mahatma Gandhi in Delhi, India. Originally it was the
name of a
historic ghat of Old Delhi (Shahjahanabad). Close to i
t, and

```

```

        east of Daryaganj was Raj Ghat Gate of the walled city
, opening
        at Raj Ghat to the west bank of the Yamuna River.Later
the memorial
        area was also called Raj Ghat. </h4></b></p>
    </div>
</div>
<div class="col-sm-6">
    <div class="thumbnail">
        <b><h2><center>Trip to Akshardham</center></h2></b>
        
        <p style="float:right"><b><h4>'Akshardham' means the divin
e abode of God.
        It is hailed as an eternal place of devotion, purity
and peace.
        Swaminarayan Akshardham at New Delhi is a Mandir – an
        abode of God,
        a Hindu house of worship, and a spiritual and cultur
al campus
        dedicated to devotion, learning and harmony. Timeles
s Hindu spiritual
        messages, vibrant devotional traditions and ancient
architecture all
        are echoed in its art and architecture.</h4></b></p>
    </div>
</div>
</div>
</div>
<?php
include 'footer.php';
?>
</body>
</html>

```

goa.php

```

<?php
include 'common.php';
?>
<!DOCTYPE html>
<head>
    <link rel="stylesheet" href="https://maxcdn.bootstrapcdn.com/bootstrap/3.3
.7/css/bootstrap.min.css" >
    <!--jQuery library-->
    <script src="https://ajax.googleapis.com/ajax/libs/jquery/1.12.4/jquery.mi
n.js"></script>

```

```

    <!--Latest compiled and minified JavaScript-->
    <script src="https://maxcdn.bootstrapcdn.com/bootstrap/3.3.7/js/bootstrap.
min.js"></script>
    <title>Goa</title>
    <link rel="stylesheet" href="./style.css" type="text/css">

</head>
<body>
<?php
include 'header.php';
?>
<br><br><br><br>
<div class="container">
    <div class="jumbotron">
        <h1>Goa</h1>
        <p>Earth's Paradise!</p>
    </div>
</div>
<div class="container">
    <div class="row">
        <div class="col-sm-6">
            <div class="thumbnail">
                <b><h2><center>Beaches</center></h2></b>
                
                <p style="float:right"><b><h4>Goa has some of the most bea
utiful beaches of India, these beaches cover about 125 kilometres (78 mi) of i
ts coastline. Some of the most beautiful ones among them are Calangute beach, P
alolem beach, Baga beach and Anjuna beach.</h4></b></p>
            </div>
        </div>
        <div class="col-sm-6">
            <div class="thumbnail">
                <b><h2><center>Museums</center></h2></b>
                
                <p style="float:right"><b><h4>Goa is known for it's rich c
ultural heritage and one can witness this by visiting various museums situated
across Goa. The famous ones among these are The Goa state museum, Naval aviat
ion museum, Goa science centre and Museum of christian art
                </h4></b></p>
            </div>
        </div>
    </div>
    <div class="row">
        <div class="col-sm-6">
            <div class="thumbnail">
                <b><h2><center>Churches</center></h2></b>

```

```

        
        <p style="float:right"><b><h4>Goa has some of the most mes
merizing churches which have great heritage values attached to them. Some of t
hes churches are more than a century old. These churches not only account for
the religious importance but archaeological importance as well. Some of themust
visit churches of Goa are Basilica of Bom Jesus, Se Cathedral, St. Cajetan Ch
urch and Chapel of St. Catherine</h4></b></p>
    </div>
</div>
<div class="col-sm-6">
    <div class="thumbnail">
        <b><h2><center>Waterfalls</center></h2></b>
        
        <p style="float:right"><b><h4>When it comes to some hidden
beauty sites, Goa has them in abundance. The untouched natural sites of Goa a
re so serene that they seem to be places from fairytales. Some of the waterfal
ls that are must visit are Dudhsagar Falls, Arvalem Falls, Kuske falls, and Ke
sarval Falls</h4></b></p>
    </div>
</div>
</div>
</div>
<?php
include 'footer.php';
?>
</body>
</html>

```

manali.php

```

<?php
include 'common.php';
?>
<!DOCTYPE html>
<head>
    <link rel="stylesheet" href="https://maxcdn.bootstrapcdn.com/bootstrap/3.3
.7/css/bootstrap.min.css" >
    <!--jQuery library-->
    <script src="https://ajax.googleapis.com/ajax/libs/jquery/1.12.4/jquery.mi
n.js"></script>
    <!--Latest compiled and minified JavaScript-->
    <script src="https://maxcdn.bootstrapcdn.com/bootstrap/3.3.7/js/bootstrap.
min.js"></script>
    <title>Manali</title>
    <link rel="stylesheet" href="./style.css" type="text/css">

```

```

</head>
<body>
<?php
include 'header.php';
?>
<br><br><br><br>
<div class="container">
    <div class="jumbotron">
        <h1>Manali</h1>
        <p>Lover's Paradise - India's Honeymoon capital
    </p>
    </div>
</div>
<div class="container">
    <div class="row">
        <div class="col-sm-6">
            <div class="thumbnail">
                <b><h2><center>Solang Valley</center></h2></b>
                
                <p style="float:right"><b><h4>When heading to Manali for a
                vacation, two absolutely essential destinations in the itinerary are Rohtang
                and Solang Valley. 14 kilometres to the north west of the main town of Manali,
                Solang Valley is one of the most popular tourist destinations in Himachal Pra
                desh. Situated on the way to Rohtang from Manali, every year the valley welcom
                es tourists in huge numbers. A favourite for adventure enthusiasts, parachutin
                g to paragliding, horse riding to driving mini-
                open jeeps specially available for tourists of all age groups, Solang Valley h
                as it all.</h4></b></p>
            </div>
        </div>
        <div class="col-sm-6">
            <div class="thumbnail">
                <b><h2><center>Rohtang Pass</center></h2></b>
                
                <p style="float:right"><b><h4>Located at a distance of jus
                t 51 kilometres from Manali, Rohtang Pass can be reached only by road. The pas
                s is located at a massive height of 3978 metres on Manali- Keylong road. When
                planning a trip to Manali, a day off to the vista point of Rohtang Pass is the
                ultimate and almost essential attraction of the itinerary. An experience of th
                e snow can never be complete without a sledge ride, which involves sliding thr
                ough the snow in a wooden toboggan. Another thrilling activity that can be pur
                sued at Rohtang Pass would be mountain biking where you ride your mountain bik
                es off the regular course and into the lesser taken routes.
            </h4></b></p>
            </div>
        </div>
    </div>
</div>

```

```

        </div>
    </div>
    <div class="row">
        <div class="col-sm-6">
            <div class="thumbnail">
                <b><h2><center>Adventure Activities</center></h2></b>
                
                <p style="float:right"><b><h4>Manali is the hub of adventu
re activities in Himachal Pradesh. From white river rafting to trekking opport
unities to zorbing to horse-
riding to skiing to paragliding, Manali has everything to offer.The hillside t
own of Manali is famous for paragliding. At 2050 metres above sea level, it is
an ultimate location for the sport, with its beautiful green valleys, stark b
lue skies, and snow-capped mountain peaks.</h4></b></p>
            </div>
        </div>
        <div class="col-sm-6">
            <div class="thumbnail">
                <b><h2><center>Beas Kund Trek</center></h2></b>
                
                <p style="float:right"><b><h4>Other than being famous a to
urist destination, Manali is also the way to one of the most undertaken treks
- the Beas Kund Trek. This trek is a perfect weekend getaway plan which takes
you away from the hustle and bustle of the city life. Get a chance to feast yo
ur eyes on the outstanding views of Pir Pinjal mountain ranges over the Beas r
iver, let your soul get wooed by the spectacular meadows of Dhundi and Bakarth
ach and finally, the glacial lake at Beas Kund which is worth all the hiking.<
/h4></b></p>
            </div>
        </div>
    </div>
</div>
<?php
include 'footer.php';
?>
</body>
</html>

```

Hyderabad.php

```

<?php
include 'common.php';
?>
<!DOCTYPE html>
<head>

```



```

    <link rel="stylesheet" href="https://maxcdn.bootstrapcdn.com/bootstrap/3.3.7/css/bootstrap.min.css" >
    <!--jQuery library-->
    <script src="https://ajax.googleapis.com/ajax/libs/jquery/1.12.4/jquery.min.js"></script>
    <!--Latest compiled and minified JavaScript-->
    <script src="https://maxcdn.bootstrapcdn.com/bootstrap/3.3.7/js/bootstrap.min.js"></script>
    <title>Hyderabad</title>
    <link rel="stylesheet" href="./style.css" type="text/css">

</head>
<body>
<?php
include 'header.php';
?>
<br><br><br><br>
<div class="container">
    <div class="jumbotron">
        <h1>Hyderabad</h1>
        <p>The City of Nizams
    </p>
    </div>
</div>
<div class="container">
    <div class="row">
        <div class="col-sm-6">
            <div class="thumbnail">
                <b><h2><center>Charminar</center></h2></b>
                
                <p style="float:right"><b><h4>An identifying feature of the city, Charminar is the most prominent landmark located right in the heart of Hyderabad. The monument was erected by Quli Qutub Shah to signify the founding of Hyderabad. Charminar certainly manages to hold the gaze. It is also famous for the market that sprawls around it and is called 'Laad' or 'Chudi' Bazaar.
            </h4></b></p>
            </div>
        </div>
        <div class="col-sm-6">
            <div class="thumbnail">
                <b><h2><center>Ramoji Film City</center></h2></b>
                
                <p style="float:right"><b><h4>A place that is perfect for all the lovers of cinema and Bollywood! Set up by Ramoji Rao, the head of Ramoji group in 1991, Ramoji Film City is a spectacular getaway a little outside the city of Hyderabad. It is spread over 2500 acres and has been certified as t

```

he World's largest Film Studio Complex by the Guinness Book of World Records. Ramoji Film City can accommodate 20 film units at one go and has various shooting locations including London Street, Hollywood signage, Japanese gardens, airport, hospital, landscapes and buildings as well as laboratories.

</h4></p>

</div>

</div>

</div>

<div class="row">

<div class="col-sm-6">

<div class="thumbnail">

<h2><center>Golconda Fort</center></h2>

<p style="float:right"><h4>Situating in the Western part of the beautiful city of Hyderabad, Golconda Fort is one of the region's best -

preserved monuments. The construction of this fort was completed in the 1600s and it is reputed for being the area where once, the mighty Koh-I-Noor diamond was stored. It is said that if you clap your hands at the bottom of the fort, the echoes of it can be heard right to the top! The architecture, the legends, the history, and the mystery of Golconda Fort add to its allure and make it one of the must-visit places in Hyderabad.</h4></p>

</div>

</div>

<div class="col-sm-6">

<div class="thumbnail">

<h2><center>Hussain Sagar Lake</center></h2>

<p style="float:right"><h4>Renowned as Asia's largest artificial lake, Hussain Sagar Lake is one of the most popular tourist attractions located in Hyderabad. The lake itself was commissioned by Ibrahim Quli Qutub Shah in 1563 and is renowned for its monolith of Lord Buddha that stands right in its centre. Incidentally, this monolith structure is the tallest of its kind in the world! Hussain Sagar lake is also Called Tank Bund and lies on a tributary of River Musi. The attraction also has 3 km long dam wall and connects the twin cities of Hyderabad and Secunderabad.</h4></p>

</div>

</div>

</div>

</div>

<?php

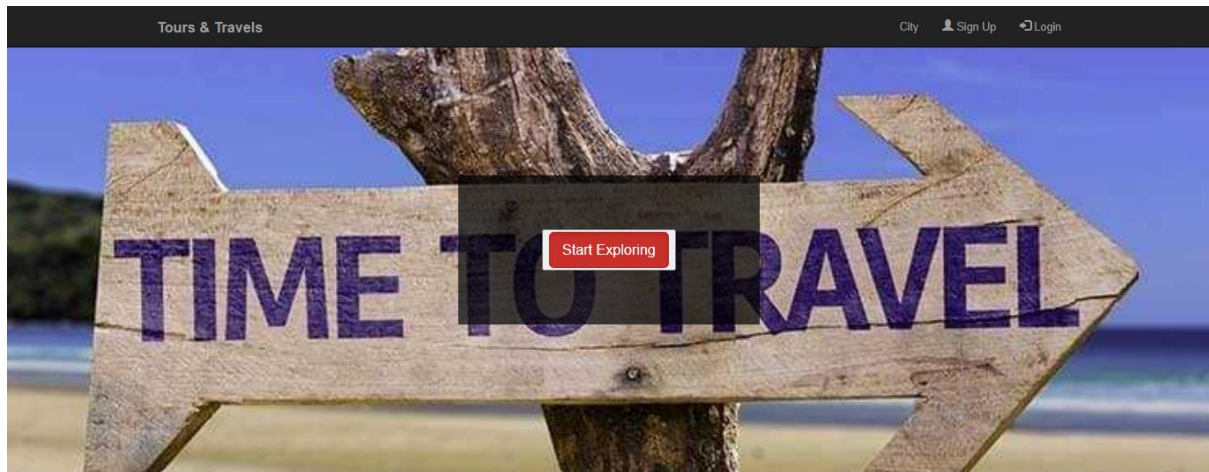
include 'footer.php';

?>

</body>

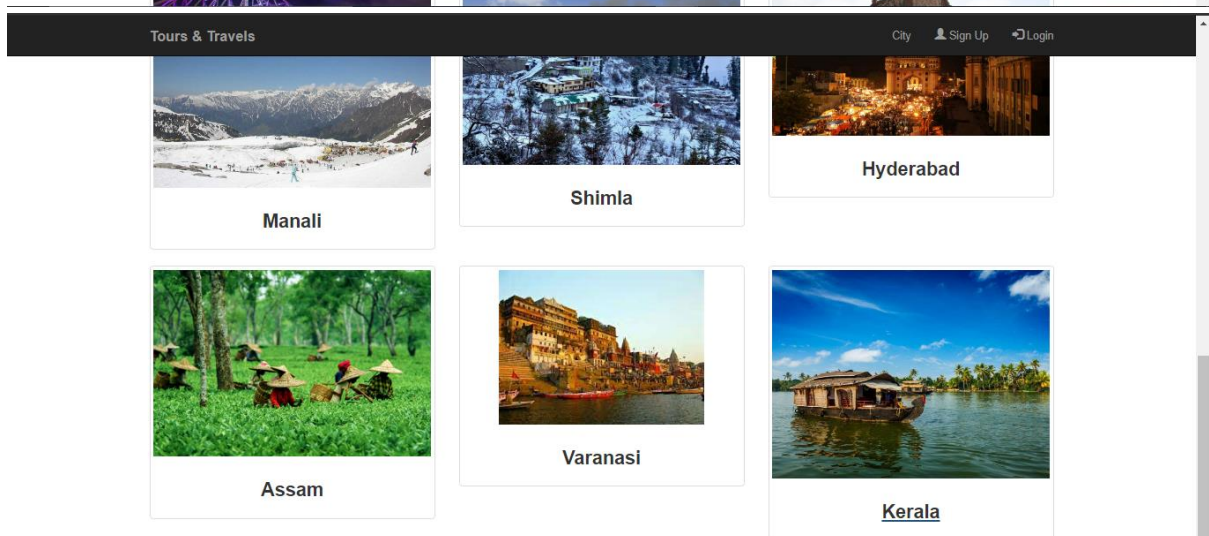
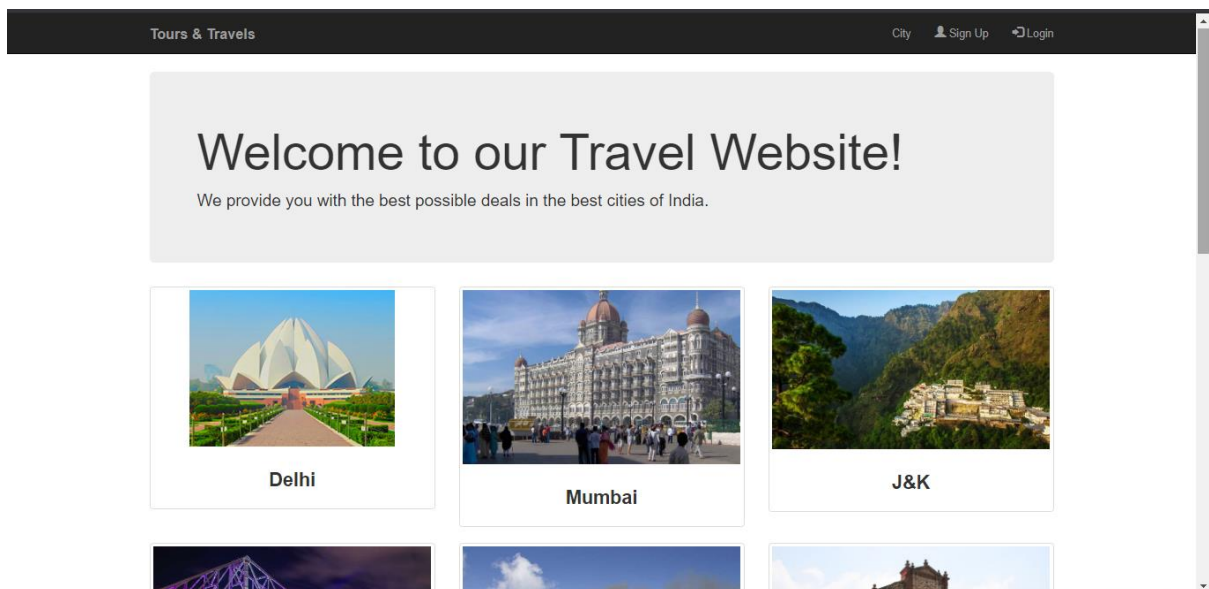
</html>

Screenshots



A Web Project Created by: Anubhav,Mukund,Yashwant

Copyright © Tours & travels. All Rights Reserved | Contact Us: +91900000000



Copyright © Tours & travels. All Rights Reserved | Contact Us: +91900000000

Delhi

Dildaar Dilli!

Trip to Agra



Trip to Red Fort



The Red Fort is a historic fort in the city of Delhi (in Old Delhi) in India that served as the main residence of the Mughal

Agra Red Fort and entry fees to sites visited are included in the tour price.

constructed the Taj Mahal. It was constructed between May 1639 and April 1648.

Trip to Raj Ghat



Raj Ghat is a memorial dedicated to Mahatma Gandhi in Delhi, India. Originally it was the name of a historic ghat of Old Delhi (Shahjahanabad). Close to it, and east of Daryaganj was Raj Ghat Gate of the walled city, opening at Raj Ghat to the west bank of the Yamuna River. Later the memorial area was also called Raj Ghat.

Trip to Akshardham



'Akshardham' means the divine abode of God. It is hailed as an eternal place of devotion, purity and peace. Swaminarayan Akshardham at New Delhi is a Mandir – an abode of God, a Hindu house of worship, and a spiritual and cultural campus dedicated to devotion, learning and harmony. Timeless Hindu spiritual messages, vibrant devotional traditions and ancient architecture all are echoed in its art and architecture.

Kolkata

The City of Joy!

Chandannagar



Digha



Beach town situated on the shores of Bay of Bengal, Digha is a

Sundarbans



Known for hosting the biggest mangrove forests in the world, Sundarbans National Park is located in West Bengal, India. It is also a Tiger Reserve and a Biosphere reserve that provides a complete nature's circle to the tourist right from 'Royal Bengal tigers' to roaring rivers and beautiful estuaries. Sundarbans National Park is a part of Sundarban delta that is covered with Mangrove Forest and the largest population of the Bengal Tigers. It is a UNESCO world heritage site with a large variety of birds and reptiles including salt-water crocodile.

Howrah Bridge



An iconic landmark of Kolkata, Howrah Bridge is a massive steel bridge constructed over the Hooghly River. It is considered to be among the longest cantilever bridges in the world. Also known as Rabindra Setu, it connects Howrah and Kolkata. It carries daily traffic of over 100,000 vehicles and countless pedestrians and is as historic as it is grand. The opulence of the bridge, however, comes alive in the night time as it is all lit up. You can also take a ferry ride as it runs between Kolkata and Howrah, from the launch ghat. The view of the city from the ferry, especially in the night, is priceless, to say the least.

Darjeeling

Queen of The Himalayas!

Darjeeling Himalayan Railway



Tiger Hill



Batasia Loop



Perhaps one of the most picturesque train routes in all of Darjeeling, the Batasia Loop is a lush green toy train pathway that is meant to minimise the elevation of the Darjeeling Himalayan Railway. The unique design of this magnificent attraction allows the track to wrap around itself through a hilltop tunnel. One of the most enchanting aspects of the Batasia Loop is its unmatched natural beauty which is a wonderful sight to behold. Located on Hill Cart Road (NH 55), you can enjoy a panoramic view of the Darjeeling in all its verdant glory.

Nightingale Park



Located in the mesmerising hill station of Darjeeling, the Nightingale Park is a public park area frequented by the tourists and locals to relish gorgeous views of the Kanchenjunga ranges. It serves as an ideal place to unwind and recharge amidst lush greenery and soothing winds. Since the Nightingale Park is at a slight elevated terrain, you need to climb a few steps to reach the entry to this green haven. The park was closed for renovation for about four years and has reopened for the public since 2011. There is a giant statue of Lord Shiva, a musical fountain along with the great scenery.

Goa

Earth's Paradise!

Beaches



Museums




Some of the most beautiful ones among them are Calangute beach, Palolem beach, Baga beach and Anjuna beach.

Churches



Goa has some of the most mesmerizing churches which have great heritage values attached to them. Some of these churches are more than a century old. These churches not only account for the religious importance but archaeological importance as well. Some of the must visit churches of Goa are Basilica of Bom Jesus, Se Cathedral, St. Cajetan Church and Chapel of St. Catherine

Waterfalls



Manali

Lover's Paradise - India's Honeymoon capital

Solang Valley



Rohtang Pass



lesser taken routes.

Adventure Activities



Manali is the hub of adventure activities in Himachal Pradesh. From white river rafting to trekking opportunities to zorbing to horse-riding to skiing to paragliding, Manali has everything to offer. The hillside town of Manali is famous for paragliding. At 2050 metres above sea level, it is an ultimate location for the sport, with its beautiful green valleys, stark blue skies, and snow-capped mountain peaks.

Beas Kund Trek



Other than being famous a tourist destination, Manali is also the way to one of the most undertaken treks - the Beas Kund Trek. This trek is a perfect weekend getaway plan which takes you away from the hustle and bustle of the city life. Get a chance to feast your eyes on the outstanding views of Pir Pinjal mountain ranges over the Beas river, let your soul get wooed by the spectacular meadows of Dhundi and Bakarhach and finally, the glacial lake at Beas Kund which is worth all the hiking.

Shimla

The Hill-Station with Rich Colonial History

The Ridge



Kufri



While in Shimla, visit its colder, higher and less crowded

Rhododendron trees.

Tattapani



A popular tourist destination in Himachal Pradesh, Tattapani is a quaint village located 60 kms away from Shimla. Situated on the banks of river Sutlej, it treasures several attractions lying amid nature in its best form. It is famous for its Hot sulphur spring that is believed to have curative properties for health ailments like stress, joint pain, fatigue and other skin diseases.

Kalka Shimla Toy Train



The Kalka to Shimla route is best travelled by way of the toy train that runs on a narrow-gauge track and is known for its dramatic views of the hills and surrounding villages. The historic Kalka Shimla Toy train is part of the UNESCO World Heritage List and takes individuals on a ride amongst vast green hills and deodar and pine forests.

Hyderabad

The City of Nizams

Charminar



An identifying feature of the city, Charminar is the most prominent landmark located right in the heart of Hyderabad.

Ramoji Film City



A place that is perfect for all the lovers of cinema and Bollywood! Set up by Ramoji Rao, the head of Ramoji group in

Golconda Fort



Situated in the Western part of the beautiful city of Hyderabad, Golconda Fort is one of the region's best-preserved monuments. The construction of this fort was completed in the 1600s and it is reputed for being the area where once, the mighty Koh-I-Noor diamond was stored. It is said that if you clap your hands at the bottom of the fort, the echoes of it can be heard right to the top! The architecture, the legends, the history, and the mystery of Golconda Fort add to its allure and make it one of the must-visit places in Hyderabad.

Hussain Sagar Lake



Renowned as Asia's largest artificial lake, Hussain Sagar Lake is one of the most popular tourist attractions located in Hyderabad. The lake itself was commissioned by Ibrahim Quli Qutub Shah in 1563 and is renowned for its monolith of Lord Buddha that stands right in its centre. Incidentally, this monolith structure is the tallest of its kind in the world! Hussain Sagar lake is also Called Tank Bund and lies on a tributary of River Musi. The attraction also has 3 km long dam wall and connects the twin cities of Hyderabad and Secunderabad.

Assam

Awesome Assam

Trip to Kaziranga National Park



All those who have thought Indian one-horned rhinoceros only existed in Jurassic-era, then a trip to Kaziranga is a must for them. One of the most sought after wildlife holiday destinations

Trip to Majuli



Mājuli or Majoli is a river island in the Brahmaputra River, Assam and in 2016 it became the first island to be made a

Trip to Guwahati



Guwahati is the largest city in the Indian state of Assam and also the largest metropolis in northeastern India. A major riverine port city along with hills, and one of the fastest growing cities in India, Guwahati is situated on the south bank of the Brahmaputra. It is called the 'Gateway to North East India'.

Trip to Mayong



Mayong (or Mayang) is a village in Morigaon district, Assam, India. It lies on the bank of the river Brahmaputra, approximately 40 km (25 mi) from the city of Guwahati. Once considered the cradle of black magic in India, Mayong is a tourist attraction because of its history.

Varanasi

Enlightenment, and the death that comes before it, is the primary business of Varanasi

Trip to Dashashwamedh Ghat




Trip to Assi Ghat



Assi Ghat is the southernmost ghat in Varanasi. To most visitors to Varanasi, it is known for being a place where long-

Trip to Ganges

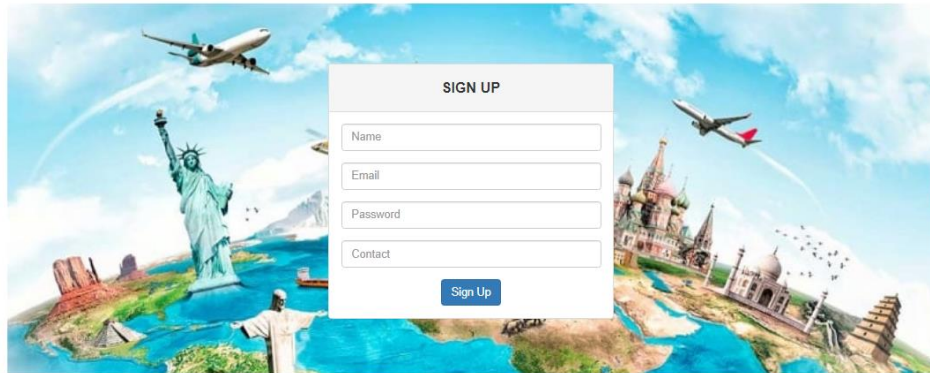


The Ganges or Ganga is a trans-boundary river of Asia which flows through India and Bangladesh. The 2,704 km (1,680 mi) river originates from the Gangotri Glacier of western Himalayas in the Indian state of Uttarakhand, and flows south and east through the Gangetic Plain of India and Bangladesh, eventually emptying into the Bay of Bengal.

Trip to Kashi Vishwanath Temple



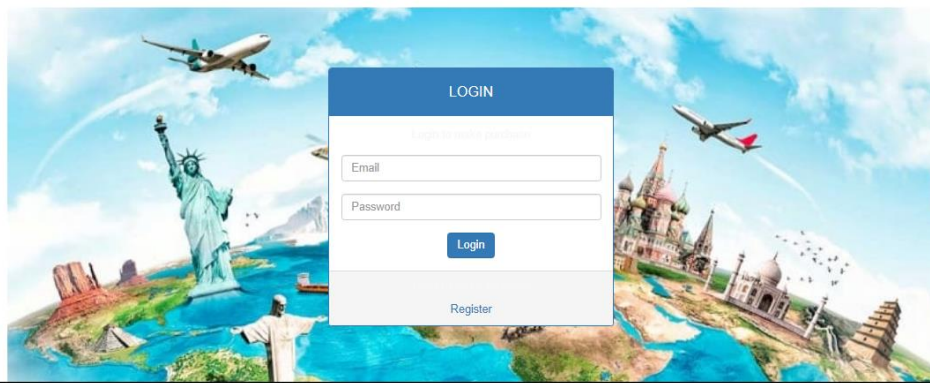
Kashi Vishwanath Temple is one of the most famous Hindu temples dedicated to Lord Shiva. It is located in Vishwanath Gali[1] of Varanasi, Uttar Pradesh, India. The Temple stands on the western bank of the holy river Ganga, and is one of the twelve Jyotirlingas, the holiest of Shiva Temples. The main deity is known by the names Shri Vishwanath and Vishweshwara (IAST: Vishveshvara) literally meaning Lord of the Universe.



SIGN UP

[Sign Up](#)

Copyright © Tours & travels. All Rights Reserved | Contact Us: +919000000000



LOGIN

[Forgot your password?](#)

[Login](#)
[Register](#)

Copyright © Tours & travels. All Rights Reserved | Contact Us: +919000000000

Conclusion & Future Work

The idea for this project was to build a website which enables the users who visit the website to surf through various Indian cities and decide upon their preferred holiday destination. The project also had login and signup features so that each user can have their own personalised experience of the website. The website is made very user friendly to ease the navigation for the users and give the website a unique touch.

As there are multiple other sites that work in the same domain, we have tried to go for the more niche cities and location in an attempt to try and bring out the unknown and unseen beauty that India beholds.

As for the future works, we plan on adding more cities and locations to the website as well various other features like visitors' reviews and panoramic cityscapes.

Also, we plan to make the website even more appealing aesthetically and make the website smoother to run. After which the website will be ready to launch on internet and be available to audience worldwide to use.

References

<https://www.w3schools.com/>

<https://tourism.gov.in/>

<https://www.incredibleindia.org/>

[https://en.wikipedia.org/wiki/Tourism in India](https://en.wikipedia.org/wiki/Tourism_in_India)

<https://www.holidify.com/>

<https://www.shutterstock.com/search/india+city>