

# Uber



## Overall



## Vehicle Type



## Revenue



## Cancellation



## Ratings

### Date

01-06-2025

30-06-2025

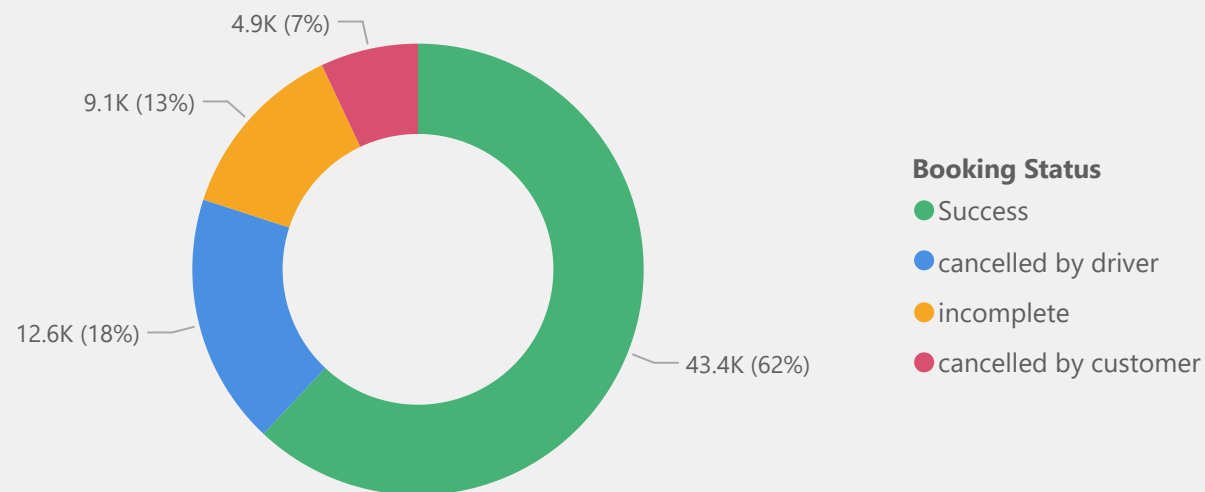
### Total Successful Bookings

43399

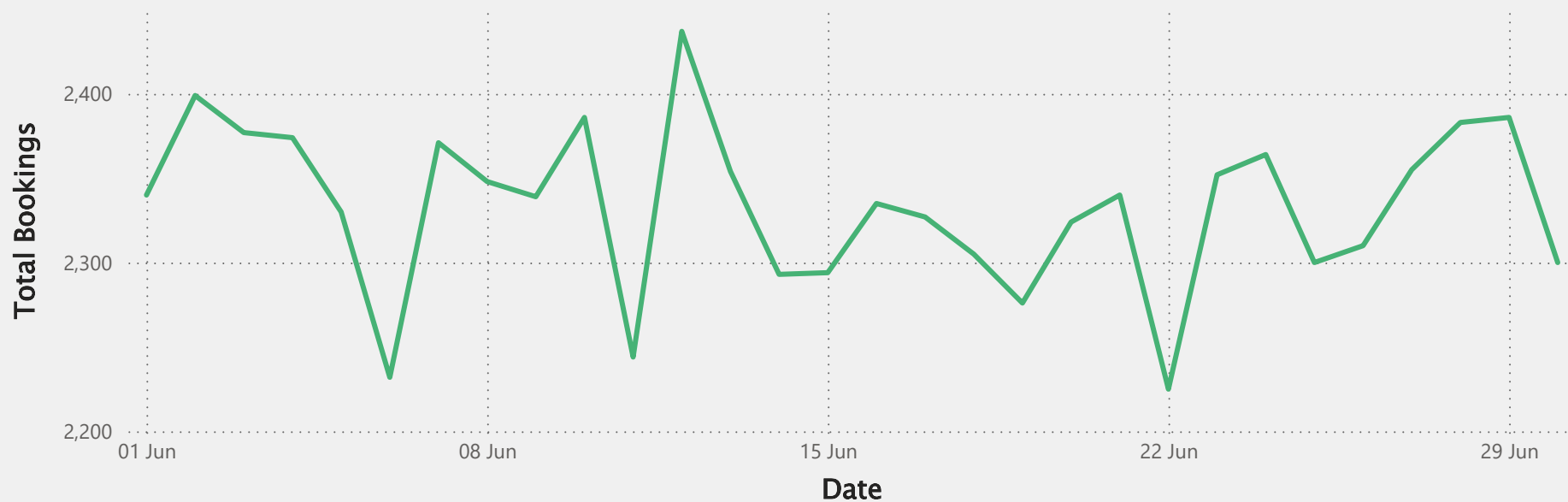
### Total Booking Value

6.39M

### Booking Status Breakdown



### Ride Volume Over Time



# Uber



Overall



Vehicle Type



Revenue



Cancellation



Ratings



Date

01-06-2025



30-06-2025





Vehicle Type	Total Booking Value	Average Booking Value	Avg. Distance Travelled	Total Distance Travelled
 Prime Sedan	978.84K	158.85	5.90	36.34K
 Prime SUV	1.49M	240.07	6.02	37.49K
 Prime Plus	1.18M	189.86	5.98	37.28K
 Mini	803.84K	130.90	6.09	37.38K
 Auto	746.70K	120.47	6.06	37.55K
 Bike	616.47K	99.45	5.94	36.83K
 E-Bike	564.35K	90.50	6.06	37.77K


# Uber

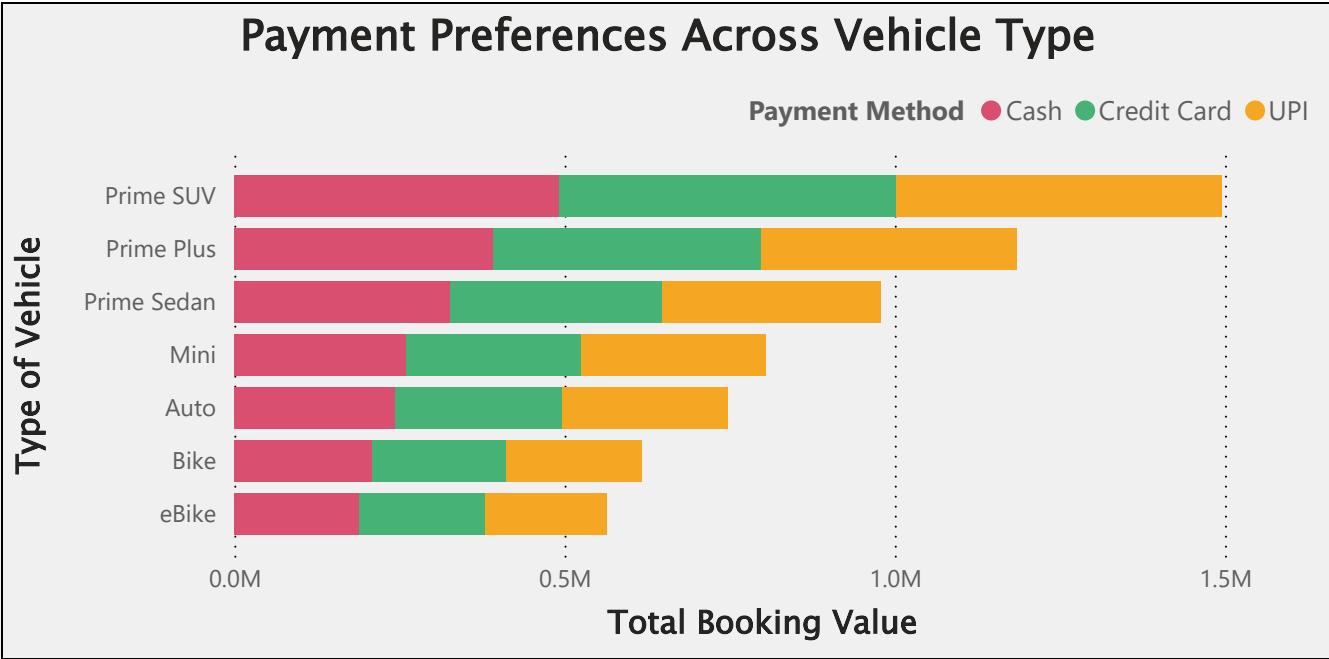
Overall

Vehicle Type

Revenue

Cancellation

Ratings



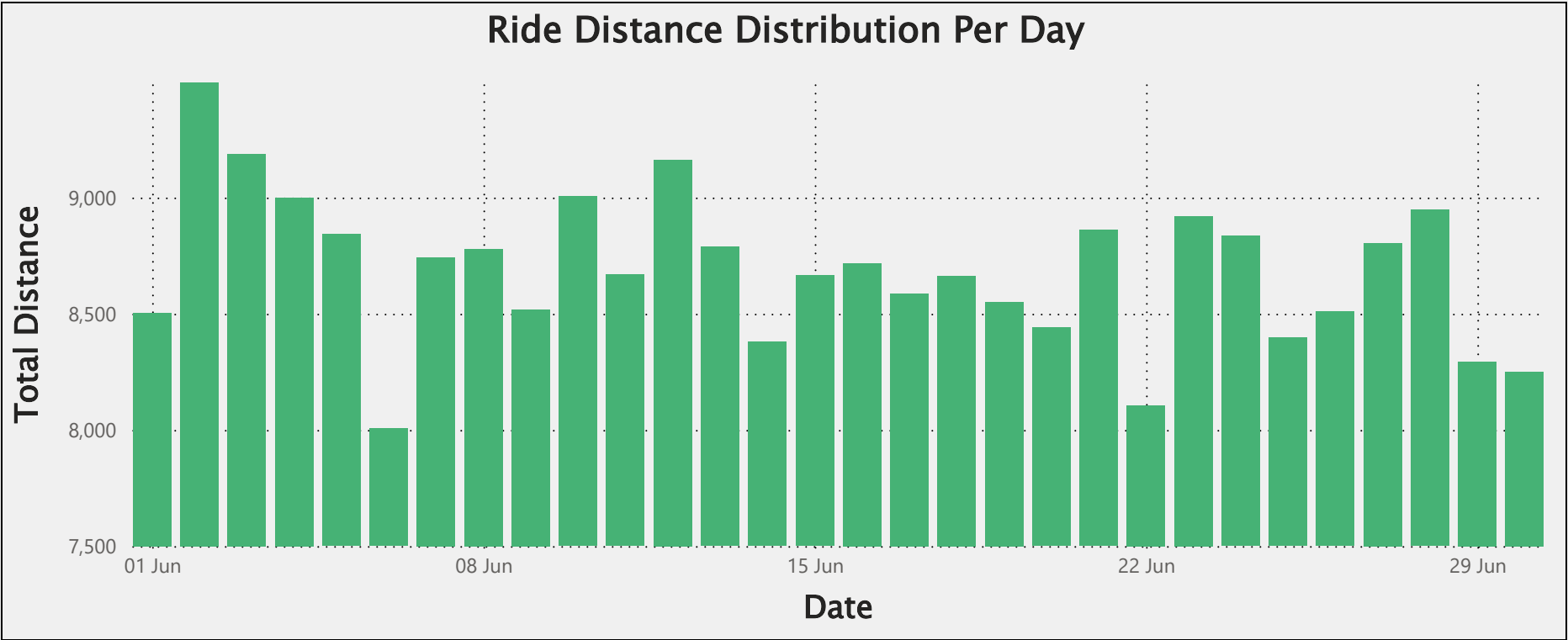
Date

01-06-2025

30-06-2025

### Top 5 Customers

customer_ID	Sum of booking_value
CUST02349	3,764.67
CUST03430	3,597.31
CUST01844	3,349.87
CUST03701	3,200.65
CUST00506	3,054.11
Total	16,966.61



# Uber



Overall



Vehicle Type



Revenue



Cancellation




Ratings

Date

04-06-2025



27-06-2025



Total Bookings

55815

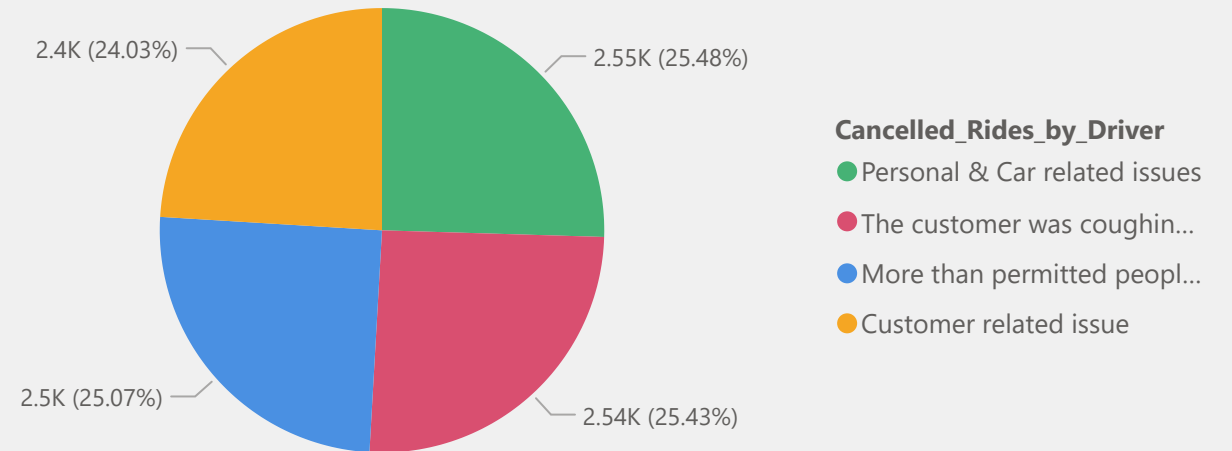
Total Successful Bookings

34655

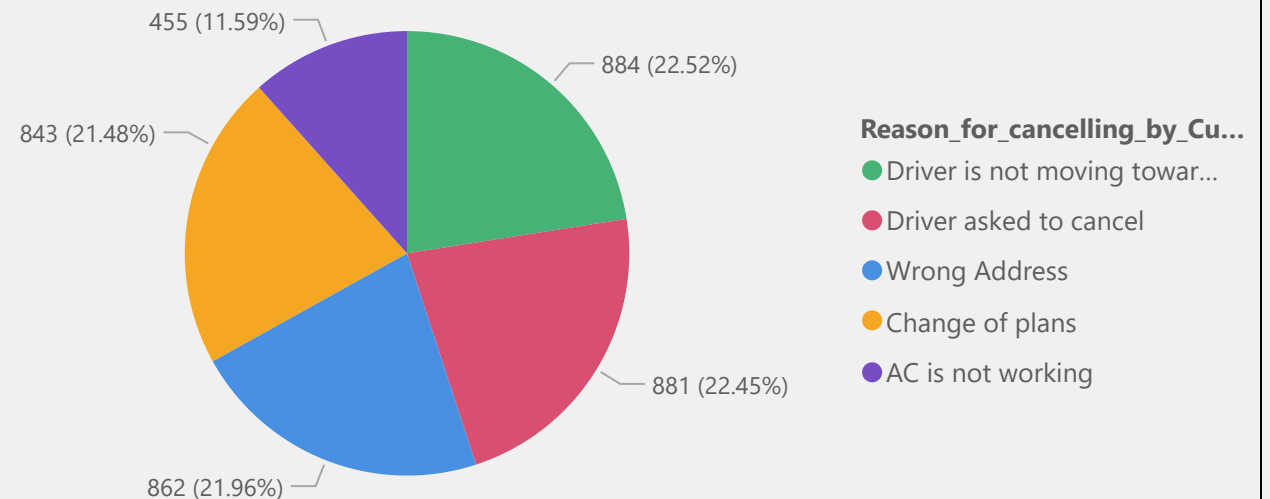
Total Successful Bookings

13915

## Cancelled Rides by Drivers



## Cancelled Rides by Customers



# Uber



Overall



Vehicle Type



Revenue



Cancellation



Ratings

Date







13-06-2025










30-06-2025



## Driver Ratings

 Prime Sedan	 Prime SUV	 Prime Plus	 Mini	 Auto	 Bike	 E-Bike
4.29	4.30	4.29	4.30	4.30	4.30	4.31

## Customer Ratings

 Prime Sedan	 Prime SUV	 Prime Plus	 Mini	 Auto	 Bike	 E-Bike
4.20	4.20	4.21	4.20	4.20	4.19	4.22