

Sales Dashboard | 2024



Sales Dashboard


Customer Dashboard

2024 vs. 2023 ● Highest Month ● Lowest Month

Total Sales

\$746K

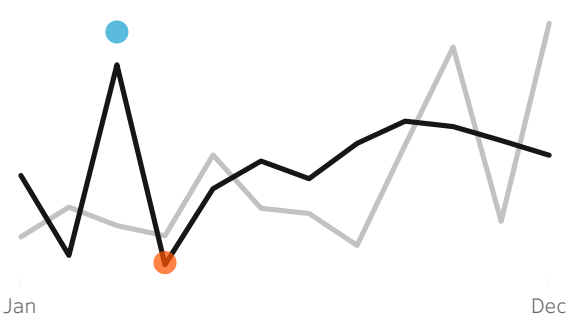
▲ 21.44% vs. py



Total Profit

\$96K

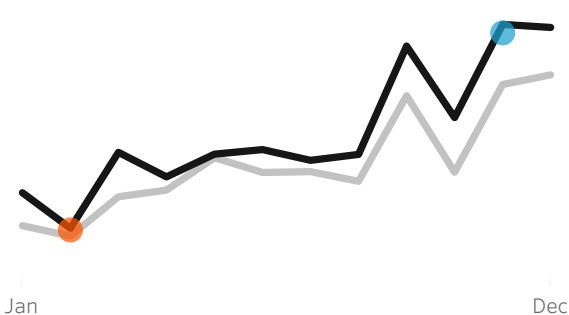
▲ 16.04% vs. PY



Total Quantity

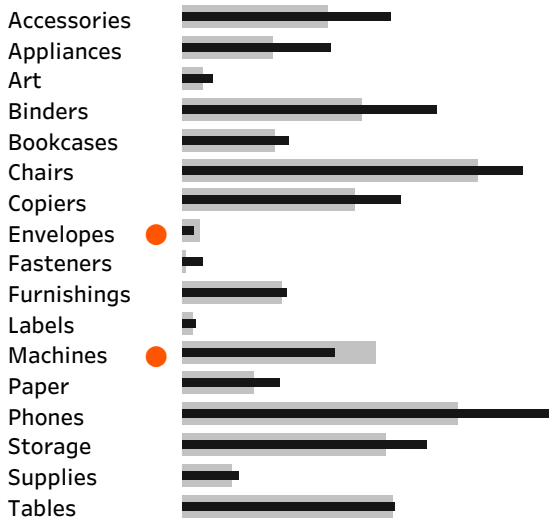
13K

▲ 27.14% vs. PY

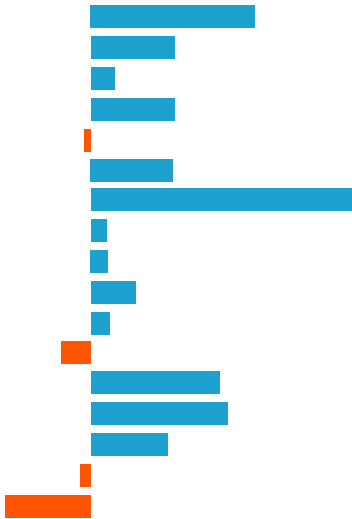


Sales & Profit By Sub-category

2024 Sales vs. 2023 Sales



2024 ● Profit and ● Loss



Sales & Profit By Trends Over Time

2024 ● Above ● Below

