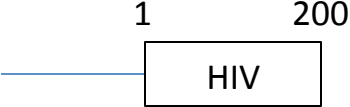
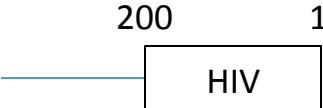
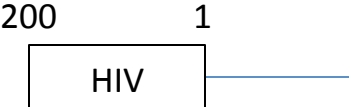
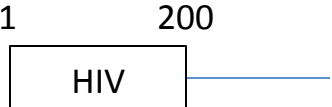


Determination of HIV Insertion Location

	HIV Strand		S/H-M	Insertion Site
	F read	R read		
	+	-	__S/H__M	= 5' end
	-	+	__M__S/H	= 3' end
	-	+	__S/H__M	= 5' end
	+	-	__M__S/H	= 3' end