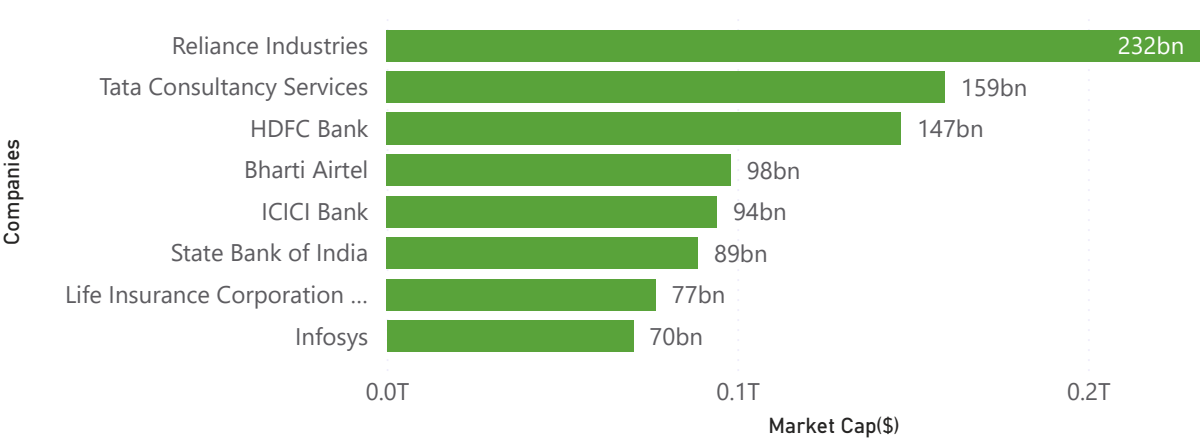


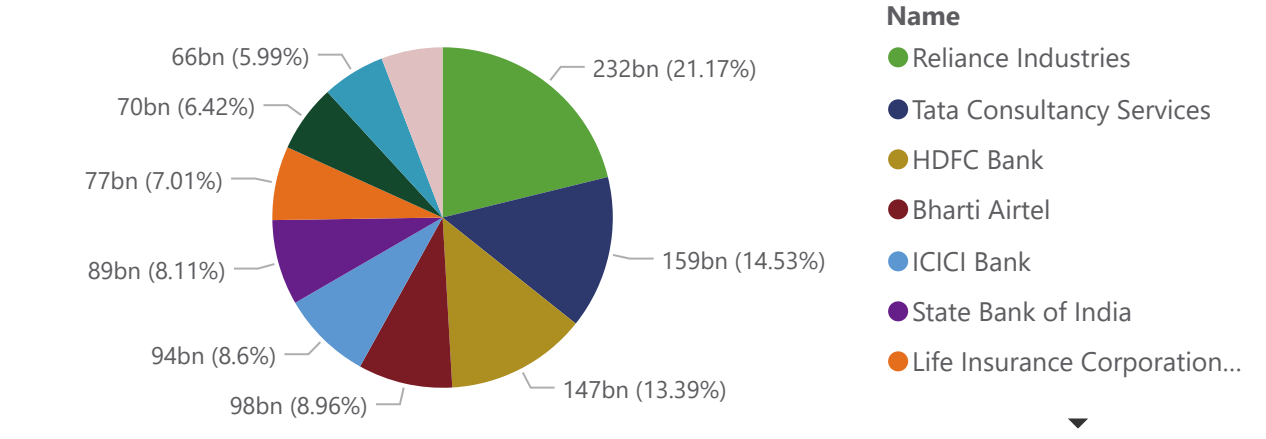
# India's Leading 500 Companies: An Overview

|                     |                    |                   |                 |                           |                 |
|---------------------|--------------------|-------------------|-----------------|---------------------------|-----------------|
| Total Marketcap(\$) | Total Earnings(\$) | Total Revenue(\$) | Total Employees | Average Dividend yield(%) | Total Companies |
| 4.241T              | 239.340...         | 1.670T            | 7.186M          | 0.725                     | 570.000         |

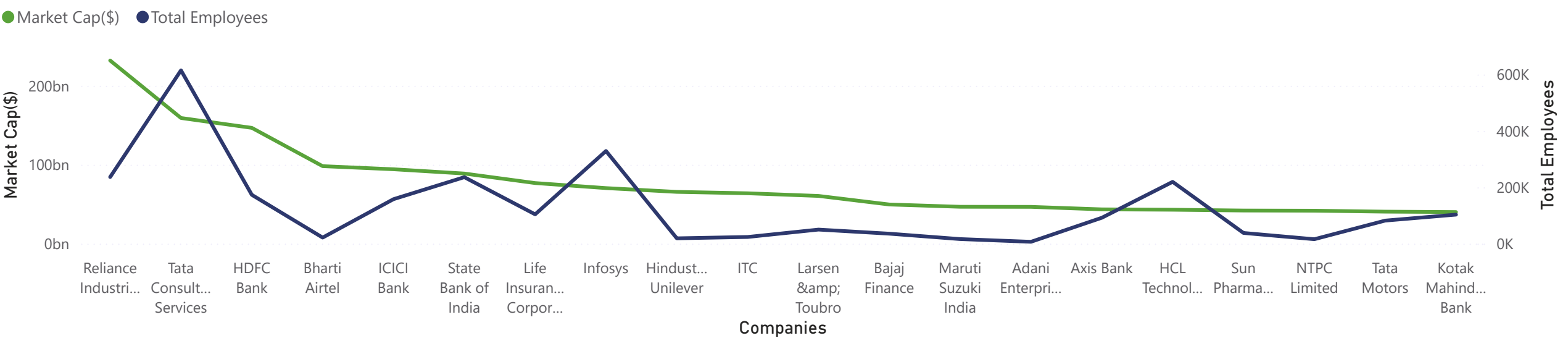
Top 10 Companies by Market Cap (\$)



Company Market Cap Distribution

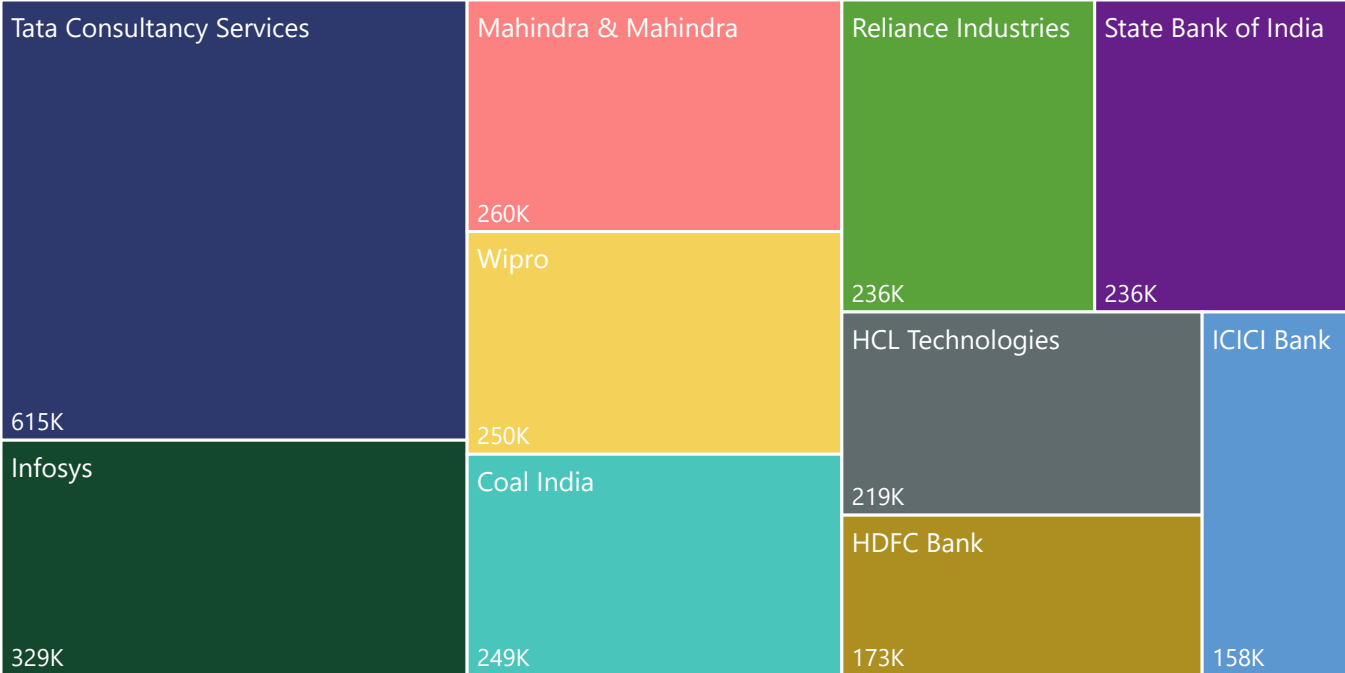


Employee Count and Market Cap Comparison of top 20 Companies



# India's Leading 500 Companies: An Overview

Top 10 Companies with Most Employees



Top Performer By Market Cap

| Company                                   | Market cap(\$) | Revenue(\$)   | No. of Employee |
|---|----------------|---------------|-----------------|
| Reliance Industries                       | 232050450551   | 108626243510  | 2363            |
| Tata Consultancy Services                 | 159225889716   | 29046752308   | 6147            |
| HDFC Bank                                 | 146734940160   | 20391946583   | 1732            |
| Bharti Airtel                             | 98201608202    | 18085655426   | 215             |
| ICICI Bank                                | 94271062016    | 18630505378   | 1577            |
| State Bank of India                       | 88839527321    | 40358477413   | 2358            |
| Life Insurance Corporation of India (LIC) | 76788651895    | 99331064528   | 1040            |
| Total                                     | 4240920162014  | 1670361133721 | 71856           |

Top 10 Companies by Employee count and average share price

| Name                      | Sum of Employees | Average of Price (\$) |
|---------------------------|------------------|-----------------------|
| Tata Consultancy Services | 614795           | 44.01                 |
| Infosys                   | 328764           | 16.75                 |
| Mahindra & Mahindra       | 260000           | 30.05                 |
| Wipro                     | 250000           | 5.15                  |
| Coal India                | 248550           | 5.89                  |
| Reliance Industries       | 236334           | 34.30                 |
| State Bank of India       | 235858           | 9.95                  |
| HCL Technologies          | 219325           | 15.87                 |
| HDFC Bank                 | 173222           | 57.89                 |
| ICICI Bank                | 157799           | 26.74                 |
| Total                     | 2724647          | 24.66                 |

Leading 10 Companies in Dividend Yield (%)

