

Sales order summary

CY MTD Order Amount

1.07M

Filters applied:
transaction_date.autoCalendar.InMTD: 1

CY YTD Order Amount

2.17M

Filters applied:
transaction_date.autoCalendar.Year: 2020

PYTD Order Amount

663.2k

Filters applied:
transaction_date.autoCalendar.Year: 2019

CY Average Discount

29.7%

Filters applied:
transaction_date.autoCalendar.Year: 2020

PY Average Discount

29.6%

Filters applied:
transaction_date.autoCalendar.Year: 2019

State

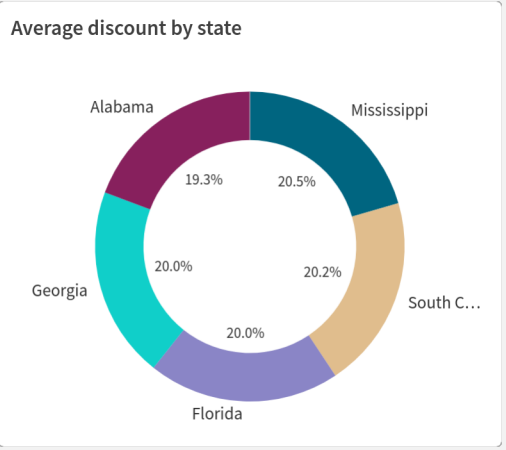
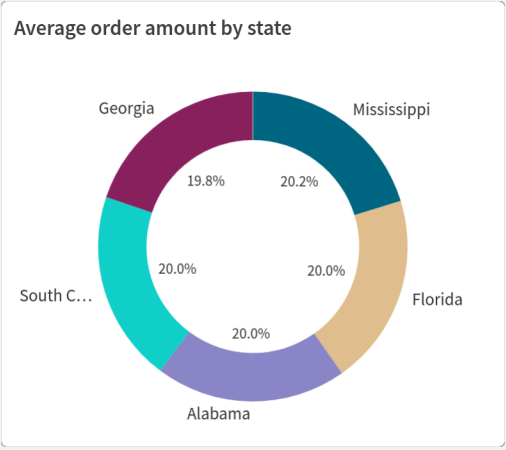
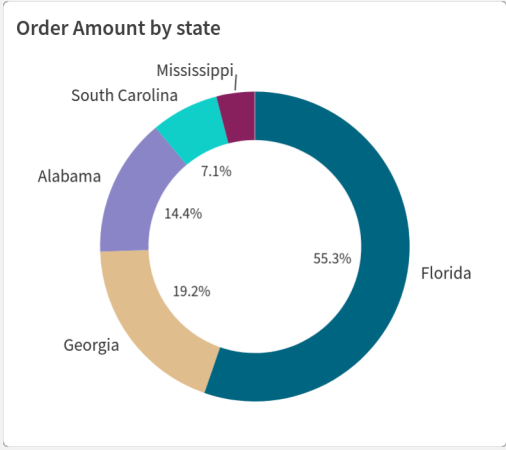
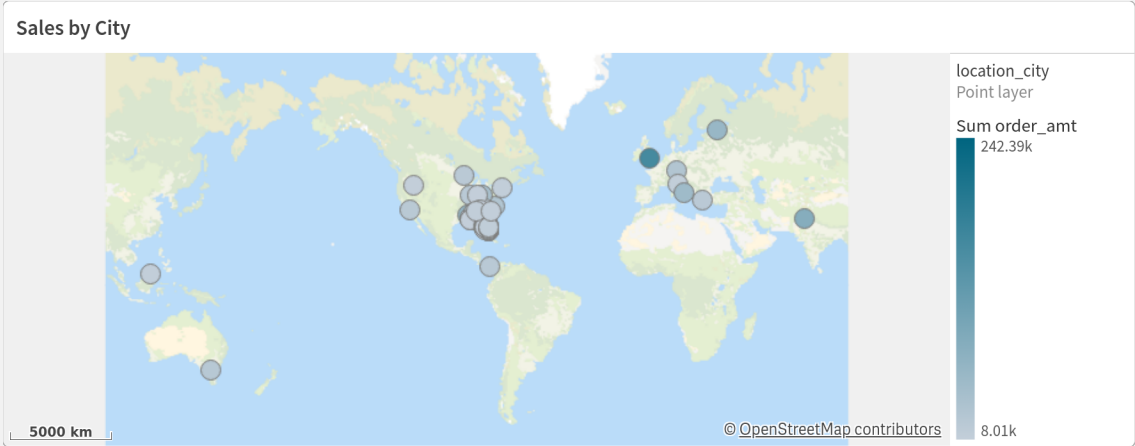
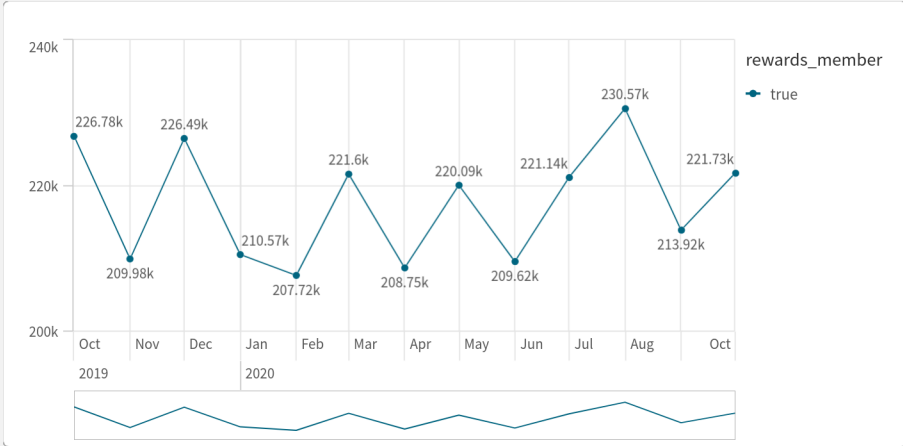
Alabama

Florida

Georgia

Mississippi

South Carolina



Top 5 transaction by State			
Transaction date	State	Order Amount	
1/13/2020	Alabama	2283.26	
3/26/2020	Alabama	2125.3	
7/9/2020	Alabama	2097.67	
8/24/2020	Alabama	2021.17	
9/24/2020	Alabama	2627.77	
6/24/2020	Florida	5808.28	
8/5/2020	Florida	5879.45	
8/11/2020	Florida	5727.1	
8/15/2020	Florida	6412.1	
10/7/2020	Florida	6400.07	
2/19/2020	Georgia	2800.71	
2/20/2020	Georgia	2718.19	
3/21/2020	Georgia	2537.6	