

VACATION  
TRENDS

Gender

☐ Female

☐ Male

Origin Country

All

Destination Co...

All

Destination City

All

Rooms

All

Year

2010

2019

66,535

Total Booking

66,535

Total Customers

\$14.2M

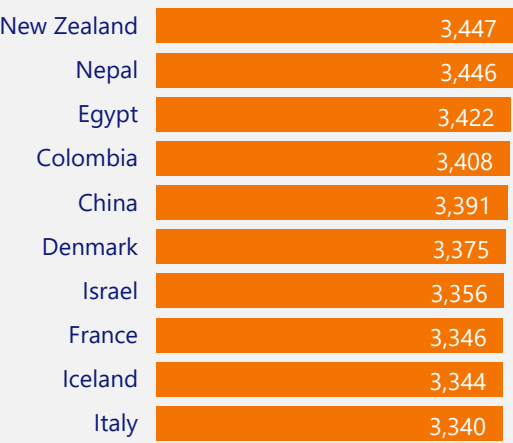
Total Revenue

4.29

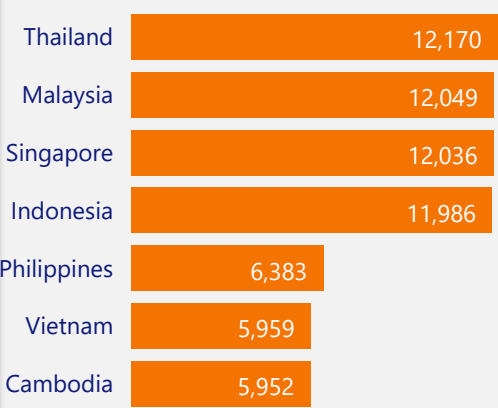
Avg Rating

At 9,501, 2019 had the highest Total Booking and was 98.06% higher than 2010, which had the lowest Total Booking at 4,797.

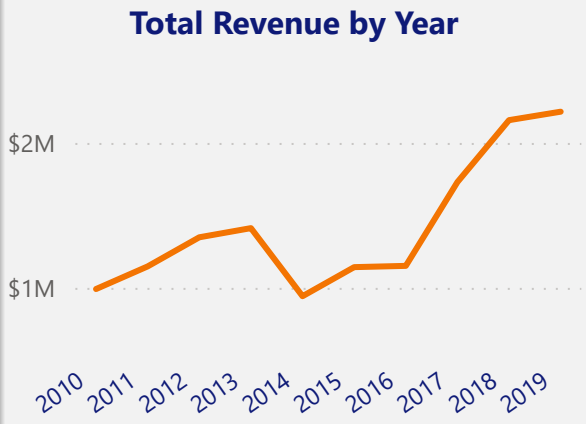
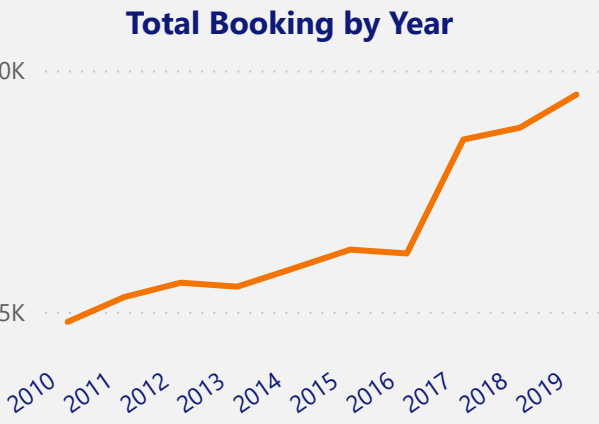
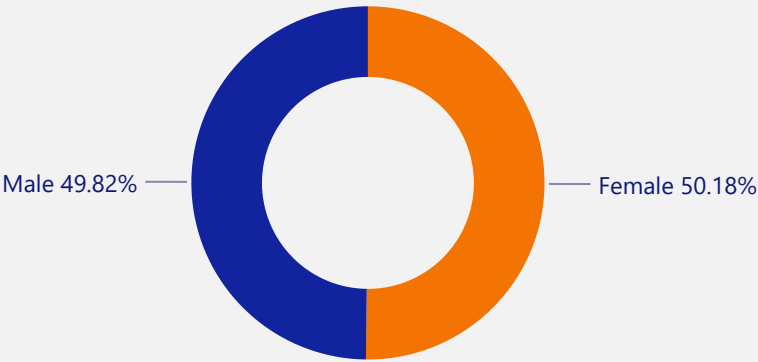
Top 10 Most Visited Countries



Total Customers by Origin Country



Customers by Their Gender



Top Ten Hotels by Booking

Hotel Name	Total Booking	Total Revenue	Avg Rating
Grand Hyatt	221	\$47,084.0	4.29
Ace Hotel	146	\$30,504.0	4.25
Enchanted Isle	146	\$32,775.0	4.31
Secret Mirage	146	\$33,803.0	4.28
Inn It To Win It	141	\$30,622.0	4.30
The New Yorker	140	\$32,681.0	4.28
Reefs Resort & Club	139	\$31,448.0	4.33
Land's End Resort	138	\$28,802.0	4.31
Big Dreams Hotel	137	\$28,324.0	4.30
Main Street Motel	137	\$27,904.0	4.30
The Worldly Traveler	137	\$29,286.0	4.28
Total	1,628	\$353,233.0	4.29