



HOSPITAL EMERGENCY ROOM DASHBOARD

MONTHLY VIEW

Feb 2024

Month Name

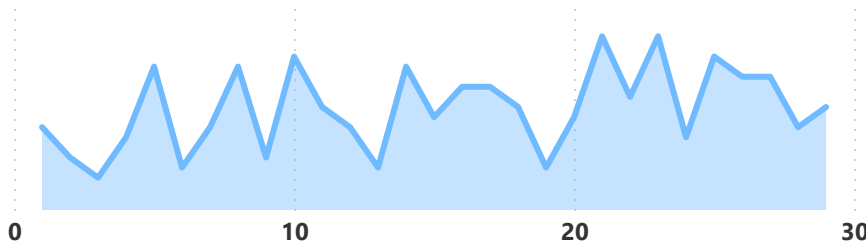
Feb

Year

2024

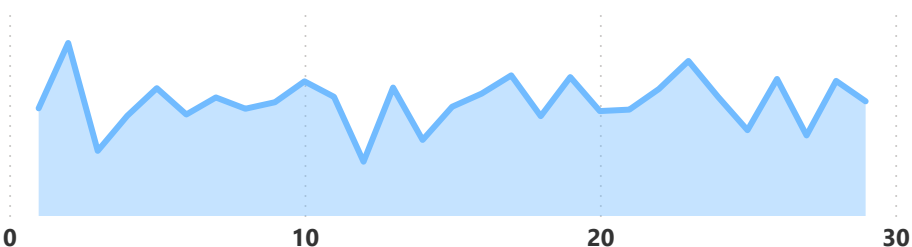
No. of Patients

431



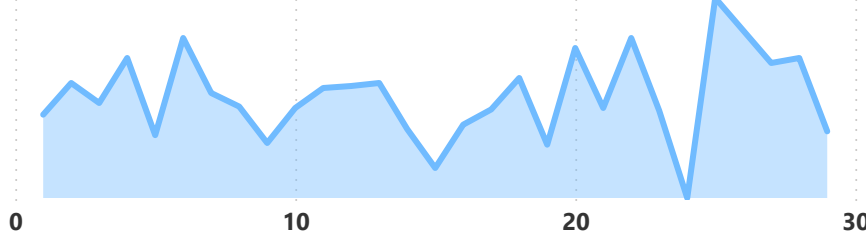
Avg Wait Time

36.7Min



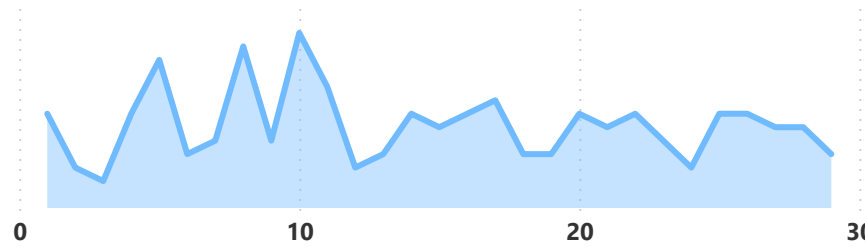
Patient Satisfaction Score

4.72



No. of Patients Referred

179



Patient Admission Status

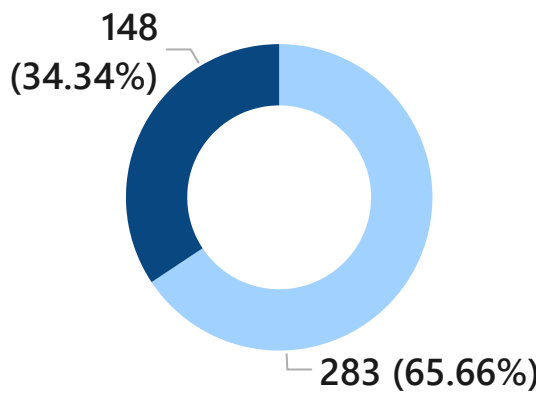
Admission Status Patients % of Patients

Admitted 224 51.97%

Not Admitted 207 48.03%

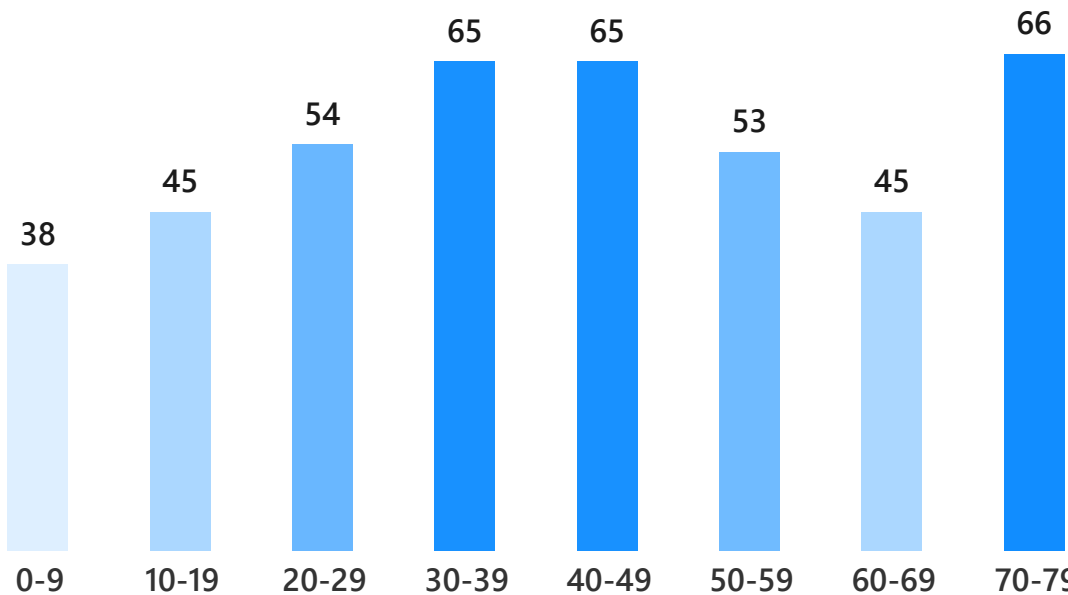


No. of Patients seen within 30 minutes

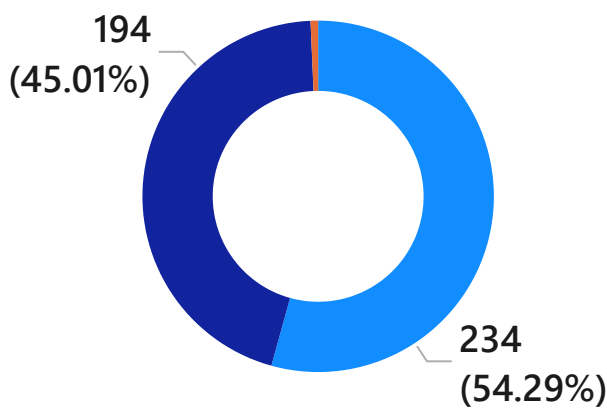


Target missed
Within Target

No. of Patients by Age Group

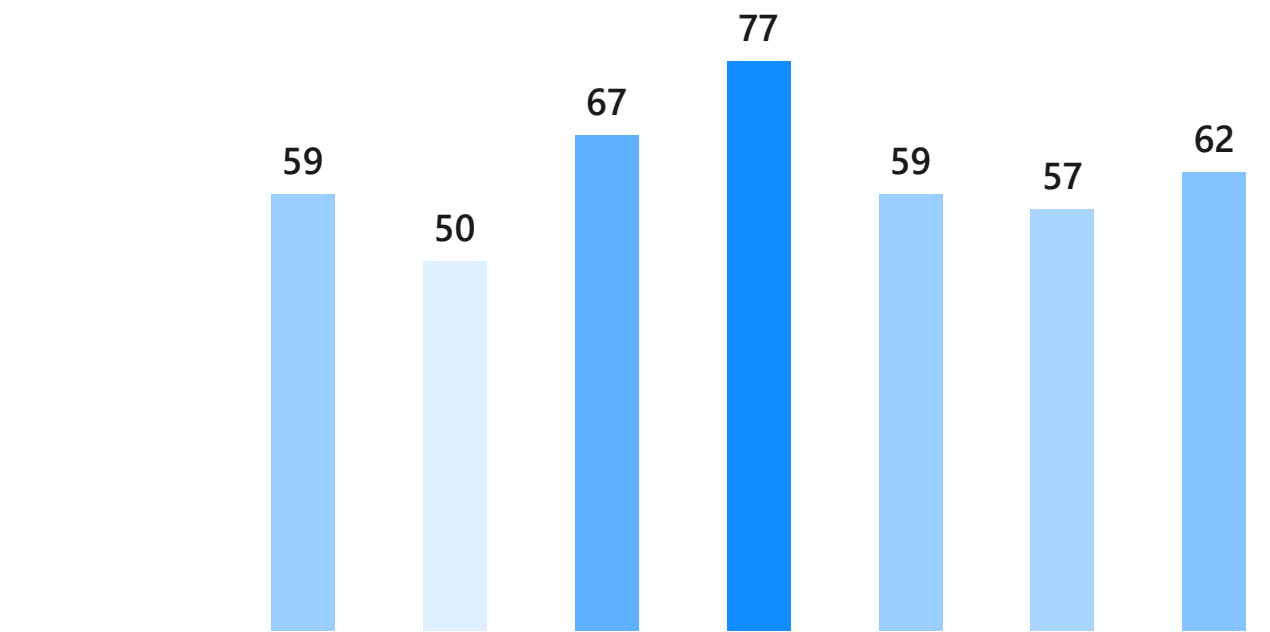


No. of Patients by Gender



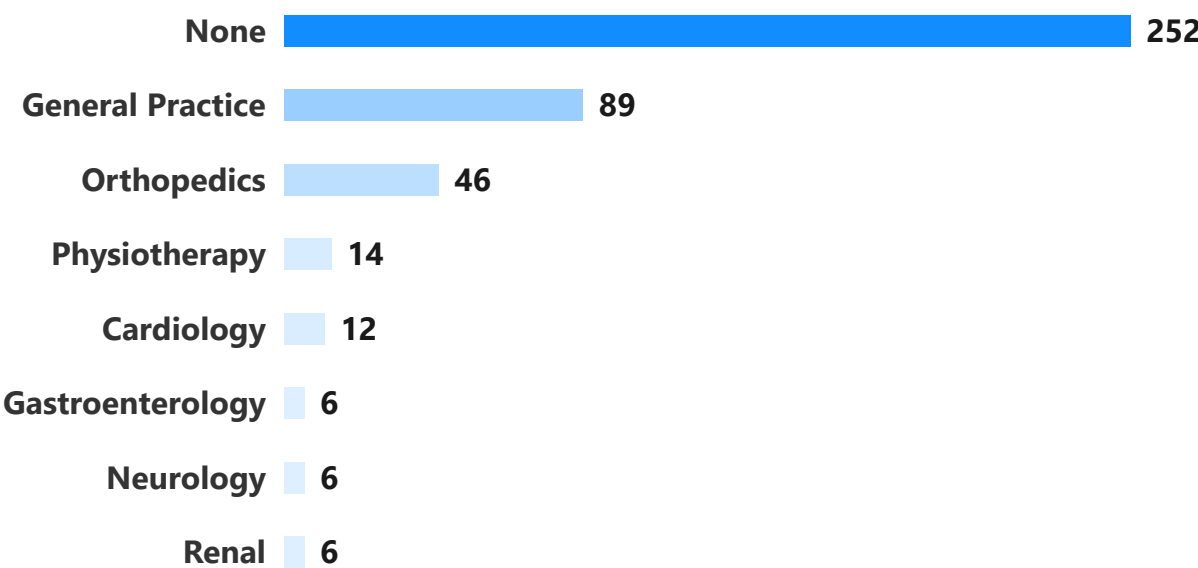
Male
Female
Not Confirm...

No. of Patient by Day & Hour

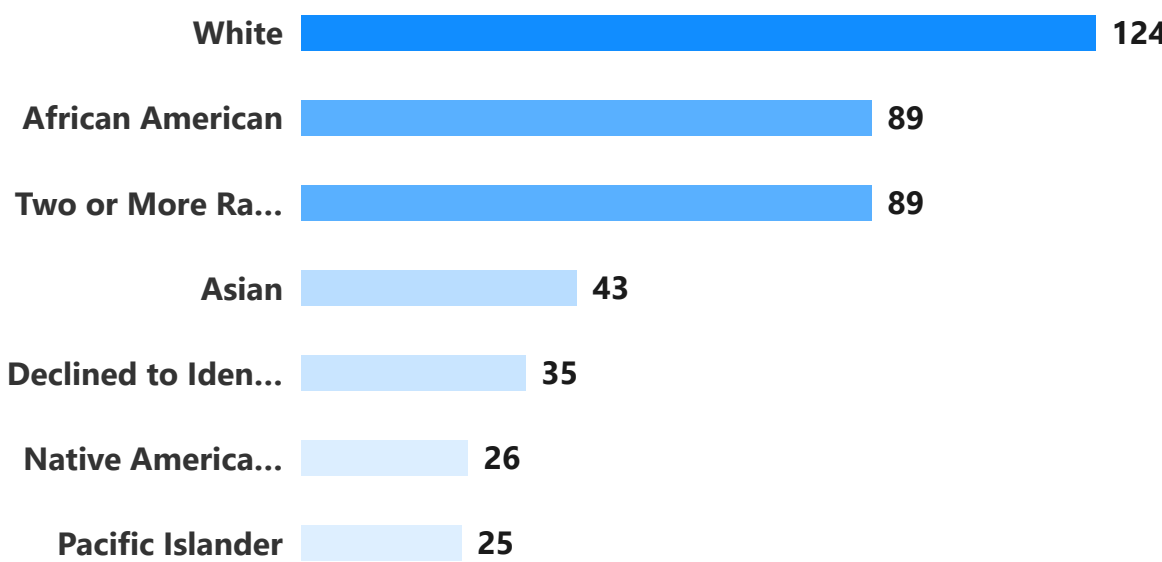


| Hours | Mon | Tue | Wed | Thu | Fri | Sat | Sun |
|-------|-----|-----|-----|-----|-----|-----|-----|
| 00-02 | 7 | 3 | 6 | 6 | 4 | 2 | 5 |
| 03-04 | 6 | 4 | 5 | 6 | 5 | 3 | |
| 05-06 | 3 | 7 | 5 | 4 | 7 | 5 | 6 |
| 07-08 | 6 | 5 | 2 | 7 | 2 | 6 | 2 |
| 09-10 | 5 | 3 | 6 | 9 | 2 | 10 | 3 |
| 11-12 | 8 | 5 | 5 | 3 | 7 | 9 | 8 |
| 13-14 | 6 | 5 | 8 | 6 | 4 | 1 | 6 |
| 15-16 | 3 | 1 | 5 | 5 | 3 | 4 | 10 |
| 17-18 | 2 | 5 | 7 | 10 | 6 | 4 | 3 |
| 19-20 | 8 | 2 | 4 | 6 | 5 | 2 | 4 |
| 21-22 | 3 | 5 | 6 | 5 | 8 | 5 | 7 |
| 23-24 | 2 | 5 | 8 | 10 | 6 | 6 | 8 |

No. of Patients by Department Referral



No. of Patients by Patient Race





HOSPITAL EMERGENCY ROOM DASHBOARD

CONSOLIDATED VIEW

01-04-2023

30-10-2024

No. of Patients

9216




Avg Wait Time

35.3Min



Patient Satisfaction Score

4.99



No. of Patients Referred

3816



Monthly view

Consolidated view

Patients Details

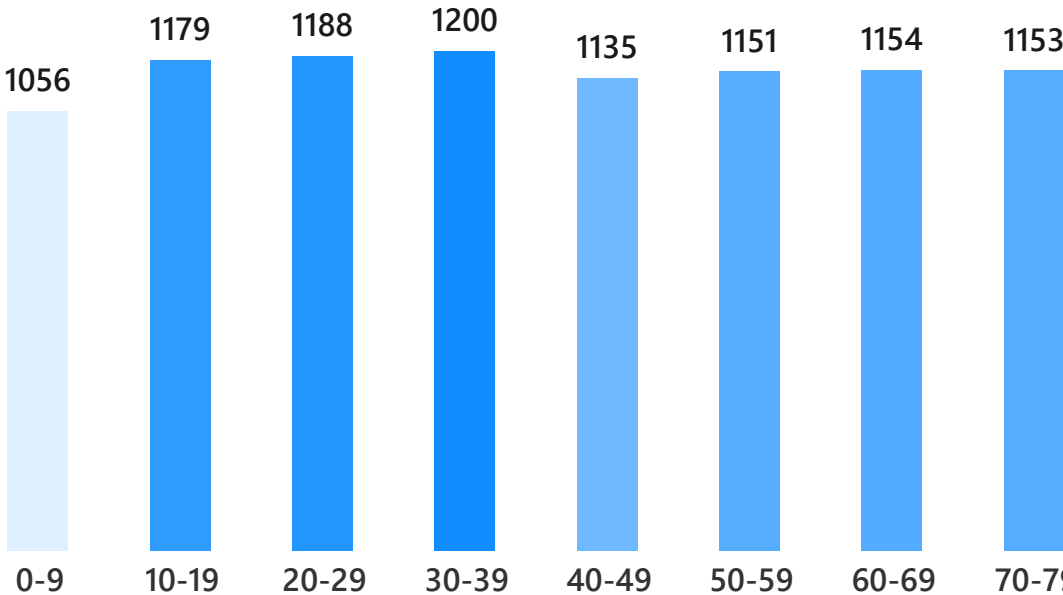
Patient Admission Status

Admission Status Patients % of Patients

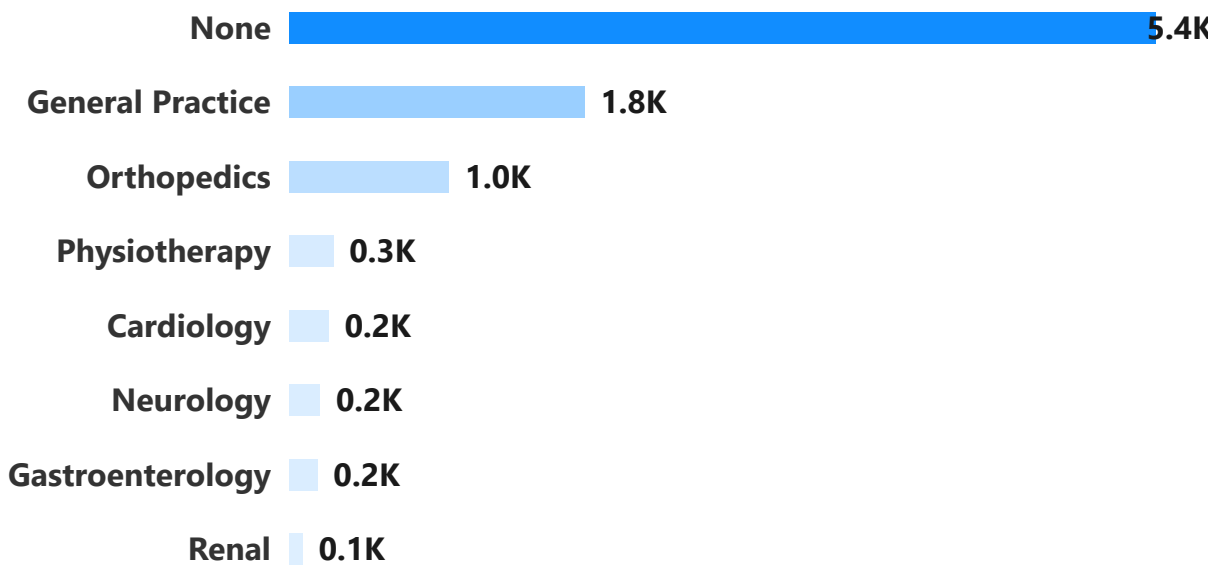
| | | |
|--------------|------|--------|
| Admitted | 4612 | 50.04% |
| Not Admitted | 4604 | 49.96% |



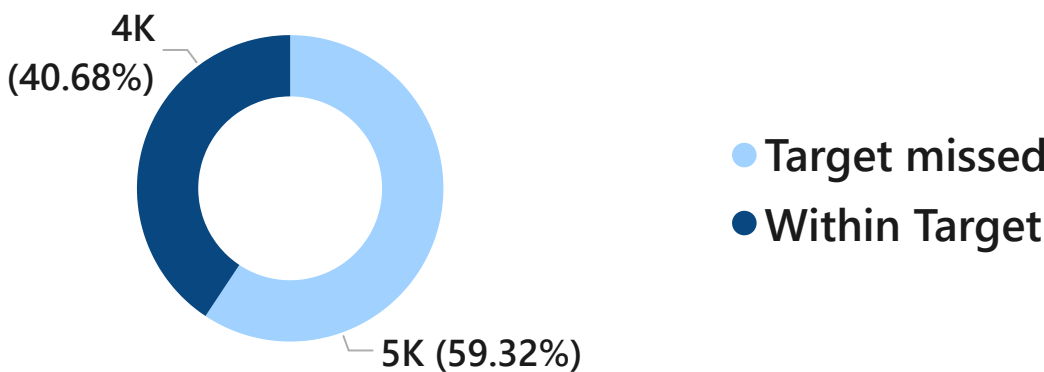
No. of Patients by Age Group



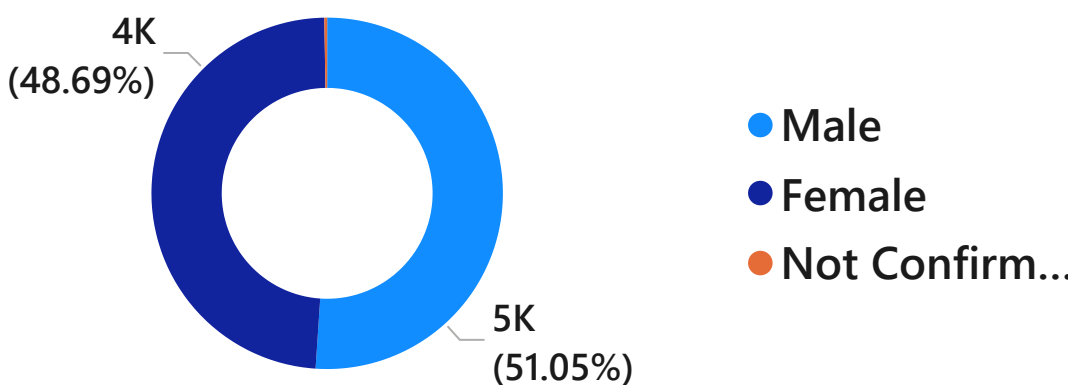
No. of Patients by Department Referral



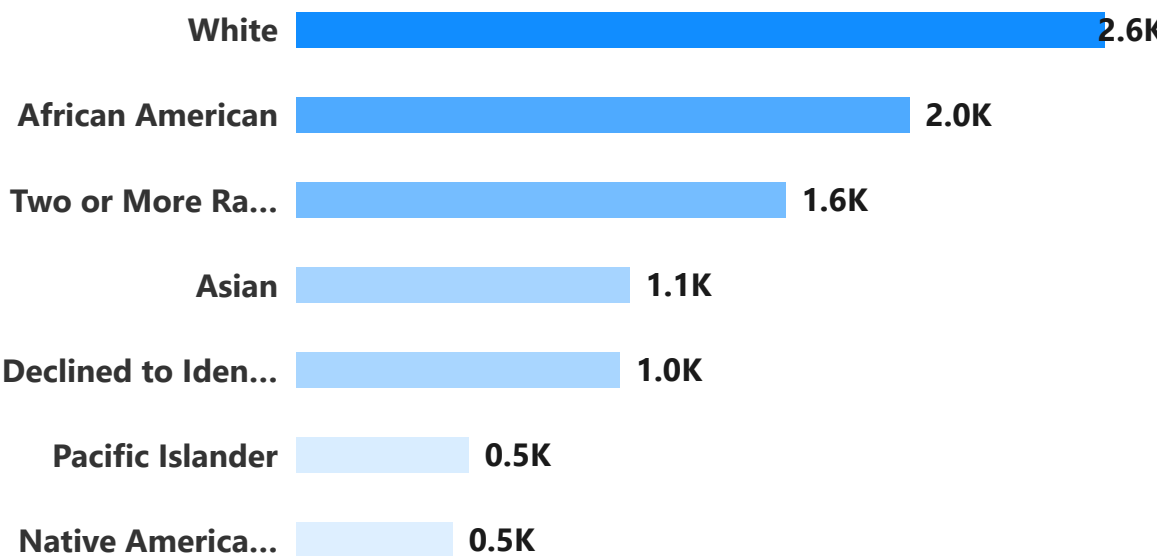
No. of Patients seen within 30 minutes



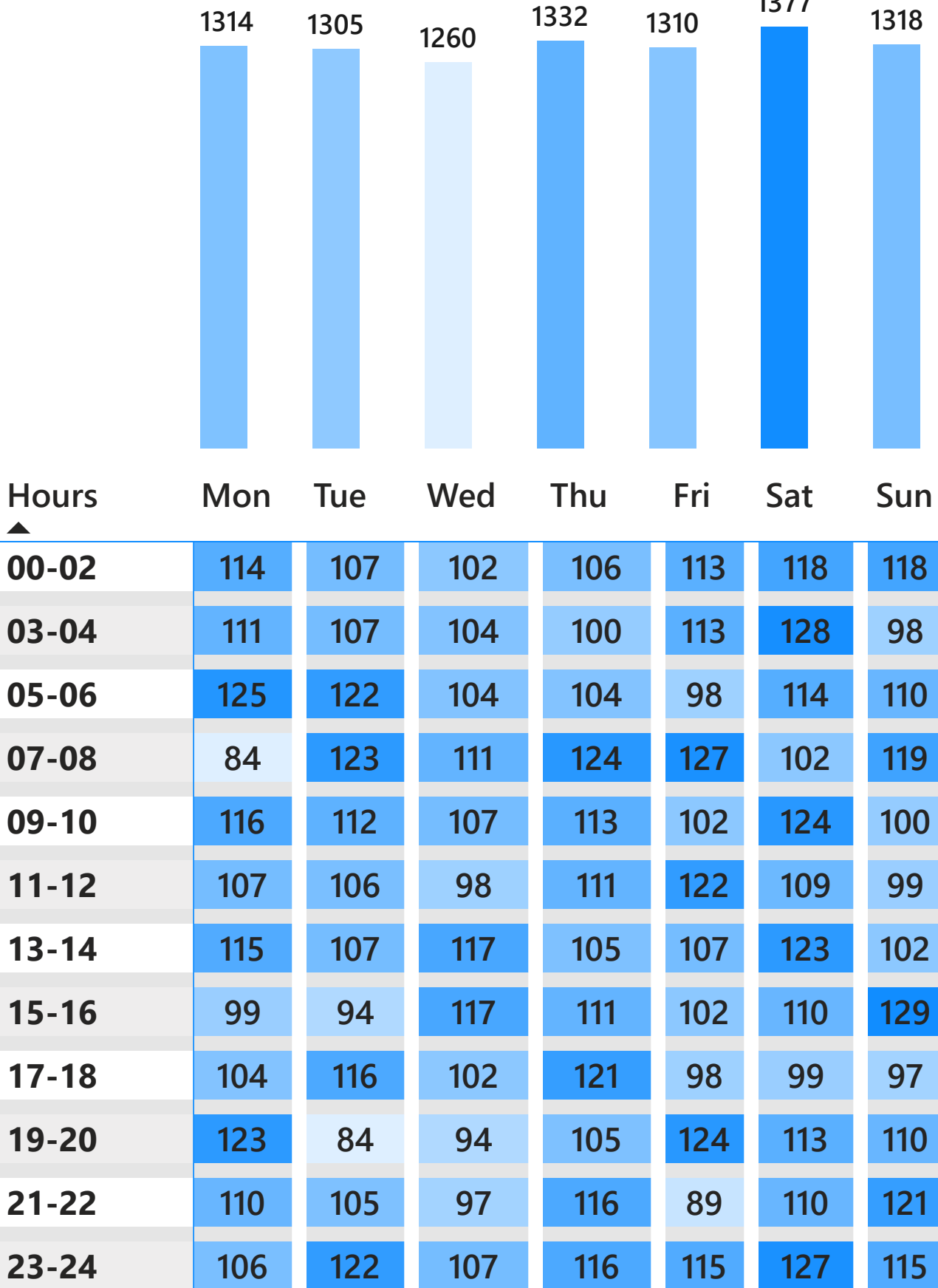
No. of Patients by Gender



No. of Patients by Patient Race



No. of Patient by Day & Hour



Monthly view

Consolidated view

Patients Details

HOSPITAL EMERGENCY ROOM DASHBOARD

Patient Details

13-04-2023

26-10-2024

| Patient Id | Patient Name | Patient Gender | Age Group | Patient Admin Date | Patient Race | Patient Waittime | Department Referral | Admission Status |
|-------------|---------------|----------------|-----------|--------------------|-------------------------------|------------------|---------------------|------------------|
| 100-17-5081 | V Flicker | Male | 60-69 | 14 January 2024 | African American | 60 | None | Not Admitted |
| 102-60-4609 | Y Rutt | Female | 50-59 | 17 January 2024 | Declined to Identify | 60 | General Practice | Not Admitted |
| 112-50-3721 | J Morison | Female | 10-19 | 19 January 2024 | Declined to Identify | 60 | None | Admitted |
| 122-16-6072 | V Gurnay | Male | 50-59 | 11 May 2023 | White | 60 | None | Not Admitted |
| 134-05-7615 | W Guyot | Male | 40-49 | 14 October 2023 | Declined to Identify | 60 | Orthopedics | Not Admitted |
| 142-24-2360 | O Sheward | Female | 60-69 | 22 June 2023 | African American | 60 | Orthopedics | Not Admitted |
| 148-63-5704 | Y Olden | Male | 30-39 | 04 September 2023 | Pacific Islander | 60 | None | Not Admitted |
| 156-38-9827 | L Chapellow | Female | 70-79 | 06 September 2023 | Asian | 60 | Orthopedics | Not Admitted |
| 160-10-6189 | J Mico | Male | 20-29 | 06 May 2023 | African American | 60 | None | Not Admitted |
| 160-36-8458 | B Fredi | Male | 40-49 | 24 June 2024 | Two or More Races | 60 | Orthopedics | Admitted |
| 161-39-6789 | B Steffens | Male | 0-9 | 24 May 2024 | African American | 60 | None | Not Admitted |
| 167-77-4307 | F Tunniclisse | Male | 50-59 | 23 January 2024 | African American | 60 | Orthopedics | Admitted |
| 182-78-5630 | R Graffin | Male | 30-39 | 06 September 2024 | White | 60 | None | Not Admitted |
| 189-34-0360 | E Guyton | Male | 0-9 | 22 April 2024 | Two or More Races | 60 | None | Not Admitted |
| 193-37-7138 | J Simons | Male | 70-79 | 08 June 2024 | African American | 60 | Gastroenterology | Admitted |
| 195-51-1109 | D Earpe | Male | 60-69 | 30 June 2024 | White | 60 | Cardiology | Not Admitted |
| 197-94-1715 | J Yanne | Female | 20-29 | 27 April 2024 | Declined to Identify | 60 | General Practice | Not Admitted |
| 203-70-6564 | X McGarvey | Male | 10-19 | 30 May 2024 | White | 60 | Orthopedics | Not Admitted |
| 208-78-8201 | M Kitchiner | Male | 50-59 | 31 May 2024 | White | 60 | General Practice | Admitted |
| 213-23-7376 | M Vasenkov | Female | 20-29 | 23 February 2024 | Asian | 60 | None | Not Admitted |
| 221-75-5469 | Q Trudgeon | Male | 10-19 | 24 June 2024 | African American | 60 | Orthopedics | Not Admitted |
| 222-40-5966 | Q Parkins | Female | 50-59 | 04 October 2023 | Native American/Alaska Native | 60 | General Practice | Admitted |
| 222-46-6969 | Z Livoir | Male | 40-49 | 17 September 2024 | Declined to Identify | 60 | Orthopedics | Not Admitted |
| 224-77-9238 | K Alday | Female | 40-49 | 02 August 2024 | Two or More Races | 60 | None | Not Admitted |
| 225-04-1769 | X Martynikhin | Female | 10-19 | 04 October 2023 | African American | 60 | General Practice | Not Admitted |
| 225-31-4539 | W Wisby | Male | 50-59 | 23 August 2024 | Two or More Races | 60 | Orthopedics | Admitted |