



PIZZA SALES REPORT

Jan/15-Dec/15

pizza category

All

01-01-2015

31-12-2015



Home



Best/Worst sellers

BUSIEST DAYS & TIMES

DAY

Orders are **highest** on weekends, **FRIDAY/SATURDAY** evenings

MONTH

There are **maximum** orders from month of **July** and **January**.

SALES PERFORMANCE

CATEGORY

Classic Category contributes to **maximum** sales and total orders

SIZE

Large size pizza contributes to **maximum** sales



817.86K

Total Revenue



38.31

Avg Order value



49574

Total pizza sold



21350

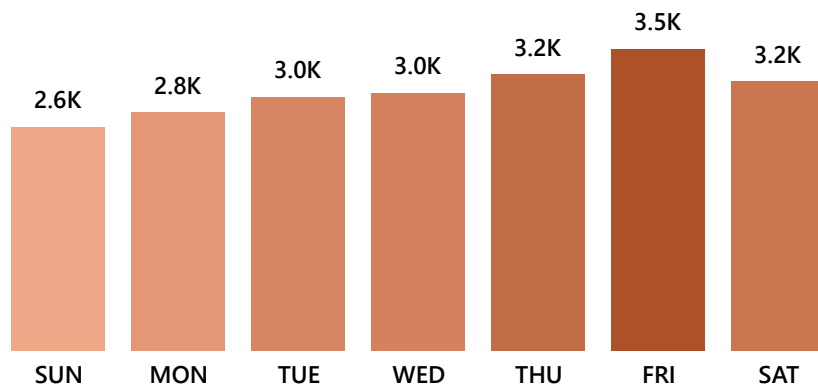
Total orders



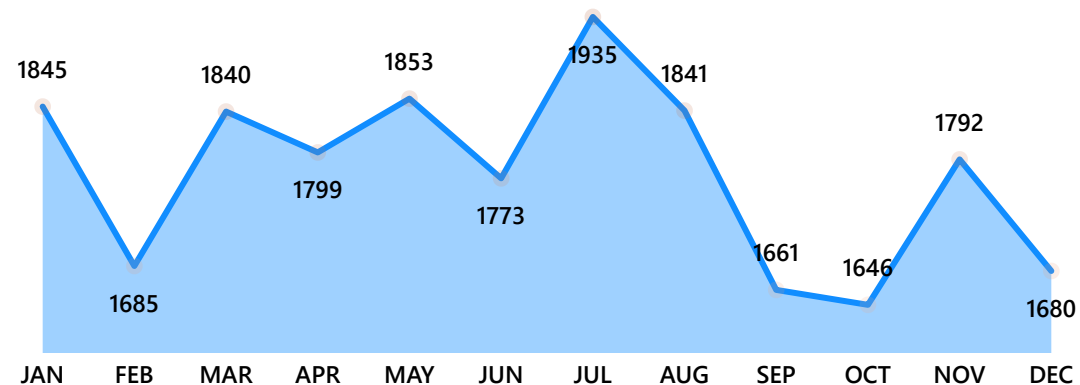
2.32

Avg pizzas per order

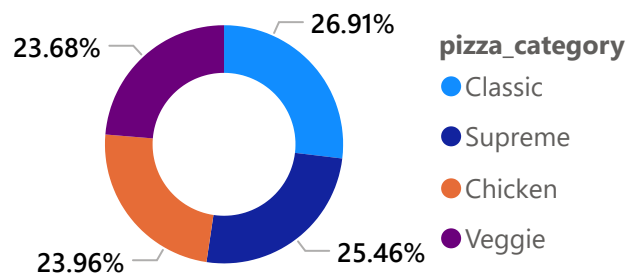
Daily Trend for Total Orders



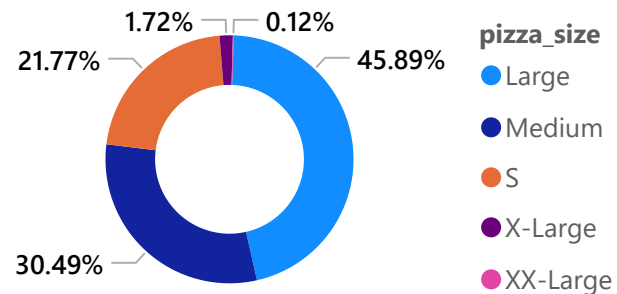
Monthly trend for Total Orders



Percentage of sales by pizza_category



Percentage of sales by pizza size



Total pizza sold by by pizza_category

