



Home

Best/Worst Pizza

Rush Day and Time

Days

Order are highest on
Thursday and Friday

Month

There are Maximum
Orders
from, May and July

Pizza Sales Report

Category

Classic Category
Contributes to
maximum Sales &
Order

Size

Large Size Pizza
Contributes to
Maximum Sales



Revenue

\$104.20K



Average Order Value

\$22.07



Pizza Sold

5.40K



Total Orders

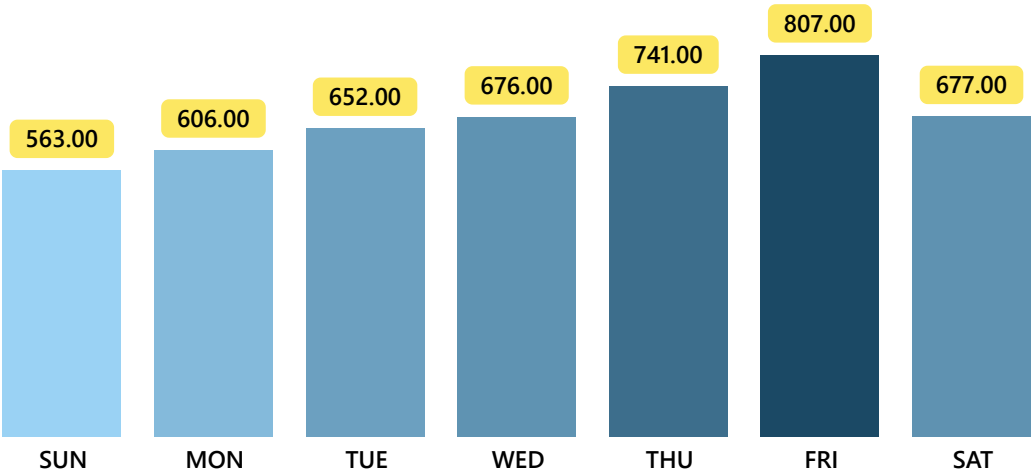
4.72K



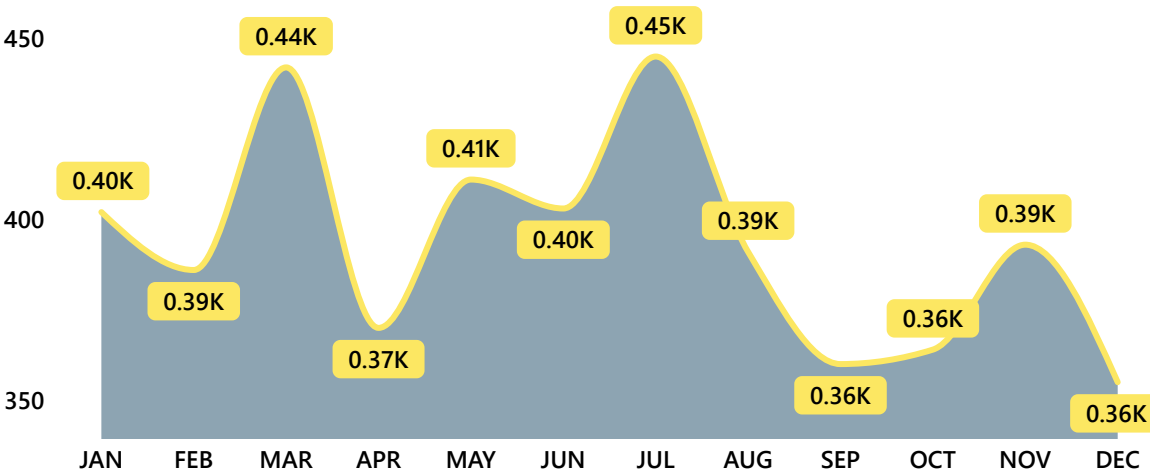
Average Pizza Per Order

1.14

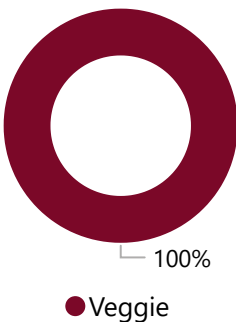
Orders by Day



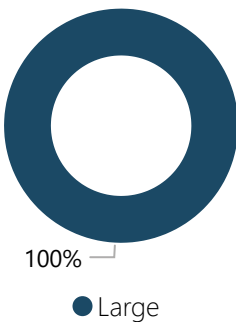
Orders by Month



Revenue by Pizza Category



Revenue by Pizza Size



Total Pizza Sold by Pizza Category

Veggie

5.40K



Pizza Category

All

Pizza Size

All

Month

JUN

Home

Best/Worst Pizza

Rush Day and Time

Days

Order are highest on
Thursday and **Friday**

Month

There are Maximum
Orders
from, **May** and **July**

Pizza Sales Report

Category

Classic Category
Contributes to
maximum Sales &
Order

Size

Large Size Pizza
Contributes to
Maximum Sales



Revenue

\$68.23K



Average Order Value

\$38.48



Pizza Sold

4.11K



Total Orders


1.77K



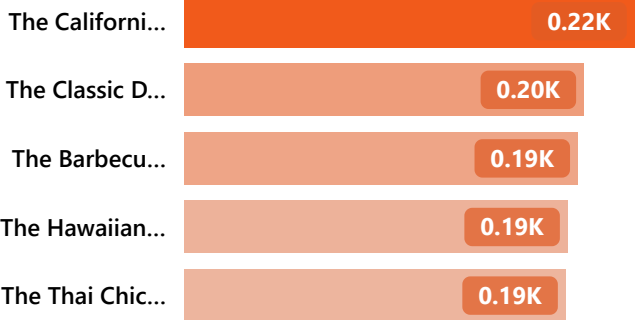
Average Pizza Per Order

2.32

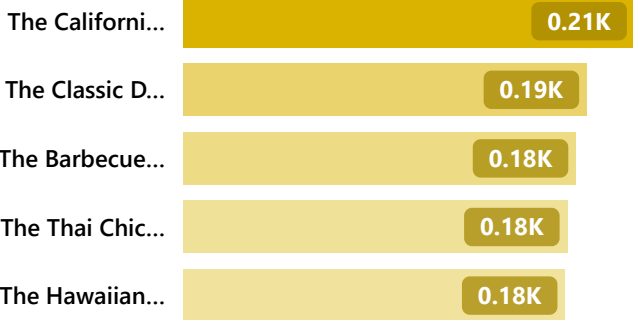
Top 5 Pizza By Revenue



Top 5 Pizza By Quantity



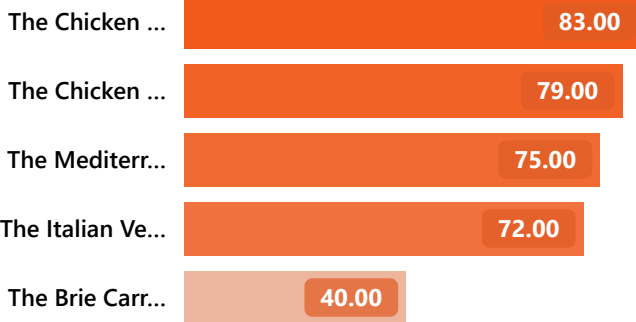
Top 5 Pizza By Order



Bottom 5 Pizza By Revenue



Bottom 5 Pizza By Quantity



Total Orders by Pizza Name

