

Week_num2	Previous_week_revenue	Current_week_revenue	W/W change %
52	1070439	933134	-12.8%
51	1026549	1070439	4.3%
50	980152	1026549	4.7%
49	1008777	980152	-2.8%
48	1047120	1008777	-3.7%
47	1078915	1047120	-2.9%
46	1094927	1078915	-1.5%
45	1063063	1094927	3.0%
44	934631	1063063	13.7%
43	1080205	934631	-13.5%
42	982974	1080205	9.9%
41	994114	982974	-1.1%
40	994184	994114	-0.0%
39	1117638	994184	-11.0%
38	1097403	1117638	1.8%
37	1078573	1097403	1.7%
36	1116901	1078573	-3.4%
35	1085576	1116901	2.9%

Week_Start_Date

All

Credit Card Transaction Report

Revenue

55M

Total Interest

7.84M

Count

656K

Amount

45M

Q1

Q2

Q3

Q4

F

M

Blue

Gold

Platinum

Silver

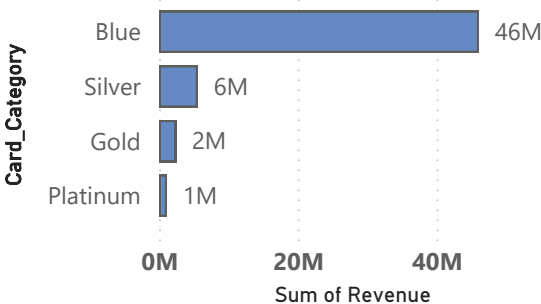
Above
70K

Below
35K

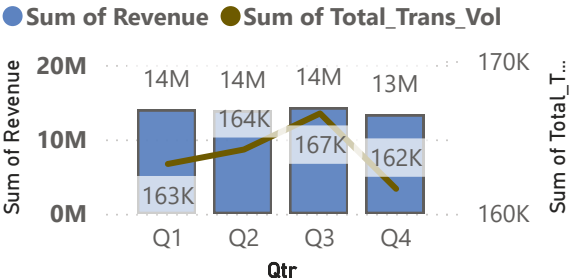
Between
35K &
70K

Card_Category	Sum of Revenue	Sum of Total_Trans_Amt	Sum of Interest_Earned
Blue	46139398	36957875	6,495,888
Silver	5586332	4586746	812,081
Gold	2454072	2024078	373,784
Platinum	1135608	953314	161,629
Total	55315410	44522013	7,843,382

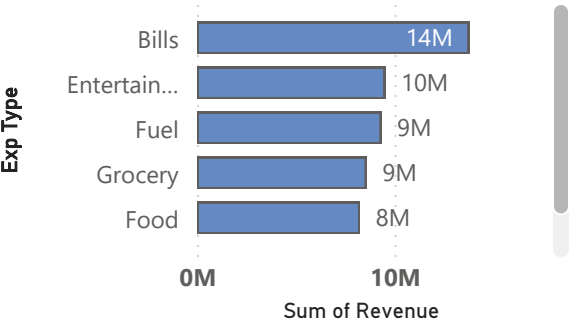
Revenue by Card type



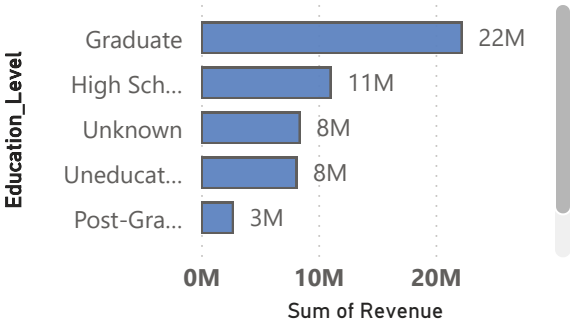
Qtr Revenue and total transaction count



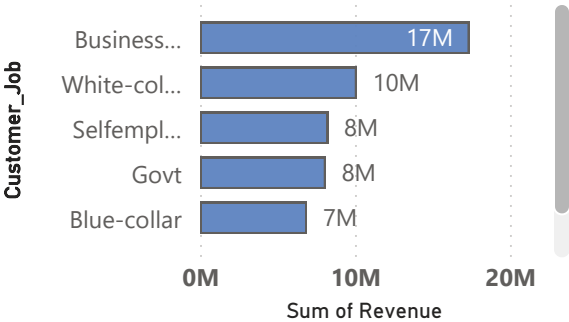
Revenue by Exp Type



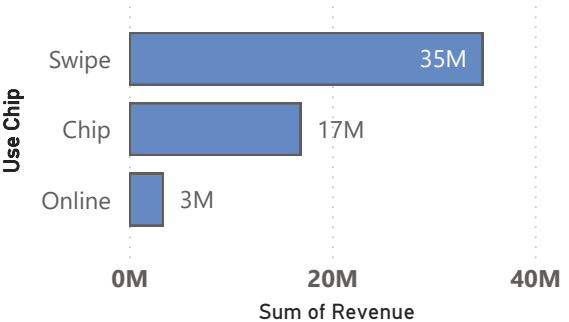
Revenue by Education



Revenue by Customer Job



Revenue by Use Chip



Credit Card Customer Report

Revenue

55M

Total Interest

7.84M

Cust Satisfaction

3.19

Income

576M

Q1

Q2

Q3

Q4

F

M

Blue

Gold

Platinum

Silver

Above 70K

Below 35K

Between 35K & 70K

