

HR ANALYTICS DASHBOARD

Human Resources

Research & Development

Sales

Count Of Employee

1413

Attrition

229

Attrition Rate

0.16

Avg Age

36.93

Avg Salary

6.52K

Avg Years

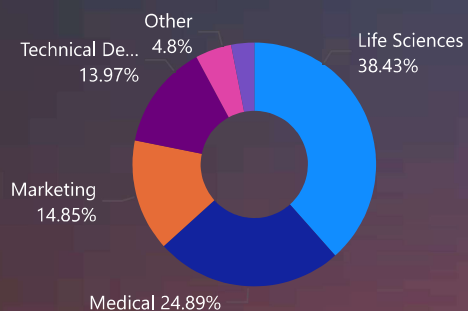
7.04

Attrition By Gender

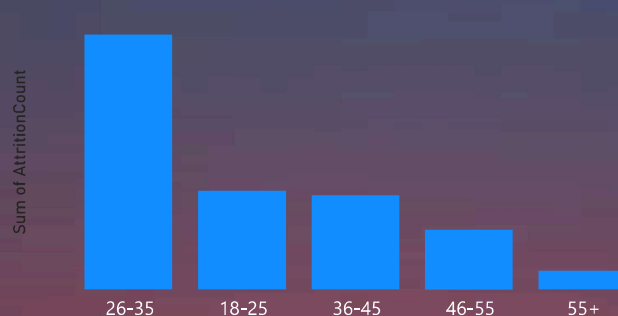
Male

Female

Attrition By Education

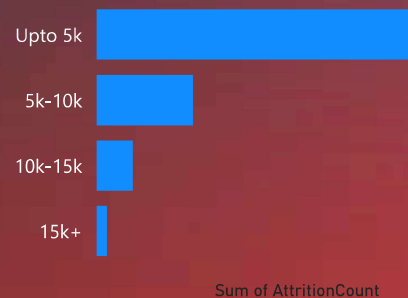


Attrition By Age Group

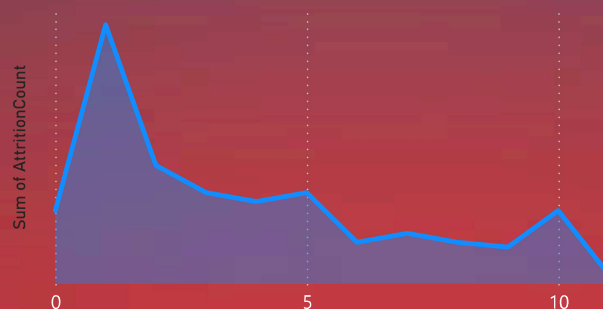


JobRole	1	2	3	4	Total
Healthcare Representative	2	2	1	4	9
Human Resources	5	2	3	2	12
Laboratory Technician	18	8	21	13	60
Manager	1	2	1	1	5
Manufacturing Director	2	2	3	2	9
Research Director	0	1	1	0	2
Research Scientist	11	10	14	9	44
Sales Executive	16	9	18	12	55
Sales Representative	7	10	9	7	33
Total	62	46	71	50	229

Attrition By Salary Salb



Attrition By Years Of Campny



Attrition By Job Role

