

Credit Card Transaction Report

Revenue
55.3M

Total Interest
7.8M

Trans. Amount
44.5M

Total Count
655.7K

Card Category	Revenue	Sum of Interest Earned	Sum of Annual Fees
Blue	46,139,398	6,495,888	2,685,635
Silver	5,586,332	812,081	187,505
Gold	2,454,072	373,784	56,210
Platinum	1,135,608	161,629	20,665
Total	55,315,410	7,843,382	2,950,015

Q4 Q3 Q2 Q1

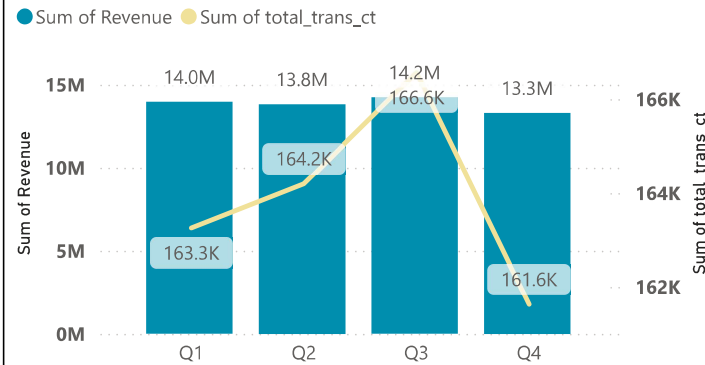
Silver Blue Gold Platinum

week_start_date
All

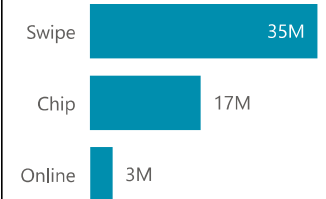
F M

Med Low High

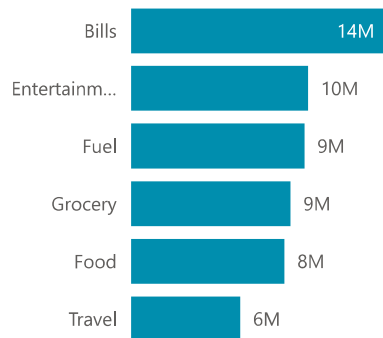
QTR Revenue & Total Trans Count



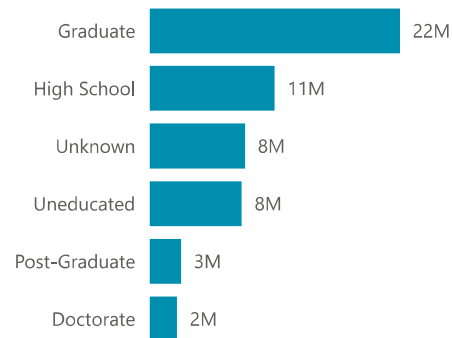
Revenue by Chip Use



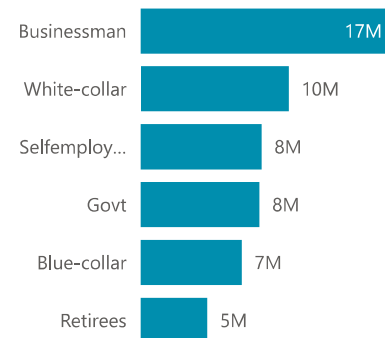
Revenue by Expenditure Type



Revenue by Education Level



Revenue by Customer Job



Revenue by Card Category

