

Super Store Sales Dashboard

Furniture

Office Supplies

Technology

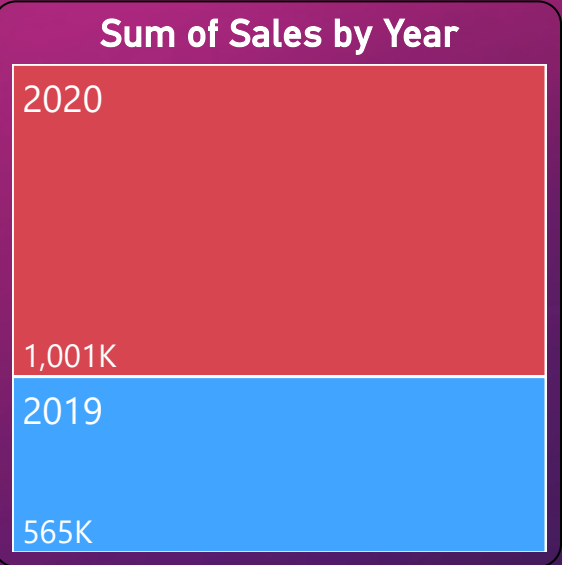
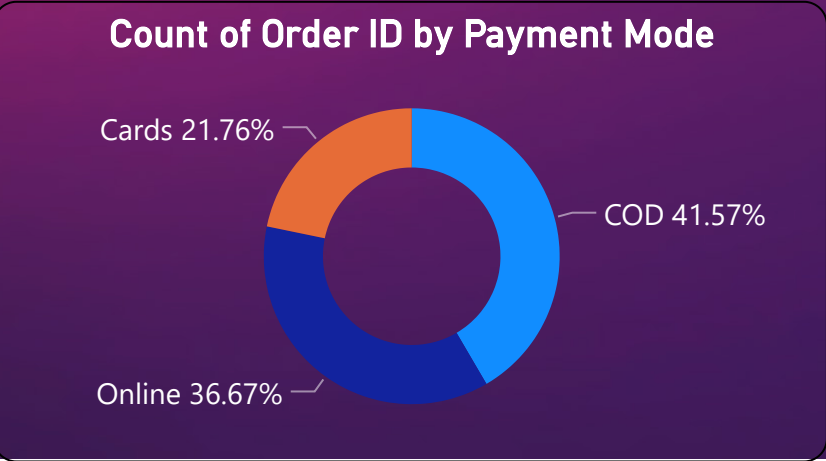
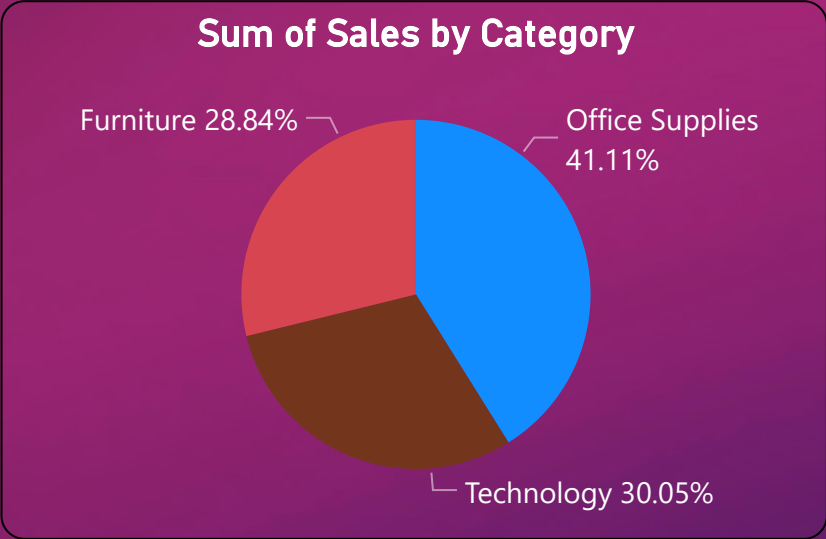
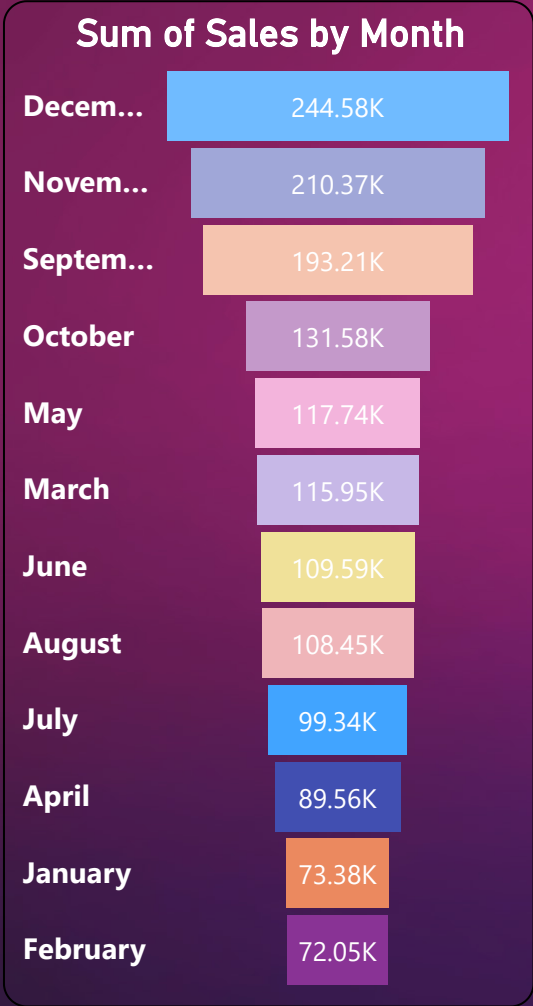
Sum of Sales
1.57M

Sum of Profit
175K

Sum of Qty
22K

Top Category To Sales
Office Supplies

Highest Profit Month
December



Month	Sum of Sales	Sum of Profit
December	2,44,584.89	26,368.05
November	2,10,372.79	13,701.51
September	1,93,213.68	20,320.21
October	1,31,584.67	25,518.42
May	1,17,737.84	15,004.73
March	1,15,945.23	18,363.86
June	1,09,587.26	12,973.71
August	1,08,454.26	11,103.03
July	99,339.38	11,385.50
April	89,557.58	3,911.10
January	73,379.81	9,993.53
February	72,046.95	6,618.45
Total	15,65,804.32	1,75,262.11

Build visuals with your data

Select or drag fields from the **Data** pane onto the report canvas.

