

Finance Dashboard

2013

2014

Filter by Country

All

Filter by Product

All

Gross Sale

\$128M

Net Sales

\$119M

Net Profit

\$17M

Total COGS

\$102M

Avg. Sale Price

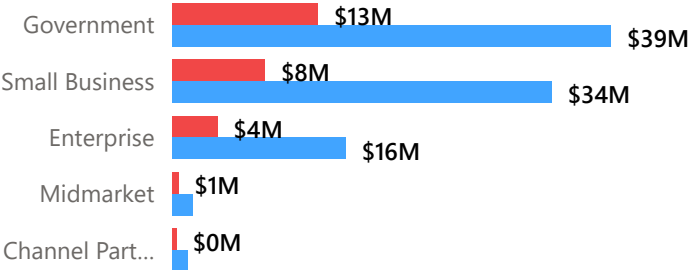
\$118

Total Units Sold

1.13M

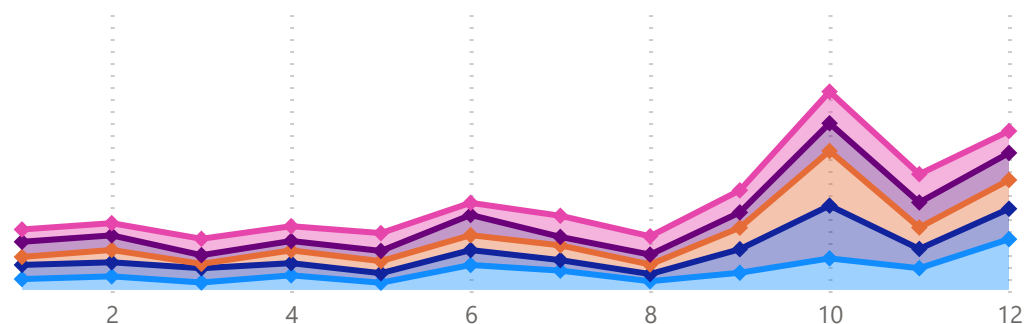
Net Sales by Segment

Year ● 2013 ● 2014

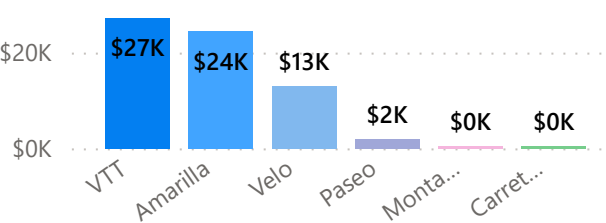


Net Sales by Month and Country

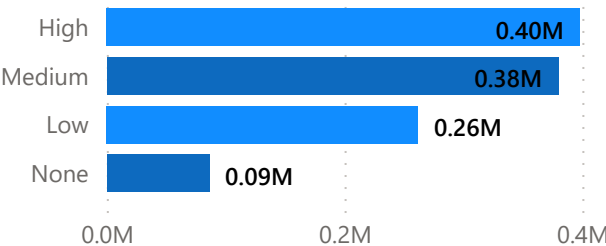
Country ◆ Canada ◆ France ◆ Germany ◆ Mexico ◆ United States of America



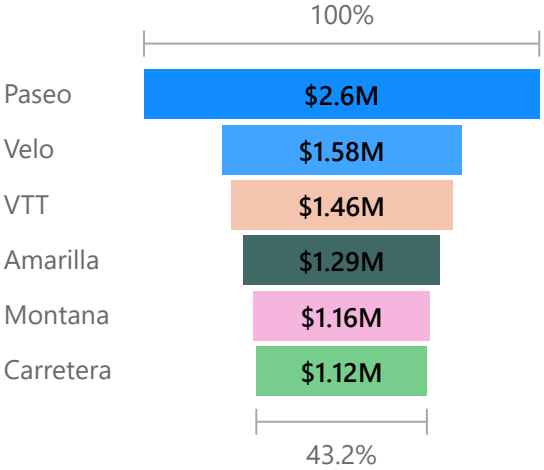
Manufacturing cost by products



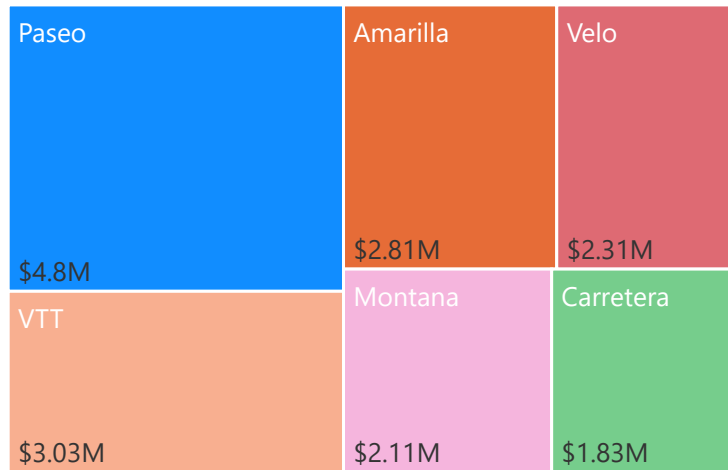
Units Sold by Discount Band



Total Discounts by Product



Profit by Product



Profit by Product and Country

Country ● Canada ● France ● Germany ● Mexico ● United States of America

