

Credit Card Transaction Report

Revenue

55M

Transaction
Amount

45M

Total
Interest

8M

Transaction
Count

656K

Week_Start_Date

01...

08...

15...

22...

29...

05...

12...

19...

26...

Count of Client_Num by Gender

F

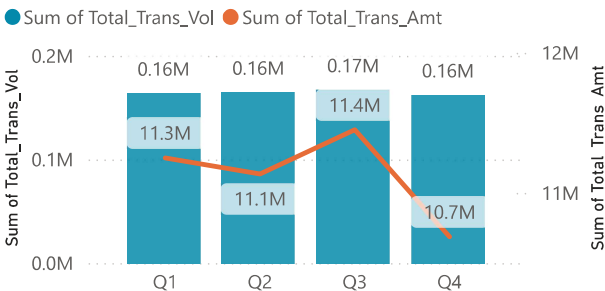
M

Count of Client_Num by Card_Category

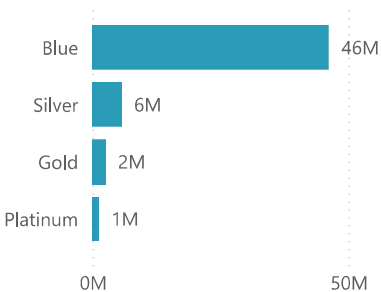
Blue

Card_Category	Sum of revenue	Sum of Total_Trans_Amt	Sum of Interest_Earned
Blue	4,61,39,397.74	36957875	64,95,887.74
Gold	24,54,072.16	2024078	3,73,784.16
Platinum	11,35,608.05	953314	1,61,629.05
Silver	55,86,332.28	4586746	8,12,081.28
Total	5,53,15,410.23	44522013	78,43,382.23

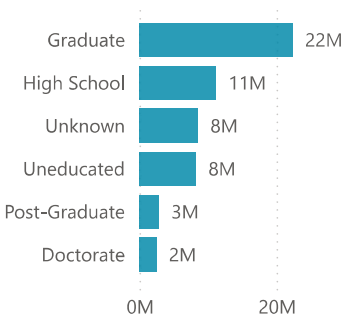
Sum of Total_Trans_Vol and Sum of Total_Trans_Amt by Qtr



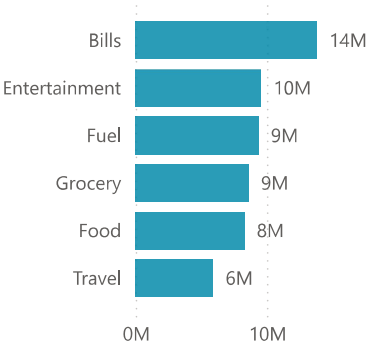
Sum of revenue by Card_Category



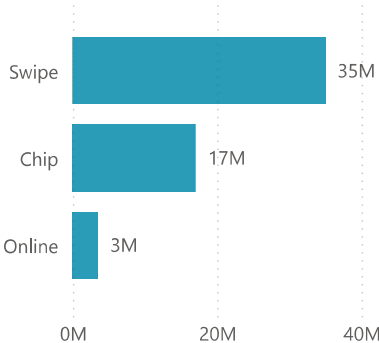
Sum of revenue by Education_Level



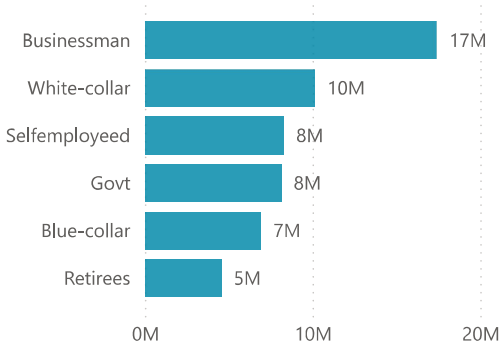
Sum of revenue by Exp Type



Sum of revenue by Use Chip



Sum of revenue by Customer_Job



Credit Card Customer Report

Revenue

55M

Total
Interest

8M

Income

576M

CSS

3.19

Week_Start_Date

01...

08...

15...

22...

29...

05...

12...

19...

26...

M

F

30.22M

25.0...

Count of Client_Num by Gender

F

M

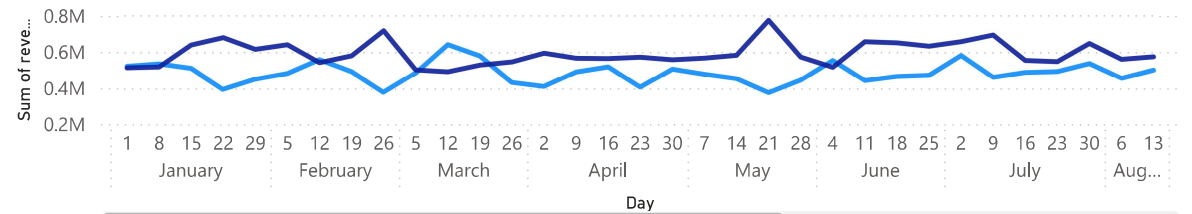
Count of Client_Num by Card_Category

Blue

Customer_Job	Sum of revenue	Sum of Total_Trans_Amt	Sum of Interest_Earn
Blue-collar	69,04,278.57	5488838	9,52,800
Businessman	1,73,87,832.31	14285412	25,39,390
Govt	81,11,701.37	6507875	11,60,016
Retirees	45,35,184.24	3623120	6,30,359
Selfemployed	82,61,757.81	6395026	11,19,741
Total	5,53,15,410.23	44522013	78,43,382

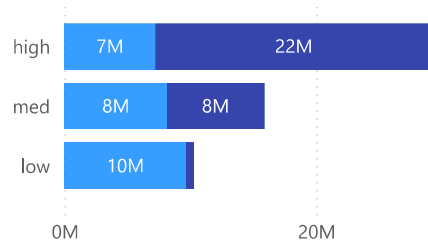
Sum of revenue by Month, Day and Gender

Gender ● F ● M



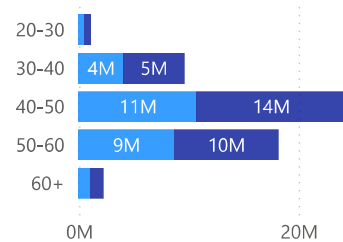
Sum of revenue by income_group and Gender

Gender ● F ● M



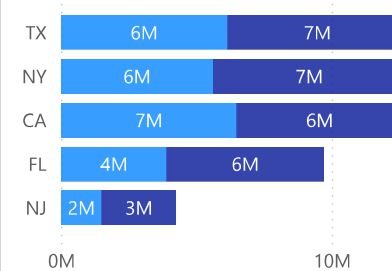
Sum of revenue by age_group and Gender

Gender ● F ● M



Sum of revenue by state_cd and Gender

Gender ● F ● M



Sum of revenue by Personal_loan and Gender

Gender ● F ● M

