

## Health Status Card

100.21

Breath Score

No

Smoking History

19.46

Average Breath per Minute

Healthy

Risk Status

Age group

All

Gender

All

Category: All

Healthy

Mild Risk

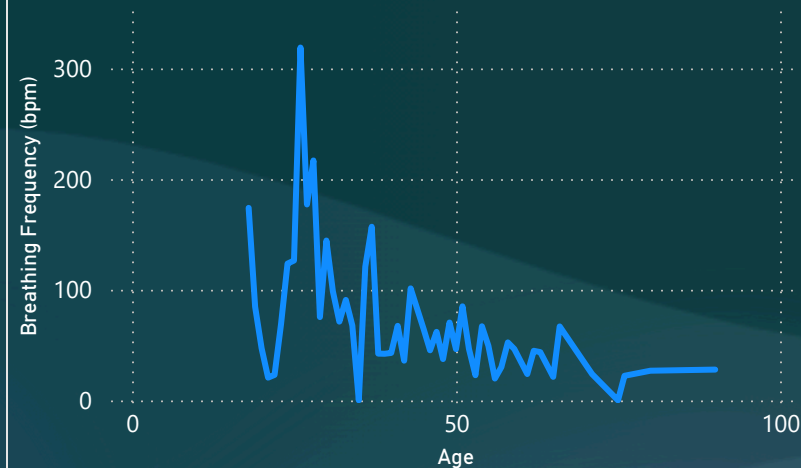
Moderate ...

Severe Risk

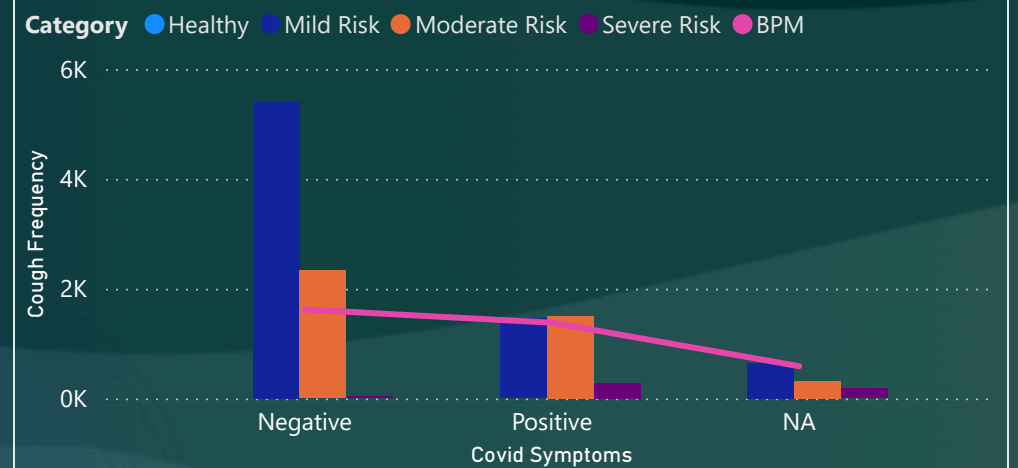
Average Airflow Volume



BPM Vs Age



Cough Frequency and BPM / Symptoms and Risk Category



Home



Explore



Services



Claims



Profile

# BreatheWell

## Dynamic Health Score

5.19

Average Airflow Volume

0.97

Average Inhalation Exhal...

78.70

Cough Intensity

## Respiratory Monitoring

16.82

Smoking Impact Score

10.67

SNR Quality Score

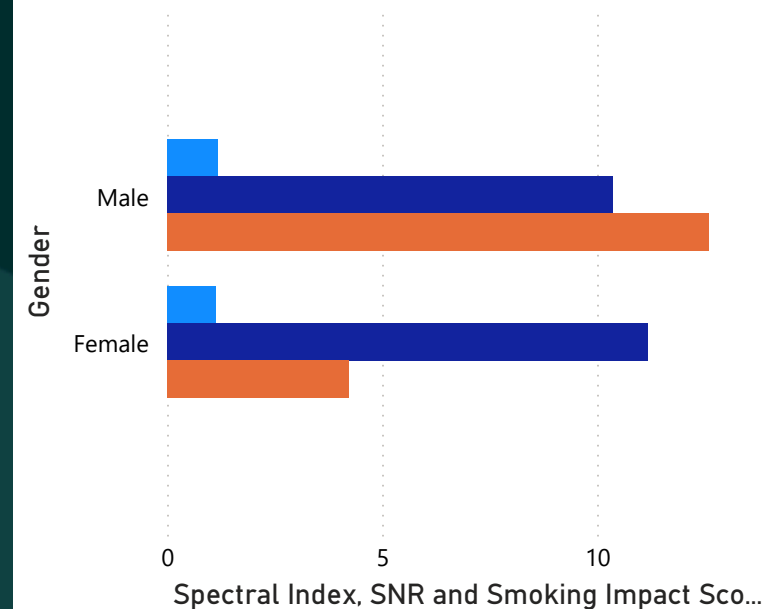
1.16

Spectral Index

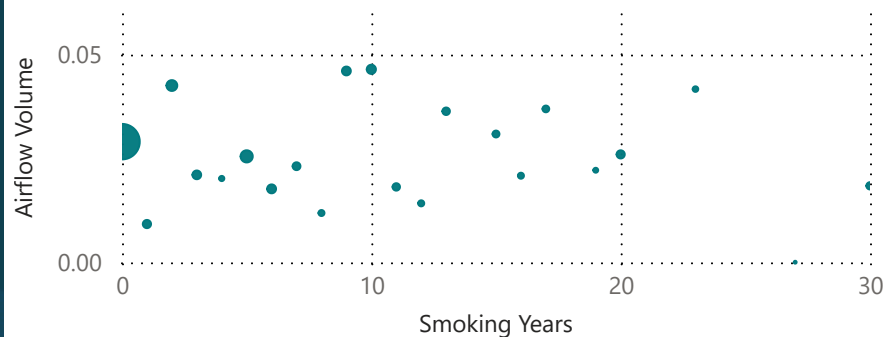
Gender	Breathing Frequency	Breath Strength	Spectral Bandwidth (Hz)
<input checked="" type="checkbox"/> Female	1,457.91	46.11	2,11,928.50
No	970.05	34.29	1,53,337.40
Yes	487.86	11.83	58,591.10
<input checked="" type="checkbox"/> Male	2,123.55	78.86	3,27,329.48
No	1,193.45	46.61	1,95,757.39
Yes	930.10	32.25	1,31,572.09
<b>Total</b>	<b>3,581.46</b>	<b>124.97</b>	<b>5,39,257.99</b>

## Comparing Metrics with Gender

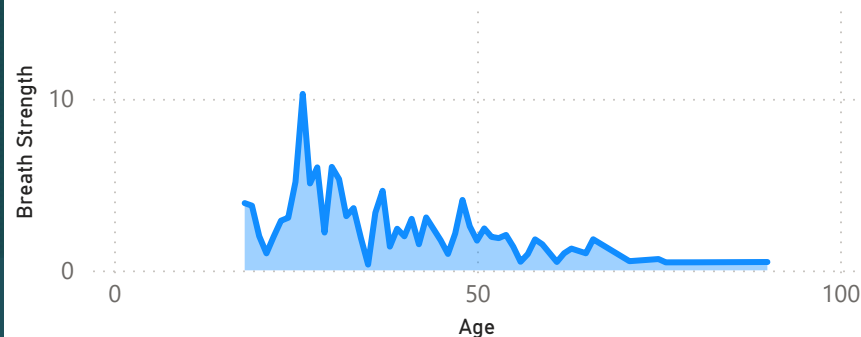
● Spectral Index ● SNR ● Smoking Impact Score



## Airflow Volume and Breath Strength by Smoking Years



## Breath Strength Vs Age



## Risk Status across gender

