



BANK LOAN REPORT

SUMMARY | 2021

Navigate

Summary

Overview

Details

State

All

Grade

All

Month

All

Total Loan Apps

38.6K

MTD
4.3K

MoM
6.9%

Total Funded Amount

\$435.8M

MTD
54.0M

MoM
13.0%

Total Amount Received

\$473.1M

MTD
58.1M

MoM
15.8%

Average Interest Rate

12.05%

MTD
12.4%

MoM
3.5%

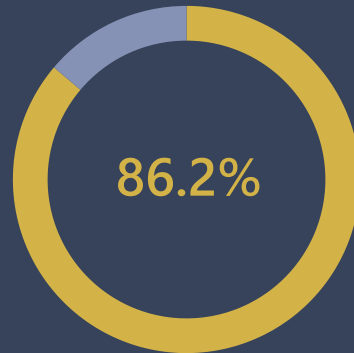
Average DTI

13.33%

MTD
13.7%

MoM
2.7%

Good Loan Issued



Good Loan Apps

33.2K

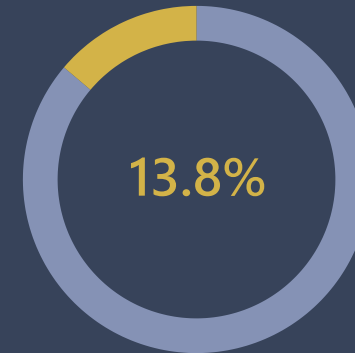
Good Loan Funded Amount

370.2M

Good Loan Amount Received

435.8M

Bad Loan Issued



Bad Loan Apps

5.3K

Bad Loan Funded Amount

65.5M

Bad Loan Amount Received

37.3M

Loan Status

loan_status	Total Loan Apps	Total Funded Amount	Total Amount Received	MTD Loan Apps	MTD Funded Amount	MTD Amount Received	Avg Interest Rate	Avg DTI
Fully Paid	32,145	\$351,358,350	\$411,586,256	3,452	41,302,025	47,815,851	11.64%	13.17%
Charged Off	5,333	\$65,532,225	\$37,284,763	649	8,732,775	5,324,211	13.88%	14.00%
Current	1,098	\$18,866,500	\$24,199,914	213	3,946,625	4,934,318	15.10%	14.72%
Total	38,576	\$435,757,075	\$473,070,933	4,314	53,981,425	58,074,380	12.05%	13.33%



BANK LOAN REPORT

OVERVIEW | 2021

Total Loan Apps

Navigate

Summary

Overview

Details

Loan

All

State

All

Grade

All

Month

All

Total Loan Apps

38.6K

MTD
4.3K

MoM
6.9%

Total Funded Amount

\$435.8M

MTD
54.0M

MoM
13.0%

Total Amount Received

\$473.1M

MTD
58.1M

MoM
15.8%

Average Interest Rate

12.05%

MTD
12.4%

MoM
3.5%

Average DTI

13.33%

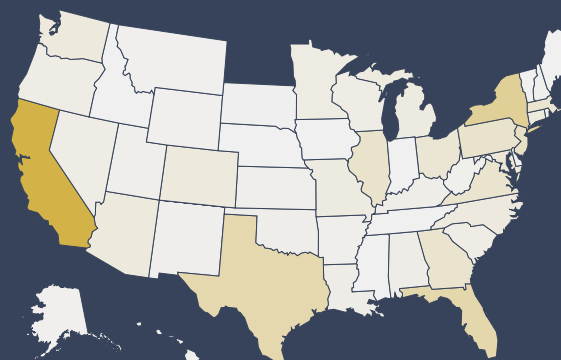
MTD
13.7%

MoM
2.7%

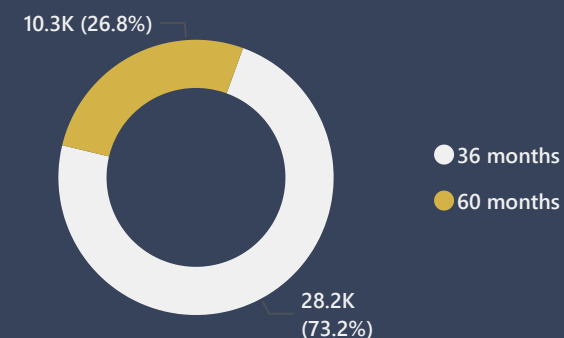
Total Loan Apps by Month



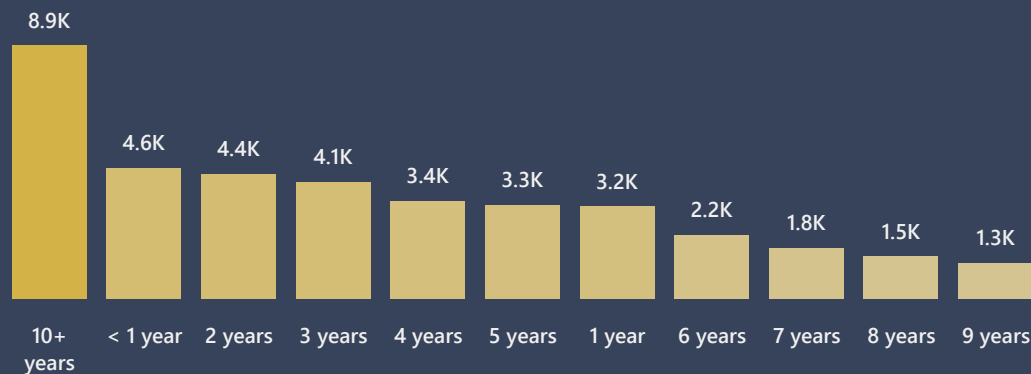
Total Loan Apps by State



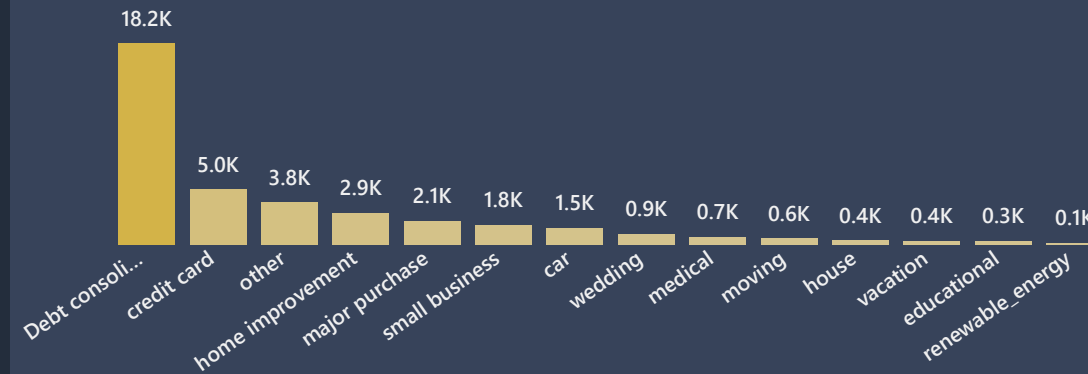
Total Loan Apps by Term



Total Loan Apps by Employee Length



Total Loan Apps by Purpose





BANK LOAN REPORT

DETAILS | 2021

Navigate

Summary

Overview

Details

Total Loan Apps

38.6K

MTD
4.3K

MoM
6.9%

Total Funded Amount

\$435.8M

MTD
54.0M

MoM
13.0%

Total Amount Received

\$473.1M

MTD
58.1M

MoM
15.8%

Average Interest Rate

12.05%

MTD
12.4%

MoM
3.5%

Average DTI

13.33%

MTD
13.7%

MoM
2.7%

ID	Purpose	Home Ownership	Grade	Sub Grade	Issue Date	Total Funded Amount	Int Rate	Installment	Total Amount Received
54734	Debt consolidation	RENT	B	B4	9 August, 2021	\$25,000	11.89%	829.10	\$29,330
55742	credit card	RENT	B	B5	8 May, 2021	\$7,000	10.71%	228.22	\$8,216
57245	Debt consolidation	OWN	C	C2	10 March, 2021	\$1,200	13.11%	40.50	\$1,458
57416	Debt consolidation	RENT	C	C3	9 November, 2021	\$10,800	13.57%	366.86	\$13,208
58915	Debt consolidation	RENT	B	B3	8 April, 2021	\$7,500	10.08%	162.34	\$5,844
59006	credit card	MORTGAGE	C	C5	9 September, 2021	\$3,000	14.26%	102.92	\$3,705
61390	credit card	MORTGAGE	A	A5	10 February, 2021	\$4,000	7.88%	125.13	\$4,452
61419	Debt consolidation	RENT	D	D2	10 February, 2021	\$5,600	14.96%	194.02	\$6,475
62102	Debt consolidation	RENT	B	B1	10 April, 2021	\$3,200	9.88%	103.08	\$3,414
65426	car	MORTGAGE	B	B1	9 August, 2021	\$4,000	11.14%	131.22	\$2,755
65640	home improvement	MORTGAGE	C	C2	8 May, 2021	\$5,000	11.34%	87.19	\$3,154
66431	Debt consolidation	RENT	B	B5	9 February, 2021	\$2,525	12.21%	84.12	\$3,028
66749	Debt consolidation	MORTGAGE	C	C4	8 December, 2021	\$10,625	13.47%	360.43	\$12,975
66943	Debt consolidation	RENT	B	B4	10 August, 2021	\$2,800	11.49%	61.57	\$3,144
66964	Debt consolidation	MORTGAGE	D	D3	8 June, 2021	\$7,500	13.24%	253.58	\$9,129
67503	Debt consolidation	MORTGAGE	A	A4	9 October, 2021	\$10,000	8.59%	316.11	\$11,280
68163	small business	MORTGAGE	A	A3	10 February, 2021	\$3,000	7.14%	92.82	\$3,342
68381	Debt consolidation	RENT	A	A5	8 March, 2021	\$6,625	8.63%	209.54	\$7,542
68817	major purchase	MORTGAGE	C	C1	8 March, 2021	\$10,000	11.03%	327.53	\$11,709
68926	moving	RENT	D	D2	8 August, 2021	\$2,300	13.17%	77.69	\$2,797