

PROJECT REPORT TEMPLTE

Creating Dynamic Virtual Zoom Backgrounds

1. INTRODUCTION

1.1 over view

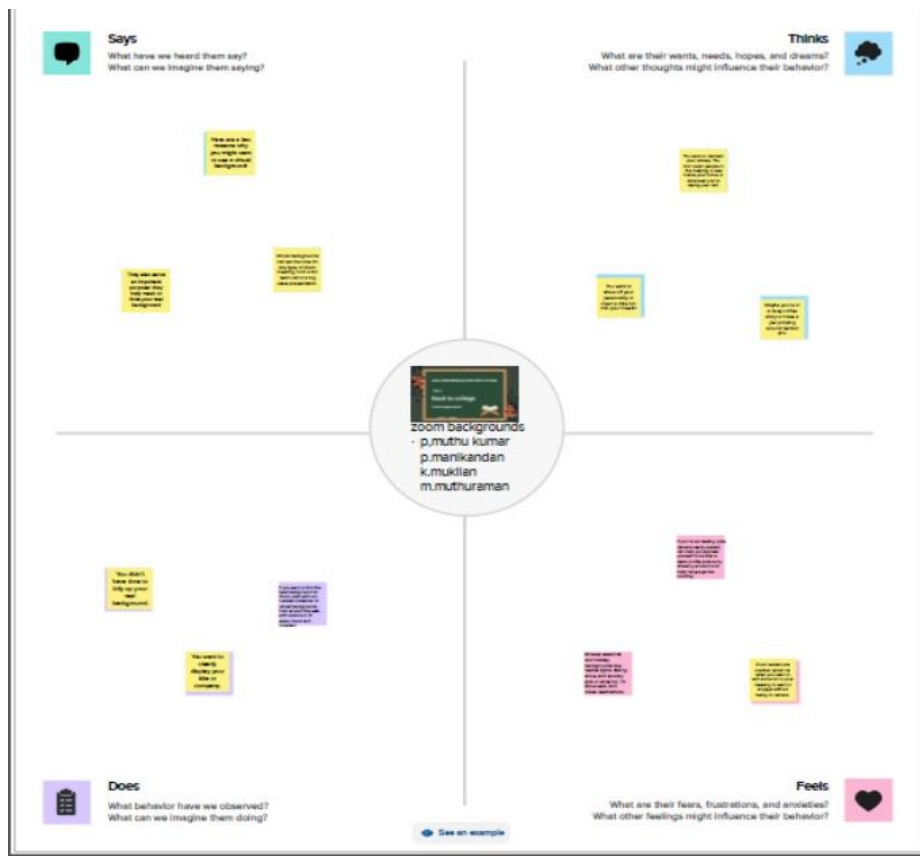
The "Creating Dynamic Virtual Zoom Backgrounds" project aims to develop a collection of visually appealing and professionally designed Zoom backgrounds that enhance online interactions, making virtual meetings, presentations, and events more engaging and visually impactful.

1.2 Purpose

- ✓ Small and Convenient
- ✓ Affordable Advertisement
- ✓ Give A visual aid to Remember your Teaching
- ✓ Build Brand Recognition and Trust
- ✓ Best practices when using a virtual background in Zoom
- ✓ Business Cards Create and professinal Image credible

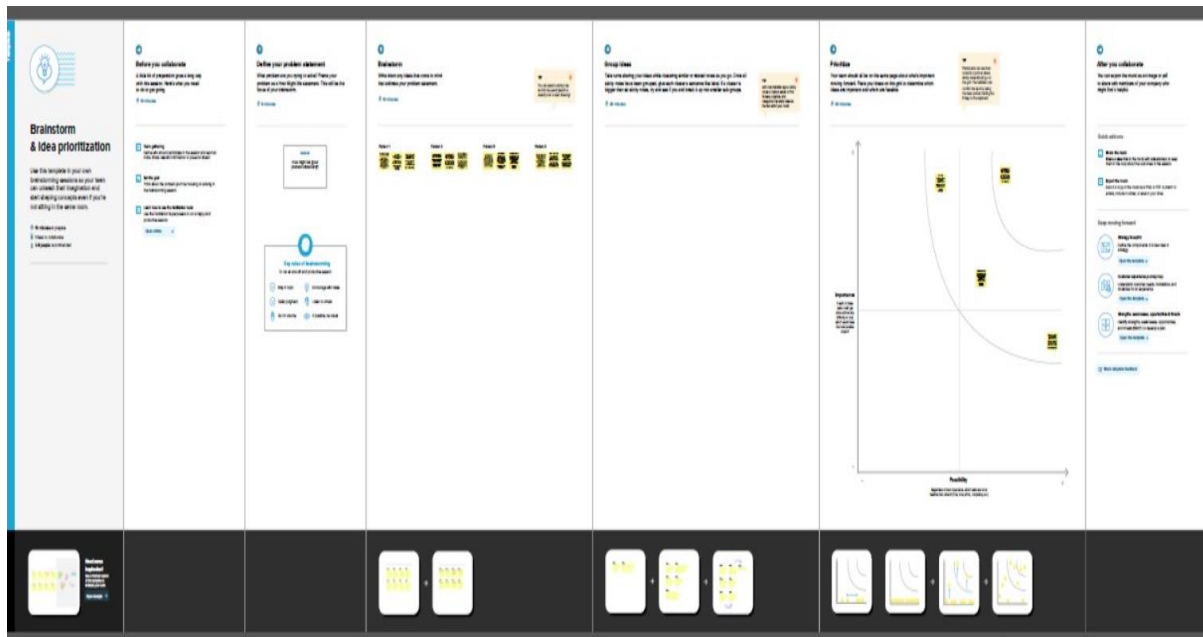
2. Problem Definition & Design Thinking

2.1 Empathy Map

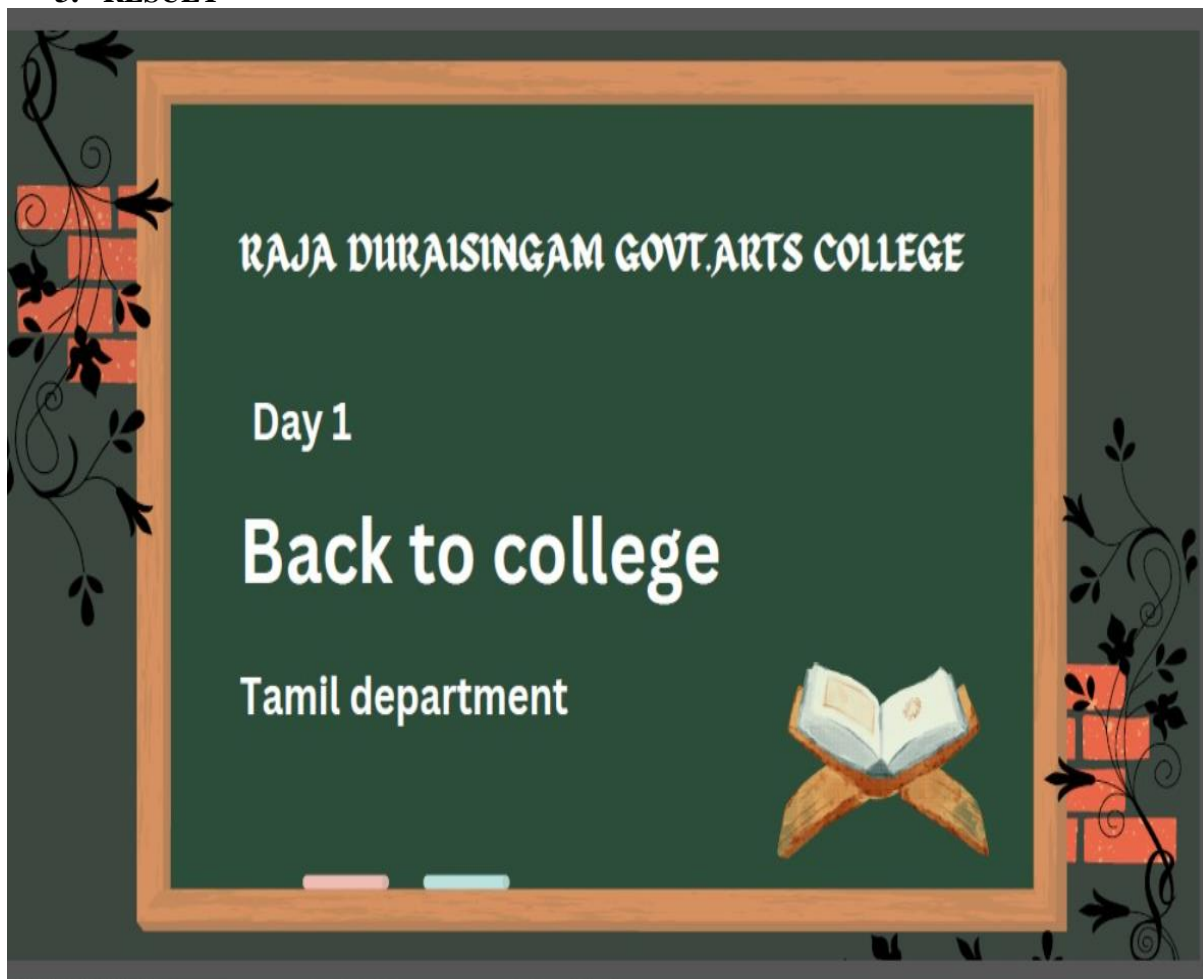


2.2

Ideation & Brainstorming Map



3. RESULT



ZOOM BACKGROUND

4. ADVANTAGES & DISADVANTAGES

ADVANTAGES

- * Canva is very simple to use and user friendly
- * Canva provides social media templates
- * Canva offers a professional look
- * Team access
- * As well as million of image

DISADVANTAGES

- * The free version is limited
- * Unique elements cannot be created
- * limited export settings
- * Alignment concerns
- * Unable to move one design to another design

APPLICATIONS

- * We create a Canva account
- * Choose our design type
- * And we used Zoom background template
- * we uploaded our background image
- * we used uploading photos, and adding text, and used to editing elements, and change fonts
- * Added to the Time icon, Clander design of corner.
- * we created to Zoom background
- * Finally, we downloaded a design

CONCLUSION

People in our team worked together to make a business card on the topic "Designing Virtual Zoom Backgrounds " through this, a company's Meeting, teaching Fields. Canva is an essential tool for most business and Teaching. It is easy to use offers a wide range of templates, its affordable, customizable and helps business with their branding. Graphic designing can be learned through this project.