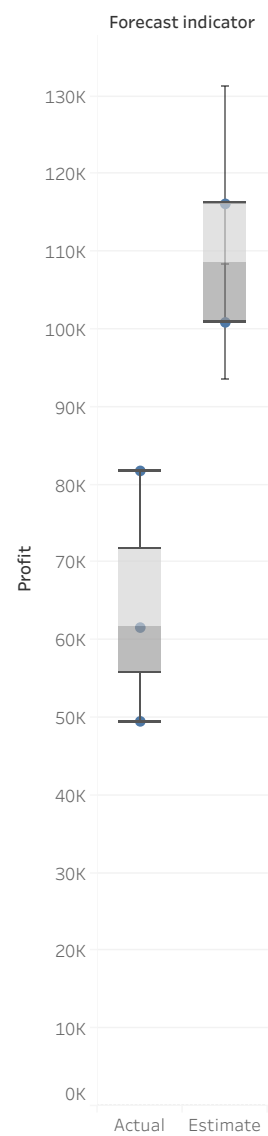



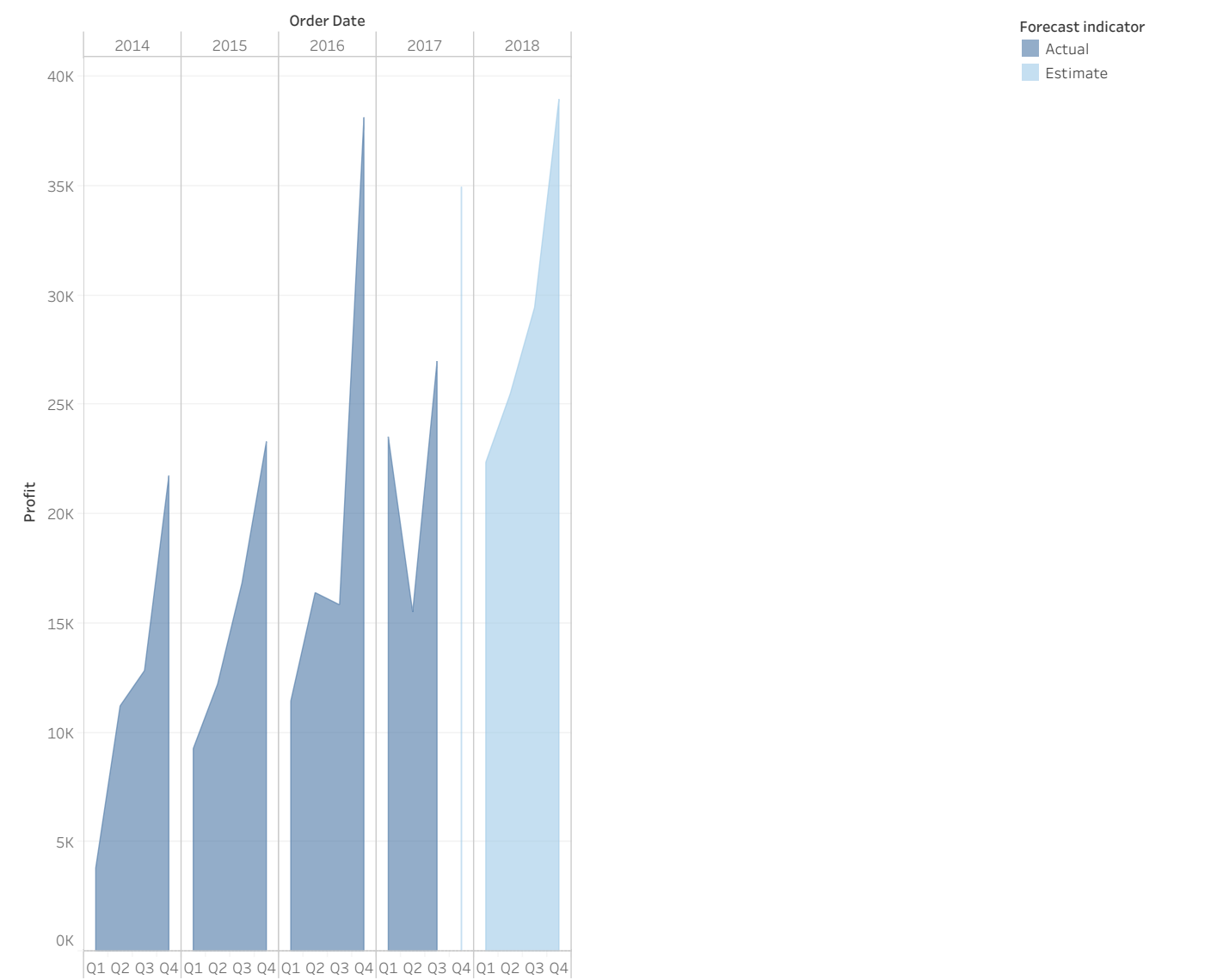
# Story 1

This sheet describes the profit of the prod..	This sheet describes the profit of the prod..	This sheet describes the profit of the prod..	This sheet describes the profit of the prod..	dashboard of first four sheets.	trend line for order date and profit in yea..	cluster
---	---	---	---	---------------------------------	---	---------



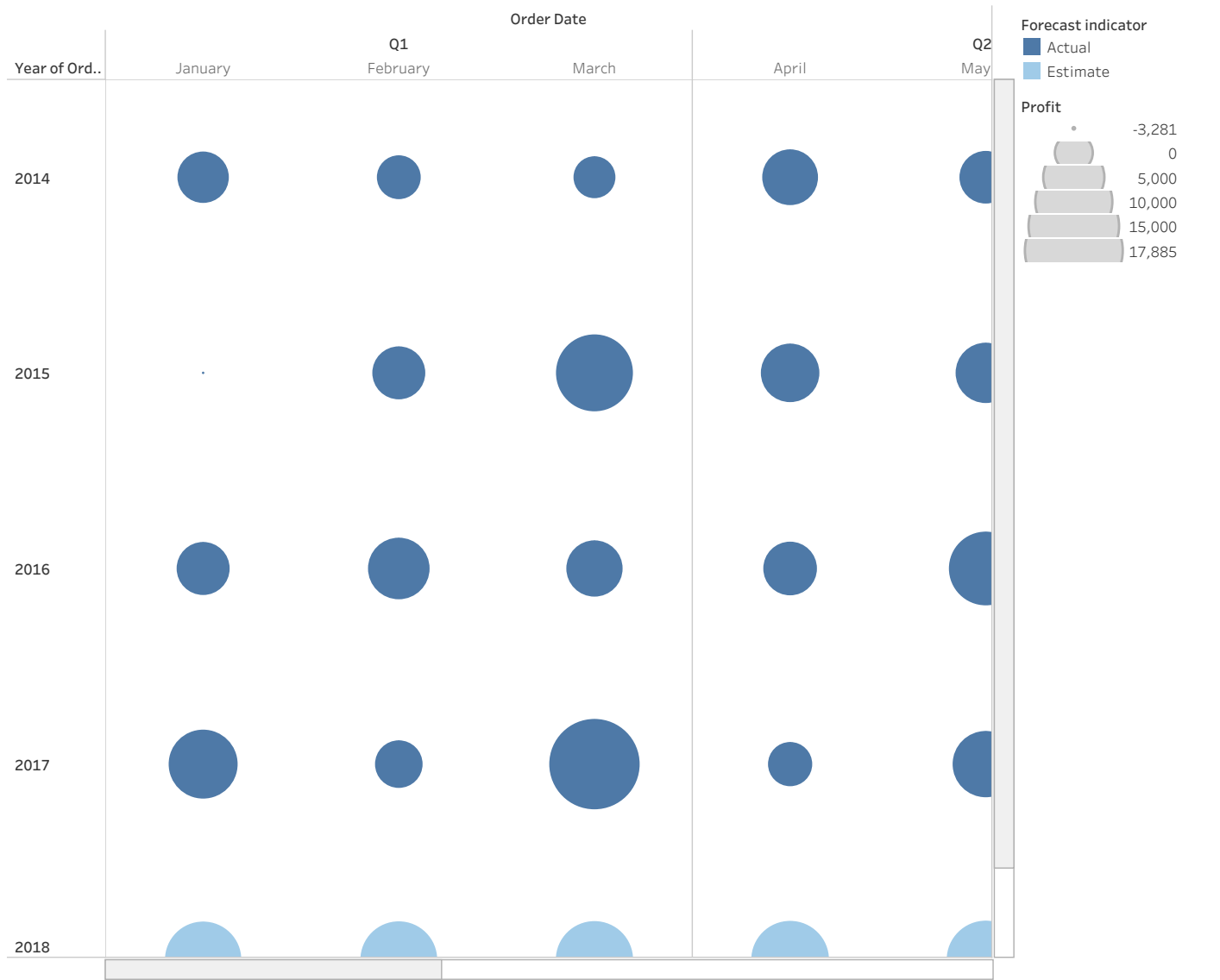
# Story 1

This sheet describes the profit of the prod..	<b>This sheet describes the profit of the prod..</b>	This sheet describes the profit of the prod..	This sheet describes the profit of the prod..	dashboard of first four sheets.	trend line for order date and profit in yea..	cluster
---	--	---	---	---------------------------------	---	---------



Story 1

This sheet describes the profit of the prod..	This sheet describes the profit of the prod..	This sheet describes the profit of the prod..	This sheet describes the profit of the prod..	dashboard of first four sheets.	trend line for order date and profit in yea..	cluster
---	---	---	---	---------------------------------	---	---------



## Story 1

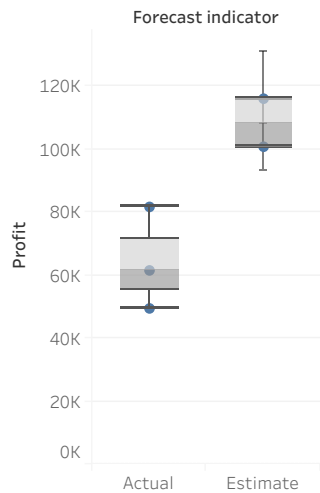
This sheet describes the pr..	This sheet describes the profit of the prod..	This sheet describes the profit of the prod..	<b>This sheet describes the profit of the prod..</b>	dashboard of first four sheets.	trend line for order date and profit in yea..	cluster
-------------------------------	---	---	--	---------------------------------	---	---------

	Order Date															2014
																Q1
																January
Forecast in..	3	4	5	6	7	8	9	10	11	12	13	14	15	16	17	
Actual	6	-66	5	1,358	-72		11	23	3		674	-53	66	-6		
Estimate																

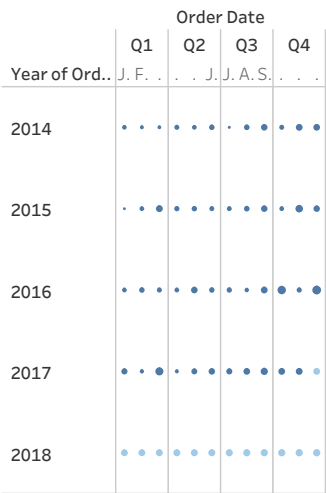
Story 1

This sheet describes th..	This sheet describes the profit of the prod..	This sheet describes the profit of the prod..	This sheet describes the profit of the prod..	dashboard of first four sheets.	trend line for order date and profit in yea..	cluster
---------------------------	---	---	---	---------------------------------	---	---------

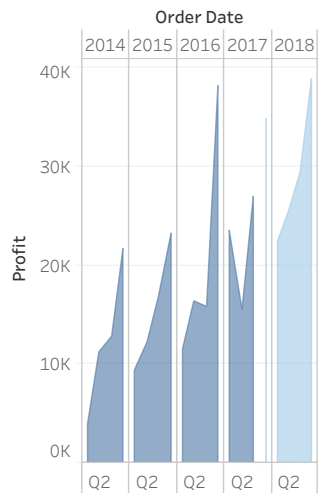
Sheet 1



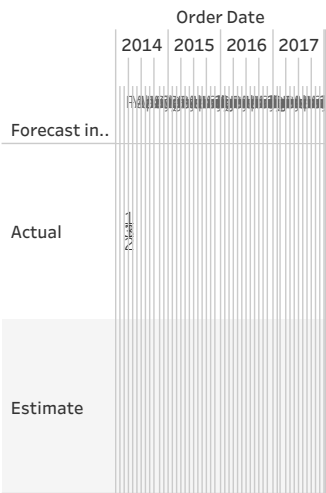
Sheet 3



Sheet 2

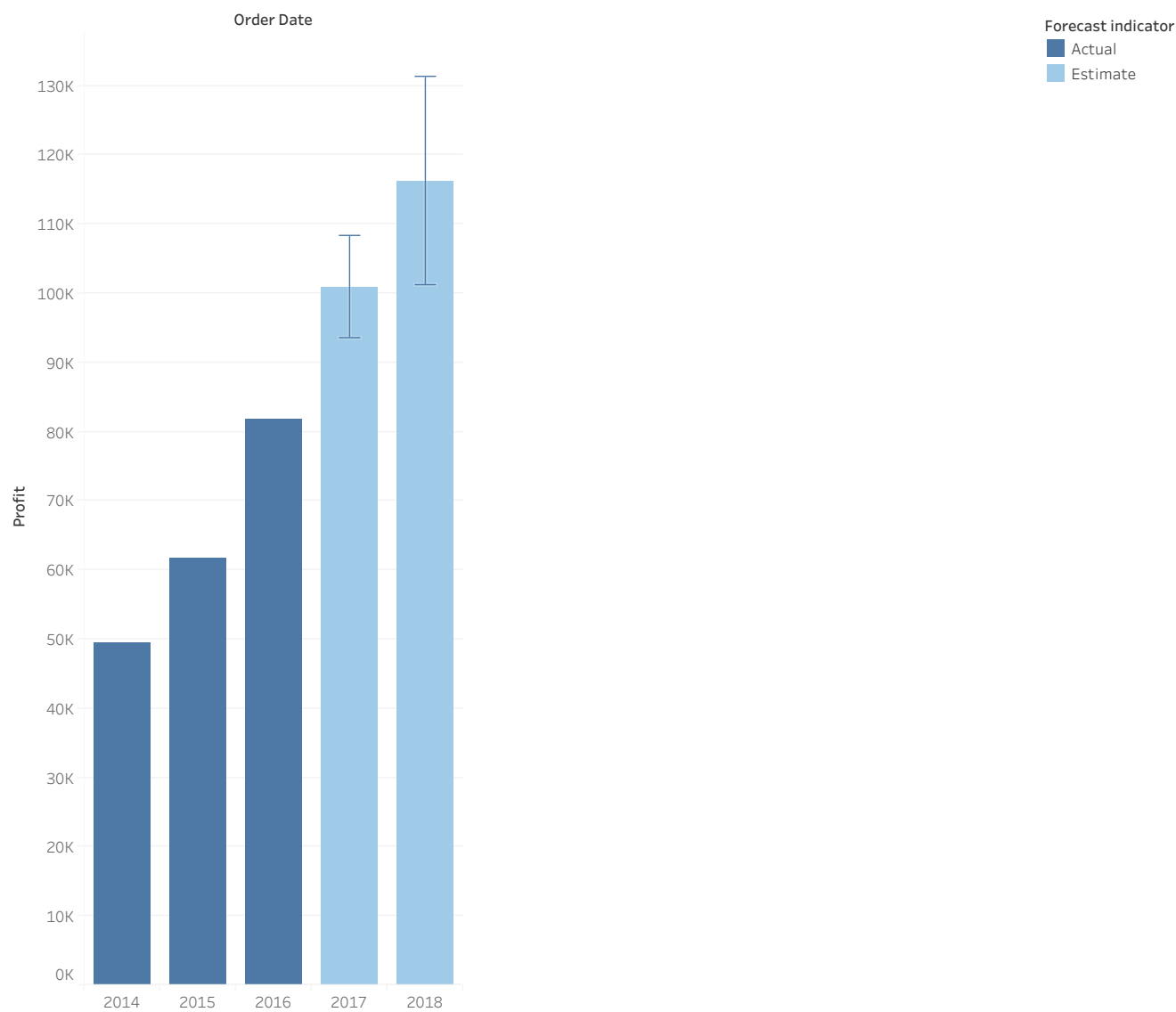


Sheet 4



# Story 1

This sheet describes th..	This sheet describes the profit of the prod..	This sheet describes the profit of the prod..	This sheet describes the profit of the prod..	dashboard of first four sheets.	trend line for order date and profit in yea..	cluster
---------------------------	---	---	---	---------------------------------	---	---------



# Story 1

This sheet describes th..	This sheet describes the profit of the prod..	This sheet describes the profit of the prod..	This sheet describes the profit of the prod..	dashboard of first four sheets.	trend line for order date and profit in yea..	cluster
---------------------------	---	---	---	---------------------------------	---	---------

