

# Super-Store Sales Dashboard

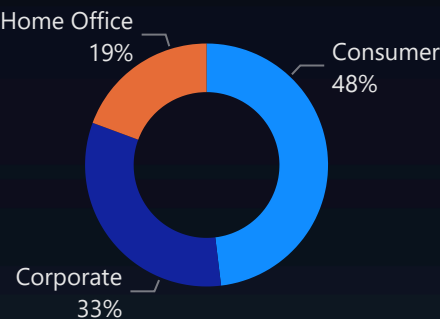
Central

East

South

West

## Sum of Sales by Segment



1.6M

Sum of Sales

22K

Sum of Quantity

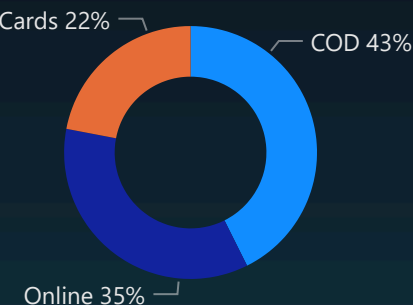
175K

Sum of Profit

4

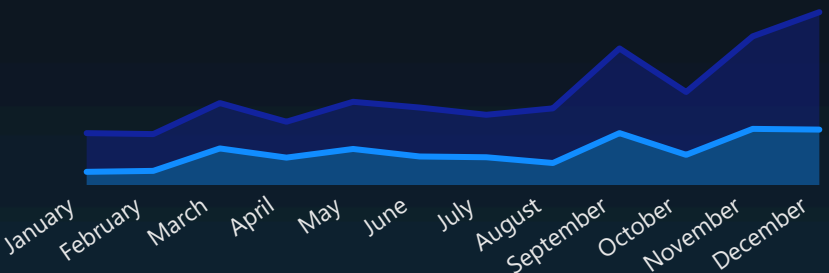
Average of Avera...

## Sum of Sales by Payment Mode



## Sum of Sales by Month and Year

Year ● 2019 ● 2020



## Sum of Sales by Category

Office Su...

0.64M

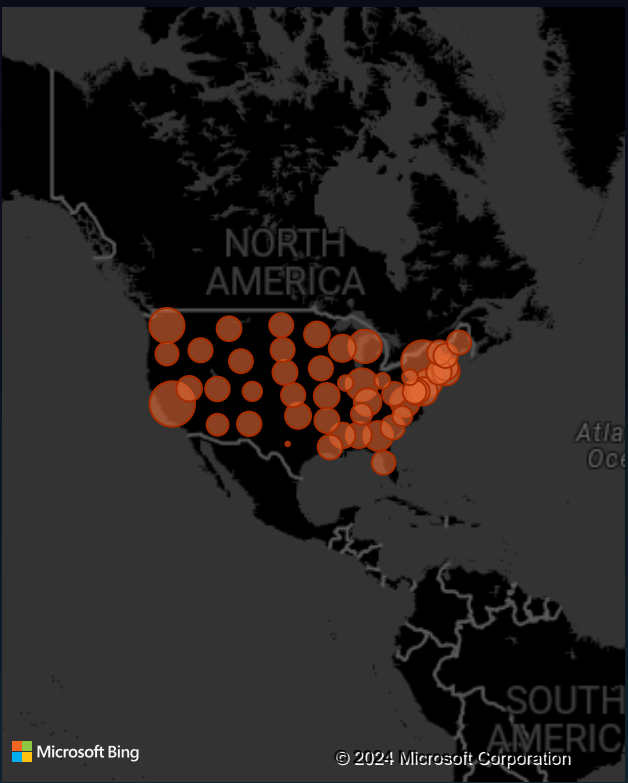
Technology

0.47M

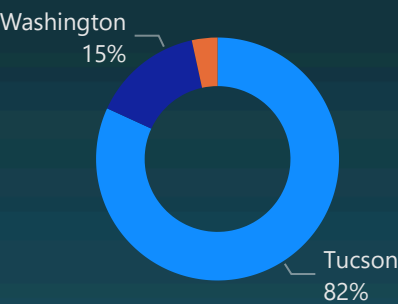
Furniture

0.45M

## Sum of Profit by State

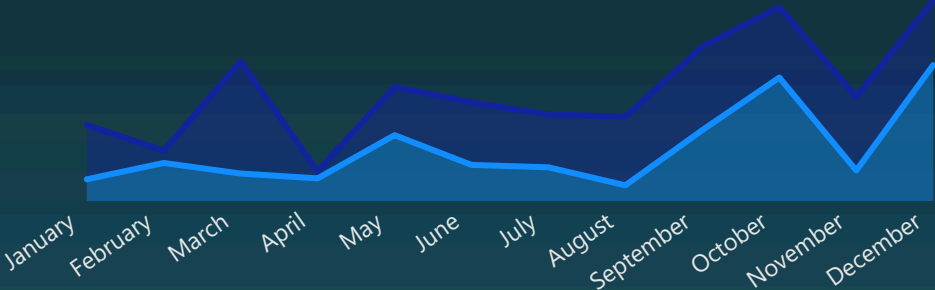


## Sum of Sales by City



## Sum of Profit by Month and Year

Year ● 2019 ● 2020



## Sum of Sales by Sub-Category

Storage

0.15M

Tables

0.12M

Supplies

0.04M

## Sum of Sales by Ship Mode

Standard Class

0.18M

Second Class

0.07M

First Class

0.04M

Same Day

0.02M