

Shortlisted candidates based on parameters

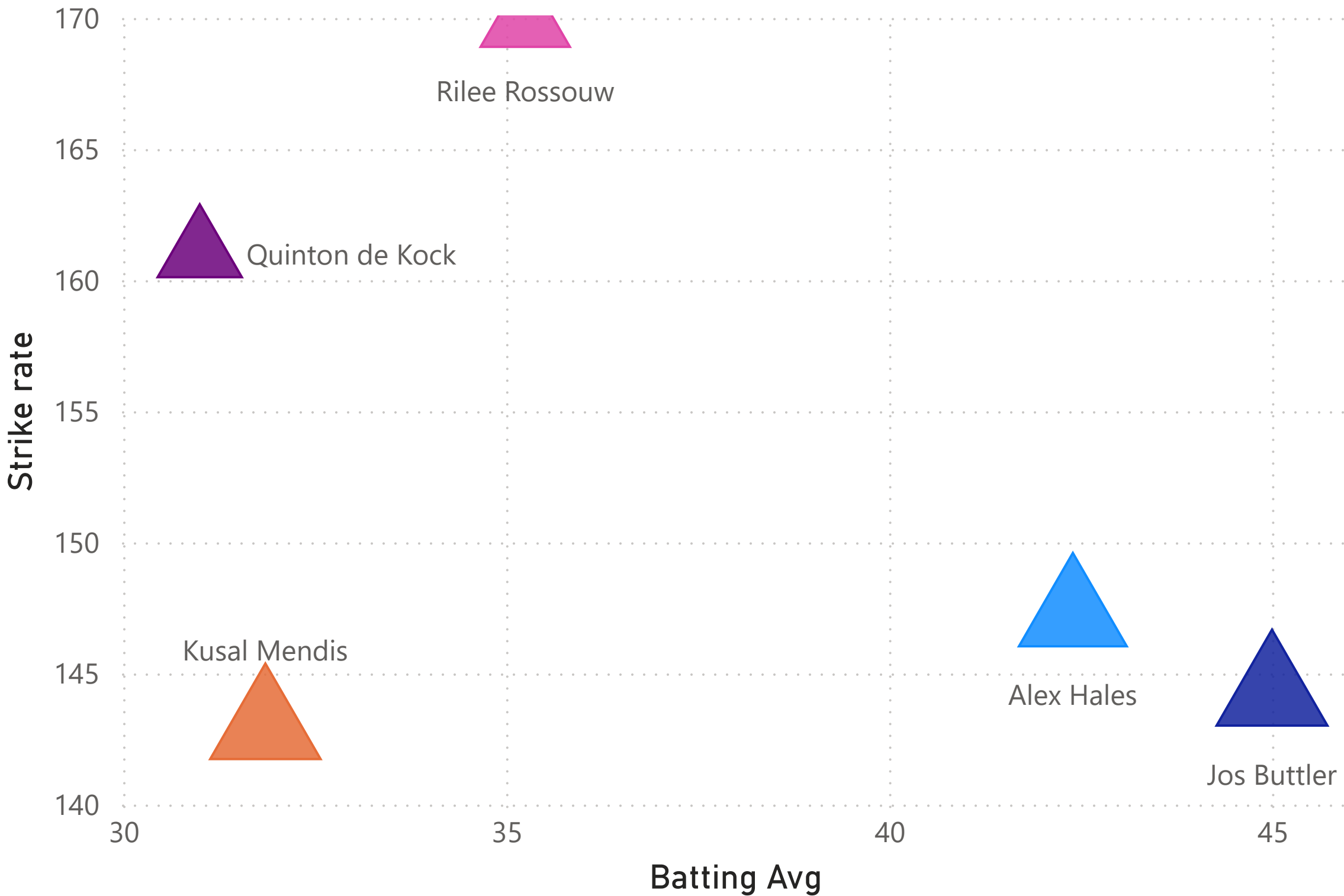
| name            | team         | battingStyle   | Total Innings Batted | Total Runs | total balls faced | Boundary % | Strike rate | Batting Avg | Batting Position |
|-----------------|--------------|----------------|----------------------|------------|-------------------|------------|-------------|-------------|------------------|
| Jos Buttler     | England      | Right hand Bat | 6                    | 225        | 156               | 61.33%     | 144.23      | 45.00       | 1.00             |
| Alex Hales      | England      | Right hand Bat | 6                    | 212        | 144               | 64.15%     | 147.22      | 42.40       | 2.00             |
| Rilee Rossouw   | South Africa | Left hand Bat  | 4                    | 141        | 83                | 63.83%     | 169.88      | 35.25       | 3.00             |
| Kusal Mendis    | Sri Lanka    | Right hand Bat | 8                    | 223        | 156               | 57.40%     | 142.95      | 31.86       | 2.00             |
| Quinton de Kock | South Africa | Left hand Bat  | 5                    | 124        | 77                | 75.81%     | 161.04      | 31.00       | 2.00             |
| Total           |              |                | 29                   | 925        | 616               | 63.35%     | 150.16      | 37.00       | 2.00             |

stage

☐ Qualifier

☐ Super 12

Players by Bat Avg & Strike Rate



Consolidated Parameters

20.16

Batting Avg

117.08

Strike rate

50.34%

Boundary %

13.65

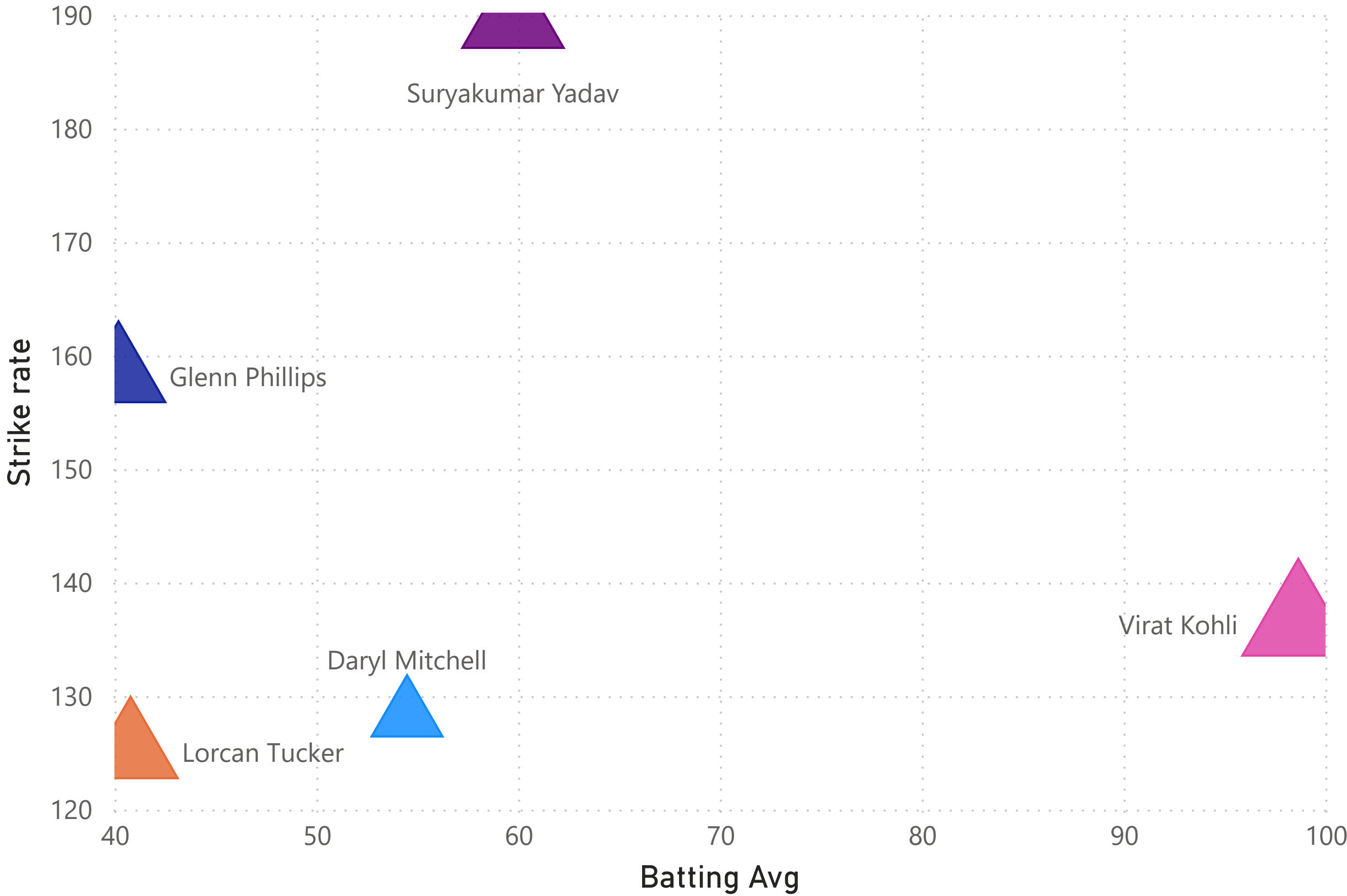
Average balls Faced

Shortlisted candidates based on parameters

- stage
- Qualifier
  - Super 12

| name             | team        | battingStyle   | Total Innings Batted | Total Runs | Average balls Faced | Strike rate | Batting Avg | Batting Position | Boundary % |
|------------------|-------------|----------------|----------------------|------------|---------------------|-------------|-------------|------------------|------------|
| Virat Kohli      | India       | Right hand Bat | 6                    | 296        | 36.17               | 136.41      | 98.67       | 3.00             | 50.00%     |
| Glenn Phillips   | New Zealand | Right hand Bat | 5                    | 201        | 25.40               | 158.27      | 40.20       | 4.00             | 61.69%     |
| Lorcan Tucker    | Ireland     | Right hand Bat | 7                    | 204        | 23.29               | 125.15      | 40.80       | 3.00             | 49.02%     |
| Daryl Mitchell   | New Zealand | Right hand Bat | 4                    | 109        | 21.25               | 128.24      | 54.50       | 6.00             | 23.85%     |
| Suryakumar Yadav | India       | Right hand Bat | 6                    | 239        | 21.00               | 189.68      | 59.75       | 4.00             | 66.11%     |
| Total            |             |                | 28                   | 1049       | 25.64               | 146.10      | 55.21       | 4.00             | 53.00%     |

Players by Bat Avg & Strike Rate



Consolidated Parameters

20.16

Batting Avg

117.08

Strike rate

13.65

Average balls Faced

stage

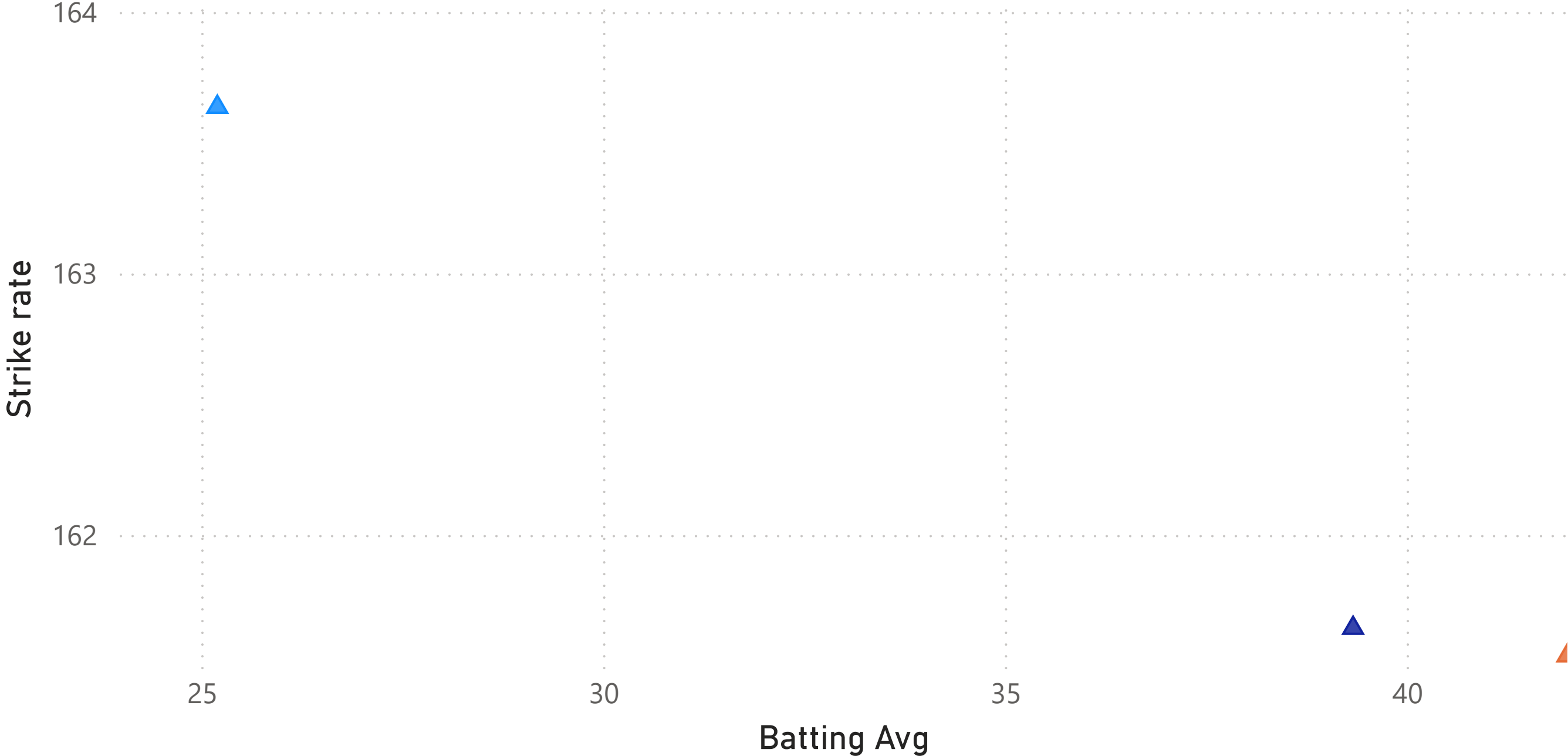
Qualifier

Super 12

| name           | team      | battingStyle   | bowlingStyle          | Total Innings Batted | Total Runs | total balls faced | Strike rate | Batting Avg | Batting Position | Boundary % | wickets | Economy | balls Bowled | Bowling Strike Rate |
|----------------|-----------|----------------|-----------------------|----------------------|------------|-------------------|-------------|-------------|------------------|------------|---------|---------|--------------|---------------------|
| Glenn Maxwell  | Australia | Right hand Bat | Right arm Offbreak    | 4                    | 118        | 73                | 161.64      | 39.33       | 5.00             | 67.80%     | 3       | 6.00    | 19           | 6.52                |
| Marcus Stoinis | Australia | Right hand Bat | Right arm Medium      | 4                    | 126        | 78                | 161.54      | 42.00       | 5.00             | 65.08%     | 1       | 9.67    | 54           | 54.00               |
| Sikandar Raza  | Zimbabwe  | Right hand Bat | Right arm Offbreak    | 8                    | 219        | 148               | 147.97      | 27.38       | 5.00             | 59.36%     | 10      | 6.50    | 144          | 14.40               |
| Curtis Campher | Ireland   | Right hand Bat | Right arm Medium fast | 6                    | 126        | 77                | 163.64      | 25.20       | 6.00             | 47.62%     | 2       | 9.25    | 48           | 24.00               |
| Total          |           |                |                       | 22                   | 589        | 376               | 156.65      | 31.00       | 5.00             | 59.76%     | 16      | 7.61    | 265          | 16.55               |

Batting Avg and Strike rate by name and name

name ▲Curtis Campher ▲Glenn Maxwell ▲Marcus Stoinis



20.16

Batting Avg

117.08

Strike rate

18.43

Bowling Strike Rate

7.32

Economy

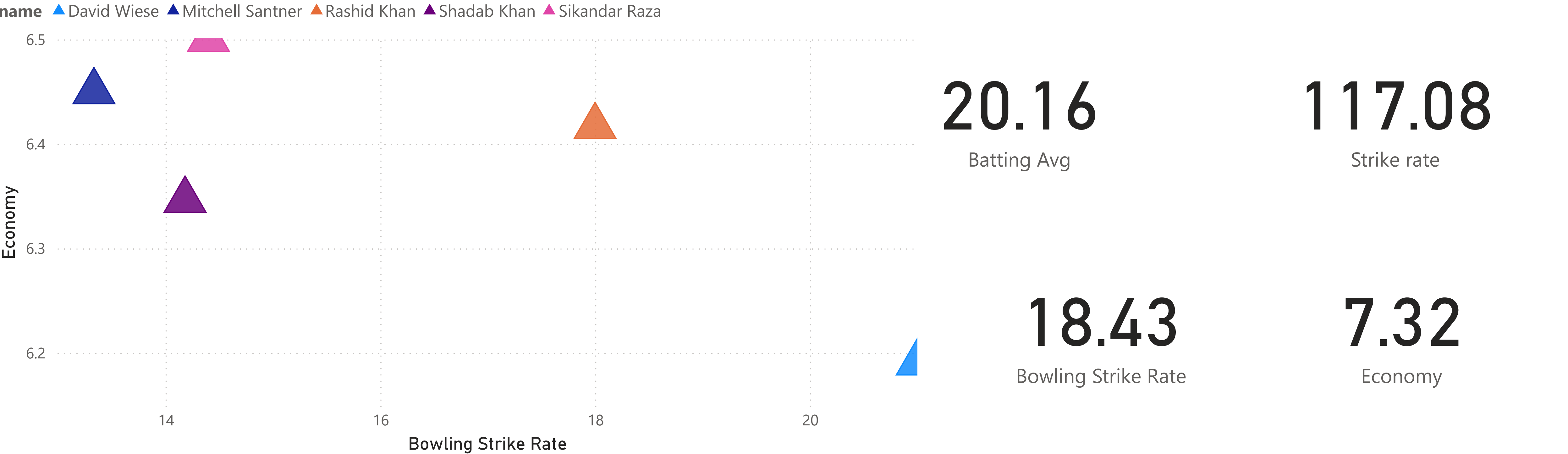
stage

Qualifier

Super 12

| name             | team        | battingStyle   | bowlingStyle           | Total Innings Batted | Total Runs | Total Innings Bowled | Strike rate | Batting Avg | Batting Position | wickets | Economy | balls Bowled | Bowling Strike Rate |
|------------------|-------------|----------------|------------------------|----------------------|------------|----------------------|-------------|-------------|------------------|---------|---------|--------------|---------------------|
| Rashid Khan      | Afghanistan | Right hand Bat | Legbreak Googly        | 3                    | 57         | 3                    | 178.13      | 28.50       | 8.00             | 4       | 6.42    | 72           | 18.00               |
| Sikandar Raza    | Zimbabwe    | Right hand Bat | Right arm Offbreak     | 8                    | 219        | 8                    | 147.97      | 27.38       | 5.00             | 10      | 6.50    | 144          | 14.40               |
| Mitchell Santner | New Zealand | Left hand Bat  | Slow Left arm Orthodox | 3                    | 27         | 5                    | 168.75      | 27.00       | 7.00             | 9       | 6.45    | 120          | 13.33               |
| Shadab Khan      | Pakistan    | Right hand Bat | Legbreak               | 6                    | 98         | 7                    | 168.97      | 24.50       | 6.00             | 11      | 6.35    | 156          | 14.18               |
| Total            |             |                |                        | 20                   | 401        | 21                   | 157.87      | 26.73       | 6.00             | 34      | 6.43    | 492          | 14.47               |

Bowling Strike Rate and Economy by name and name



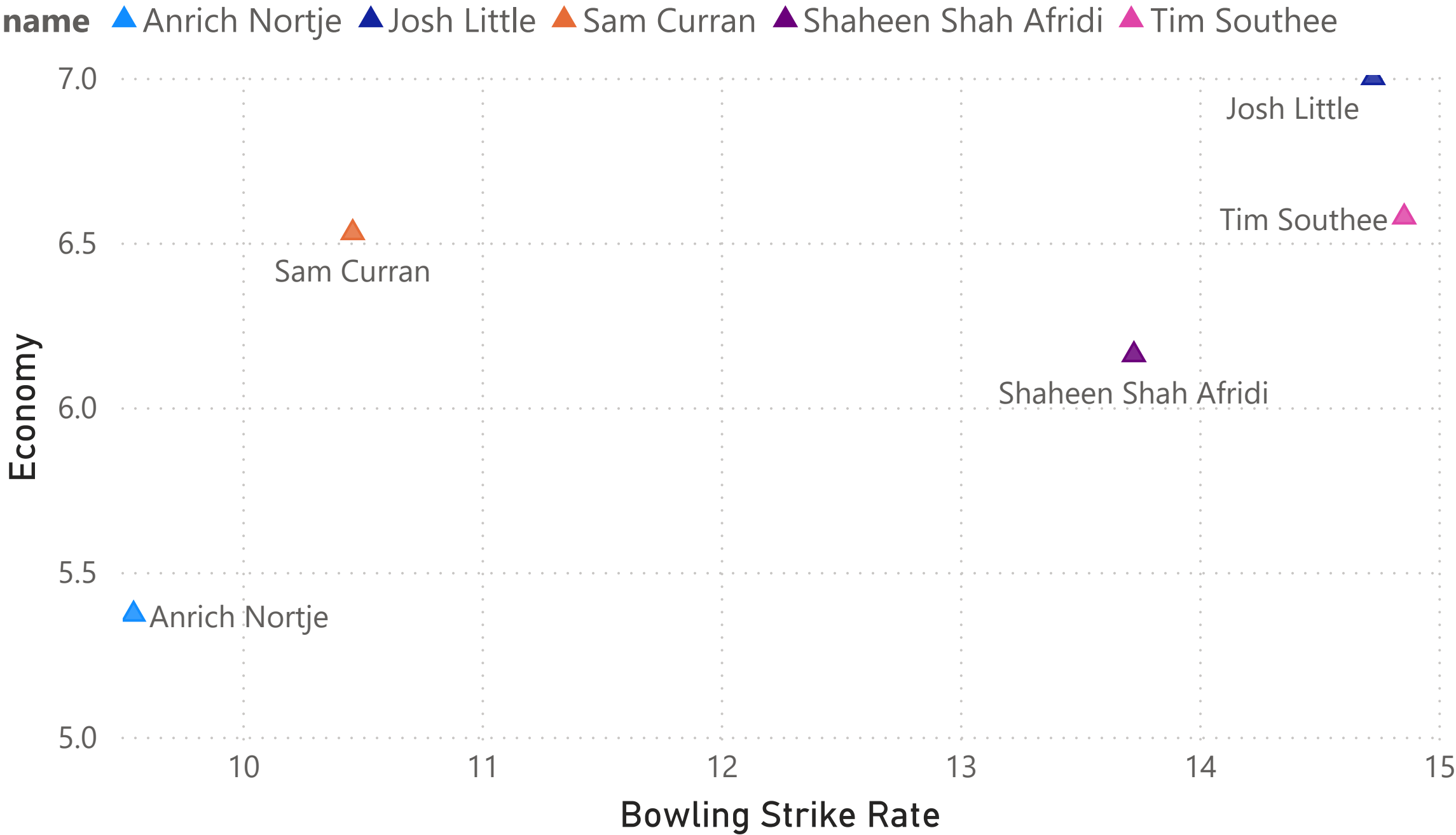
stage

Qualifier

Super 12

| name                | team         | bowlingStyle          | Total Innings Bowled | Runs Conceded | wickets | Bowling Average | balls Bowled | Economy | Bowling Strike Rate |
|---------------------|--------------|-----------------------|----------------------|---------------|---------|-----------------|--------------|---------|---------------------|
| Anrich Nortje       | South Africa | Right arm Fast        | 5                    | 94            | 11      | 8.55            | 105          | 5.37    | 9.55                |
| Sam Curran          | England      | Left arm Medium fast  | 6                    | 148           | 13      | 11.38           | 136          | 6.53    | 10.46               |
| Shaheen Shah Afridi | Pakistan     | Left arm Fast         | 7                    | 155           | 11      | 14.09           | 151          | 6.16    | 13.73               |
| Josh Little         | Ireland      | Left arm Fast medium  | 7                    | 189           | 11      | 17.18           | 162          | 7.00    | 14.73               |
| Tim Southee         | New Zealand  | Right arm Medium fast | 5                    | 114           | 7       | 16.29           | 104          | 6.58    | 14.86               |
| Total               |              |                       | 24                   | 700           | 53      | 13.21           | 658          | 6.38    | 12.42               |

Bowling Strike Rate and Economy by name and name



18.43

Bowling Strike Rate

7.32

Economy

22.50

Bowling Average

40.26%

Dot ball %



name

🔍

Search

☐

Aaron Finch

☐

Aayan Afzal Khan

☐

Adam Zampa

☐

Adil Rashid

☐

Afif Hossain

☐

Ahmed Raza

☐

Aiden Markram

☐

Akeal Hosein

☐

Alex Hales

☐

Alishan Sharafu

☐

Alzarri Joseph

☐

Andy Balbirnie

☒

Anrich Nortje

☐

Arshdeep Singh

☐

Aryan Lakra

☐

Ashton Agar

☐

Asif Ali

☐

Axar Patel

☐

Azmatullah Omar...

☐

Babar Azam

☐










Barry McCarthy

☐

Bas de Leede

☐

Basil Hameed

| name                | image   | team         | playingRole         | Batting Avg | Strike rate | bowlingStyle                         | Economy | Bow |
|---------------------|---|--------------|---------------------|-------------|-------------|--------------------------------------|---------|-----|
| Suryakumar Yadav    |    | India        | Batter              | 59.75       | 189.68      | Right arm Medium, Right arm Offbreak |         |     |
| Shaheen Shah Afridi |    | Pakistan     | Bowler              | 11.00       | 183.33      | Left arm Fast                        | 6.16    |     |
| Rilee Rossouw       |    | South Africa | Top order Batter    | 35.25       | 169.88      | Right arm Offbreak                   |         |     |
| Shadab Khan         |    | Pakistan     | Allrounder          | 24.50       | 168.97      | Legbreak                             | 6.35    |     |
| Marcus Stoinis      |   | Australia    | Batting Allrounder  | 42.00       | 161.54      | Right arm Medium                     | 9.67    |     |
| Glenn Phillips      |  | New Zealand  | Wicketkeeper Batter | 40.20       | 158.27      | Right arm Offbreak                   |         |     |
| Sikandar Raza       |  | Zimbabwe     | Batting Allrounder  | 27.38       | 147.97      | Right arm Offbreak                   | 6.50    |     |
| Jos Buttler         |  | England      | Wicketkeeper Batter | 45.00       | 144.23      |                                      |         |     |
| Virat Kohli         |  | India        | Top order Batter    | 98.67       | 136.41      | Right arm Medium                     |         |     |
| Total               |   |              |                     | 39.60       | 154.54      |                                      | 6.47    |     |