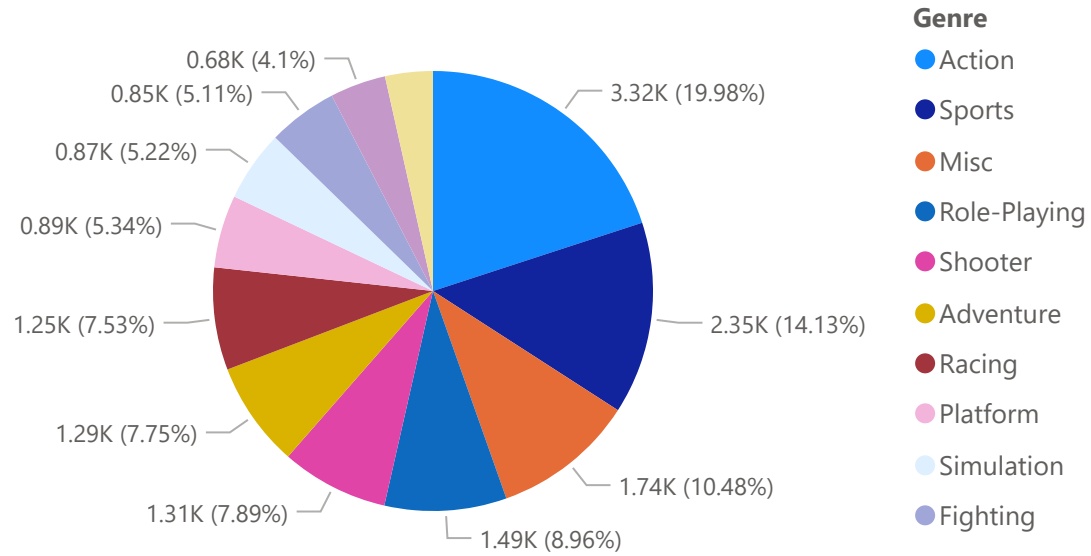
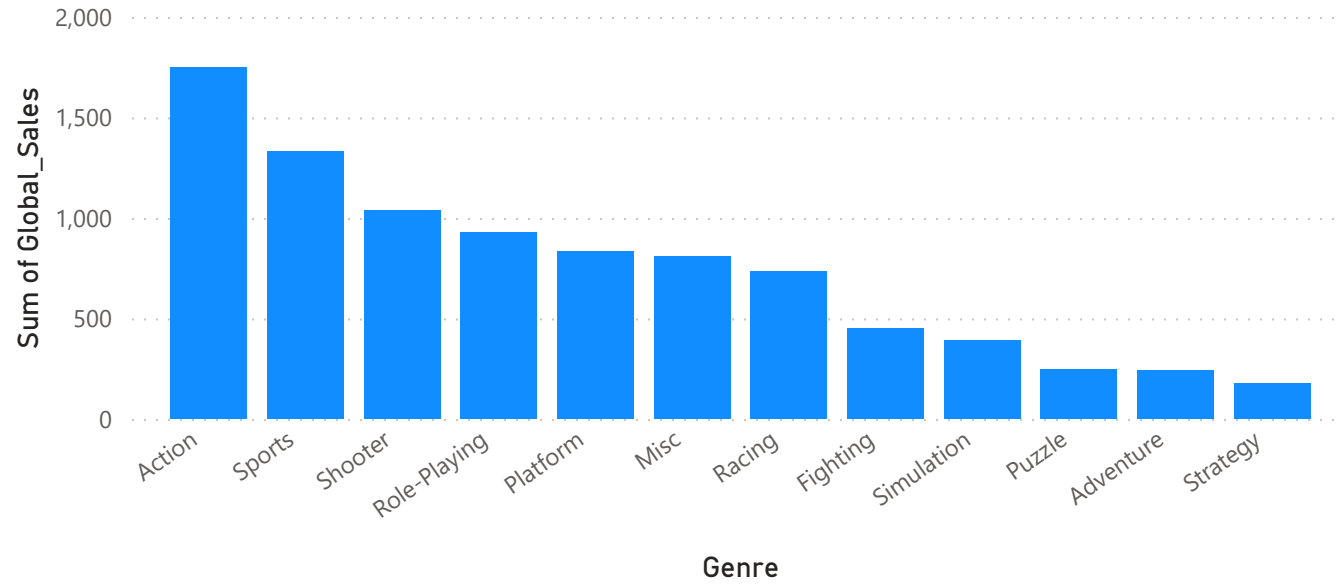


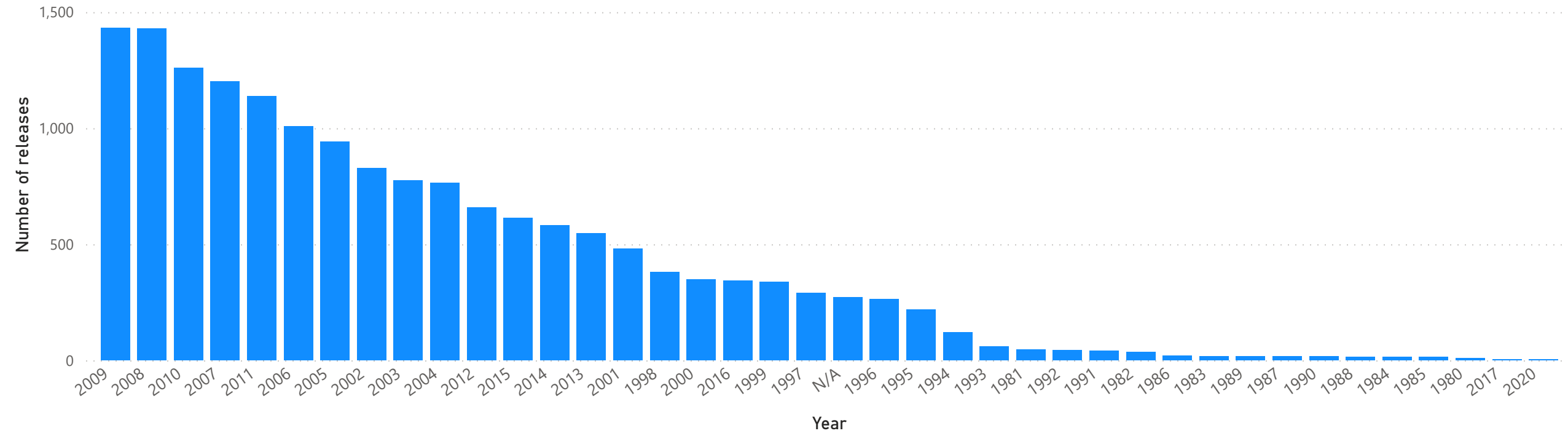
Distribution of Games Across Genres (1)



Sum of Global_Sales by Genre (7)

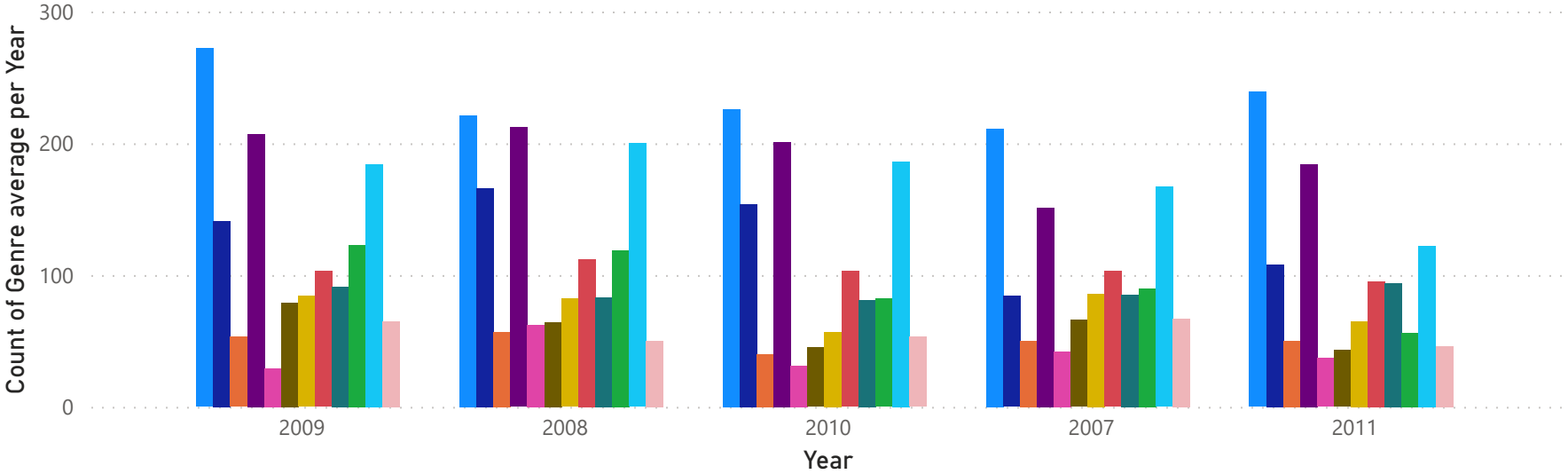


Number of releases per year (2)



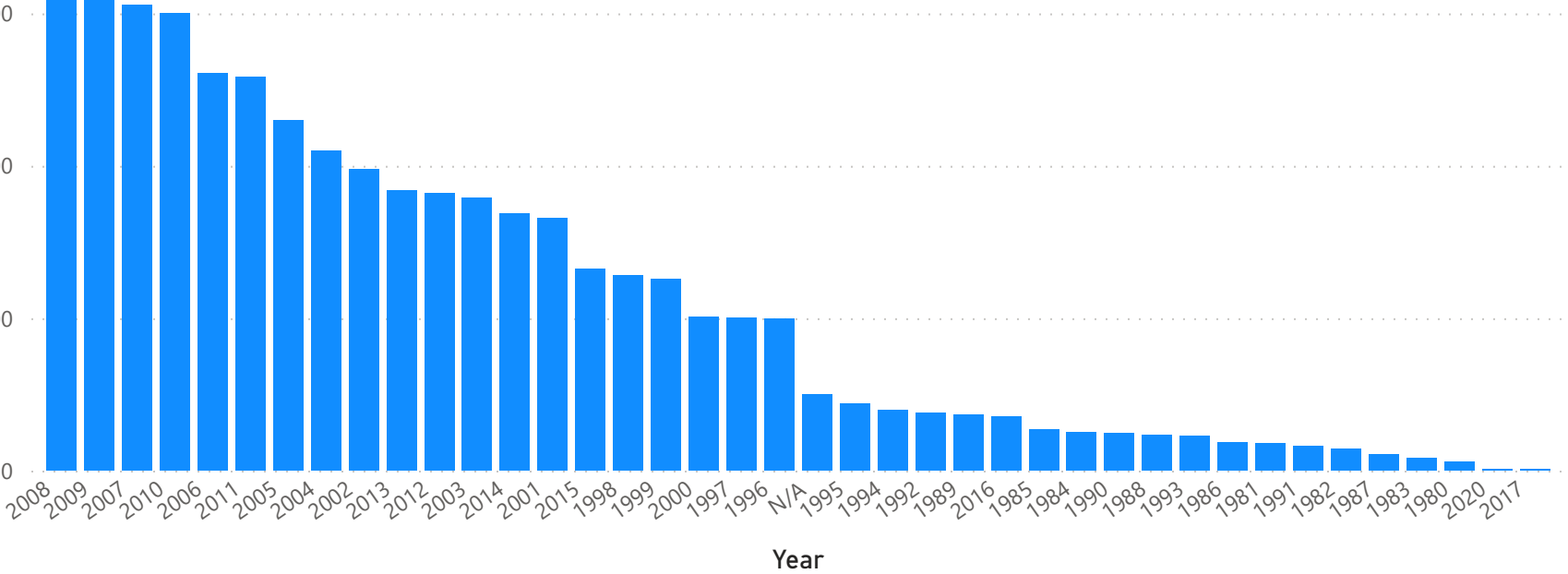
Count of distinct genres per year (3,5)

Genre Action Adventure Fighting Misc Platform Puzzle Racing Role-Playing Shooter Simulation Sports Strategy



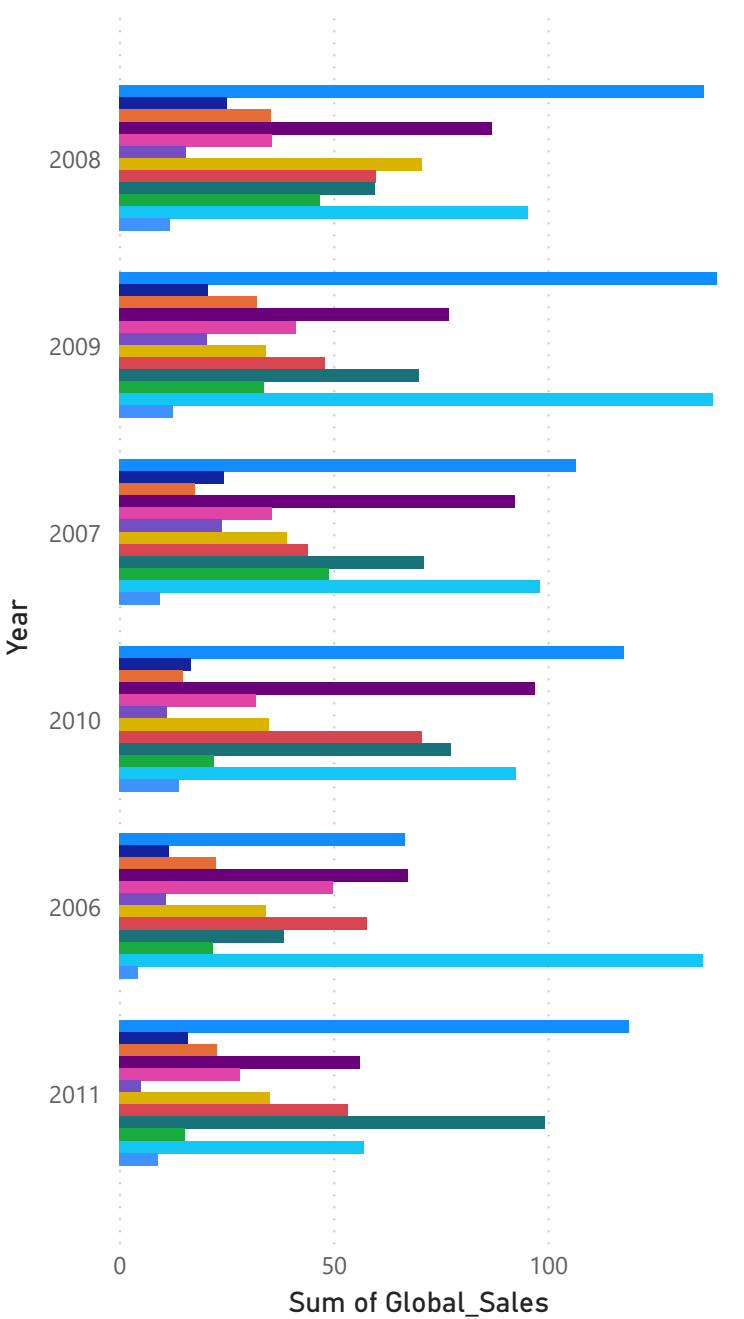
Sum of Global_Sales by Year (4)

Sum of Global_Sales

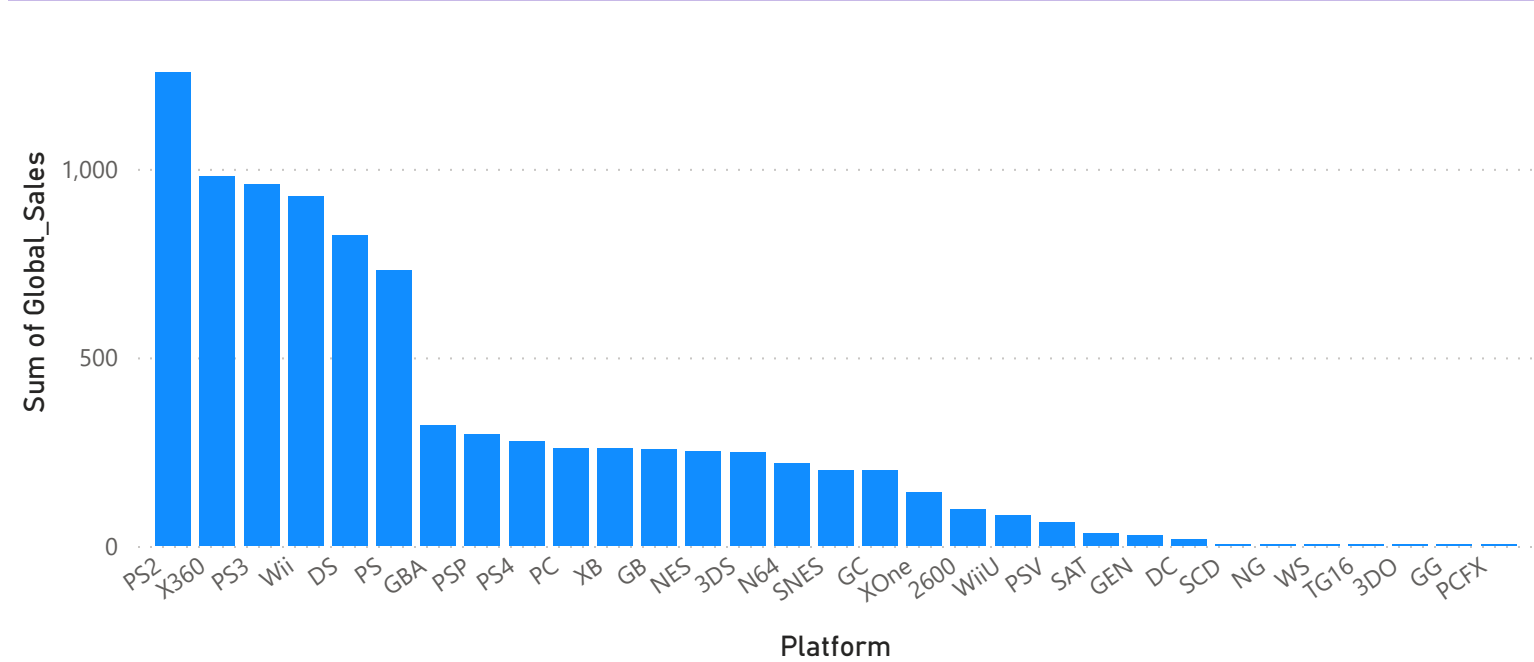


Sum of sales per year per genre (6)

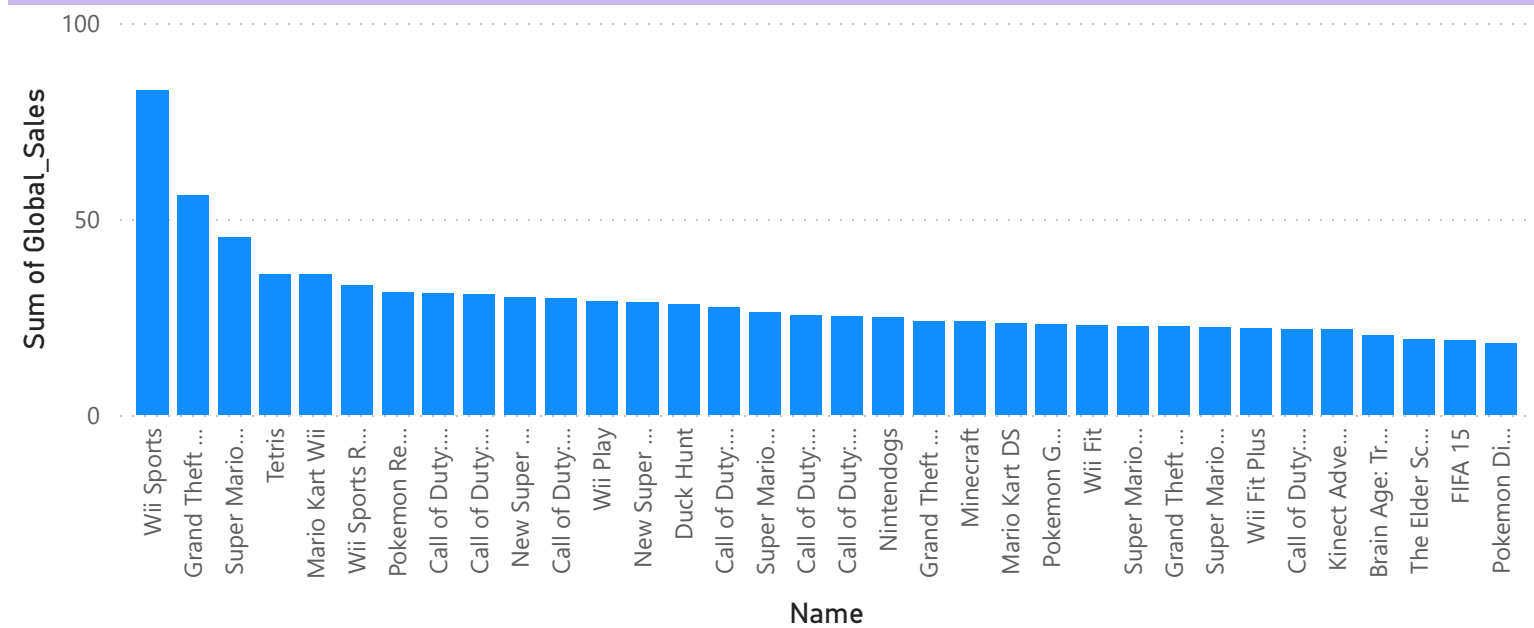
Genre Action Adventure Fighting Misc



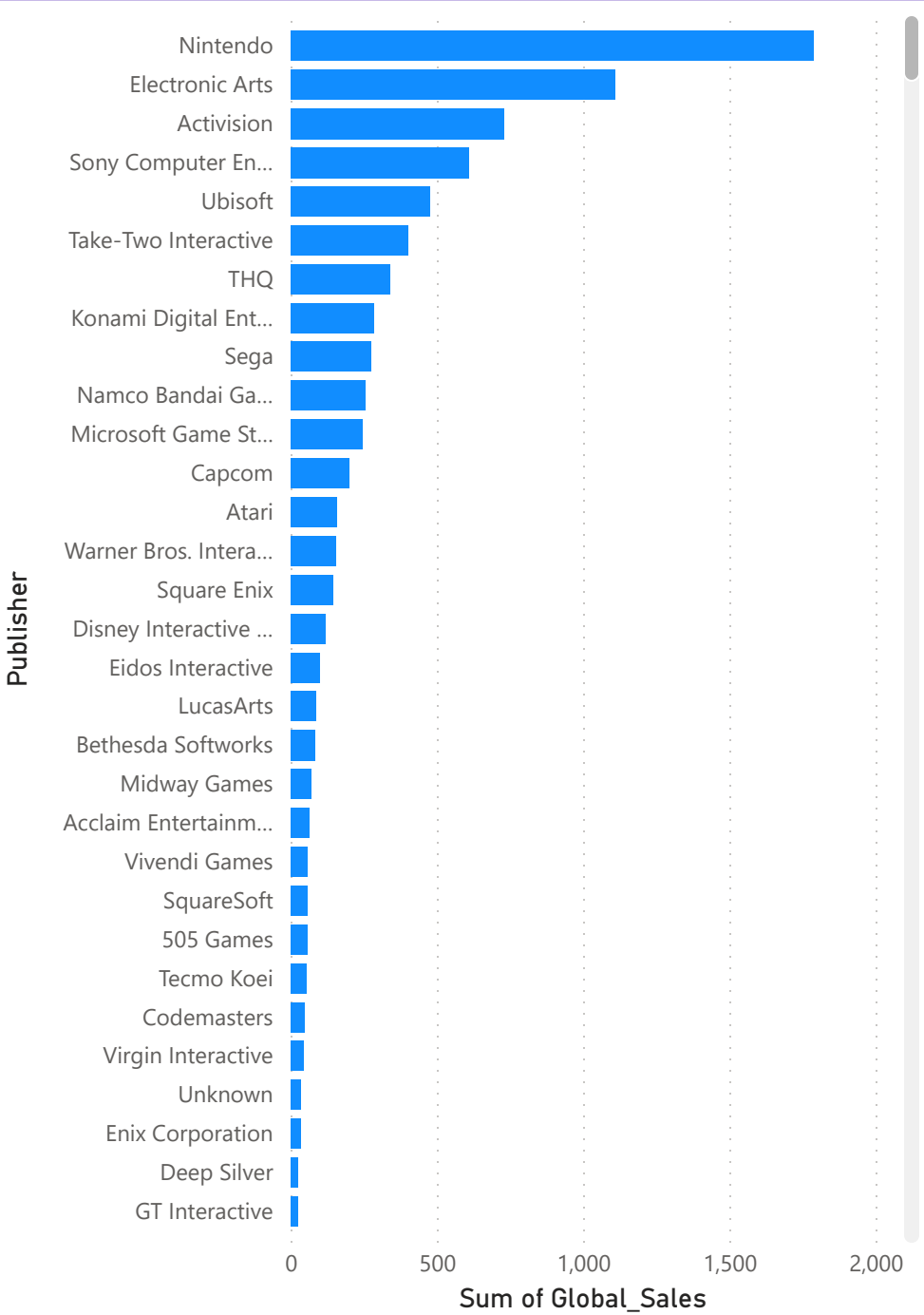
Sum of Global_Sales by Platform



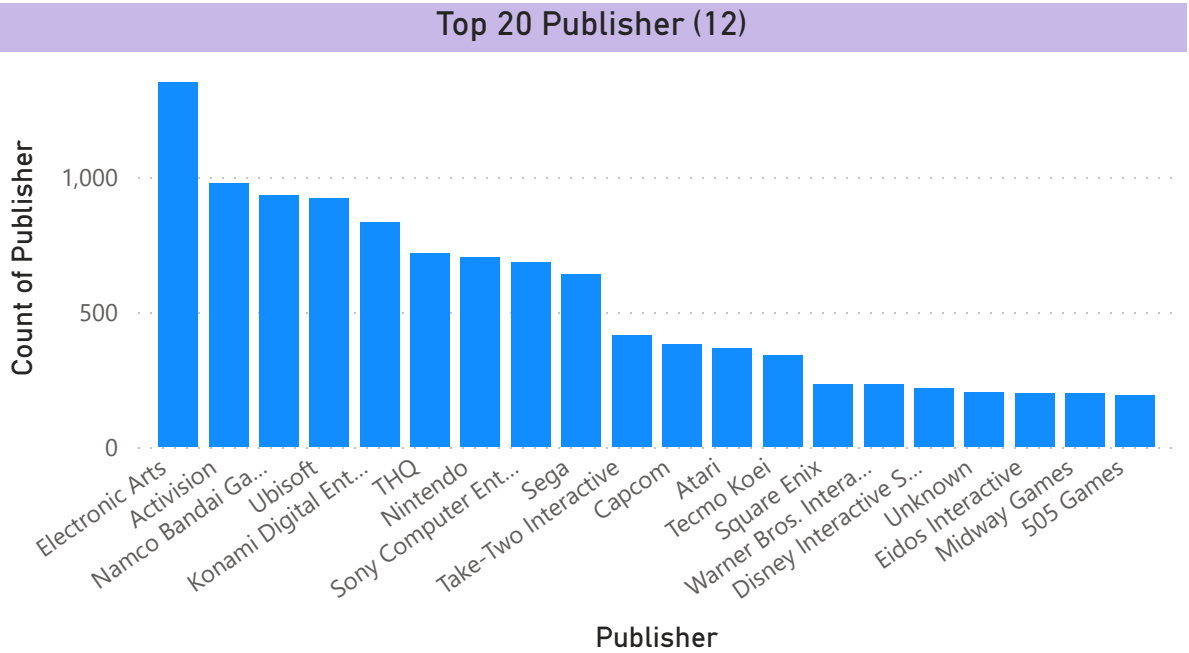
Sum of Global_Sales by Name (9)



Top global sales by publisher (13)

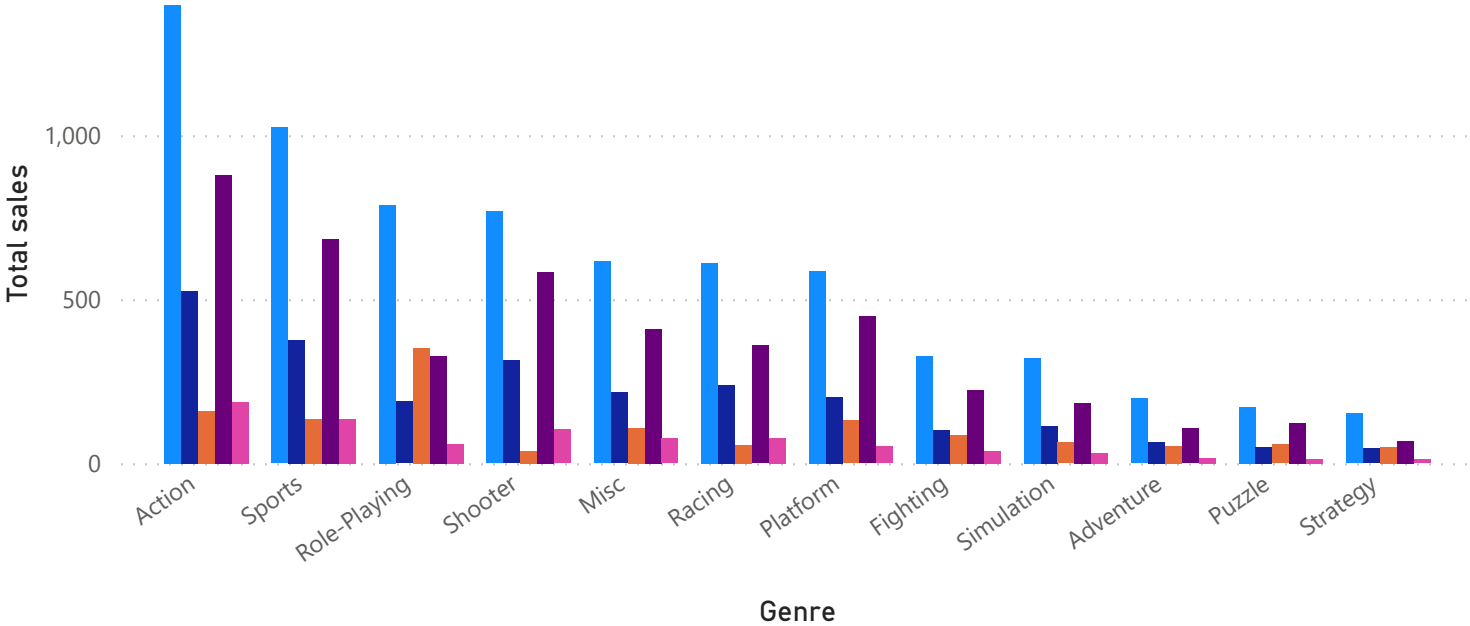


Genre	Sum of EU_Sales	Sum of Global_Sales	Sum of JP_Sales	Sum of NA_Sales	Sum of Other_Sales
Strategy	45.34	175.12	49.46	68.70	11.36
Puzzle	50.78	244.95	57.31	123.78	12.55
Adventure	64.13	239.04	52.07	105.80	16.81
Simulation	113.38	392.20	63.70	183.31	31.52
Fighting	101.32	448.91	87.35	223.59	36.68
Platform	201.63	831.37	130.77	447.05	51.59
Role-Playing	188.06	927.37	352.31	327.28	59.61
Misc	215.98	809.96	107.76	410.24	75.32
Racing	238.39	732.04	56.69	359.42	77.27
Shooter	313.27	1,037.37	38.28	582.60	102.69
Sports	376.85	1,330.93	135.37	683.35	134.97
Action	525.00	1,751.18	159.95	877.83	187.38
Total	2,434.13	8,920.44	1,291.02	4,392.95	797.75

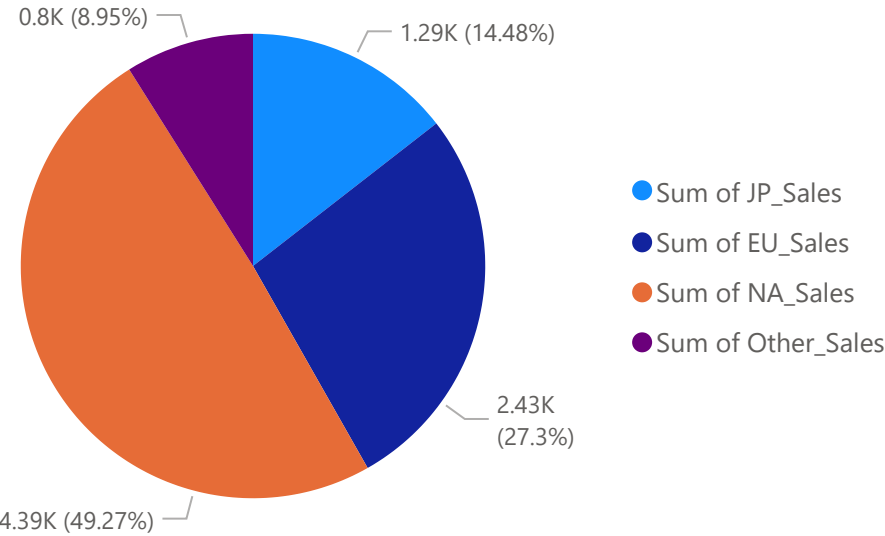


Total sales by genre (10)

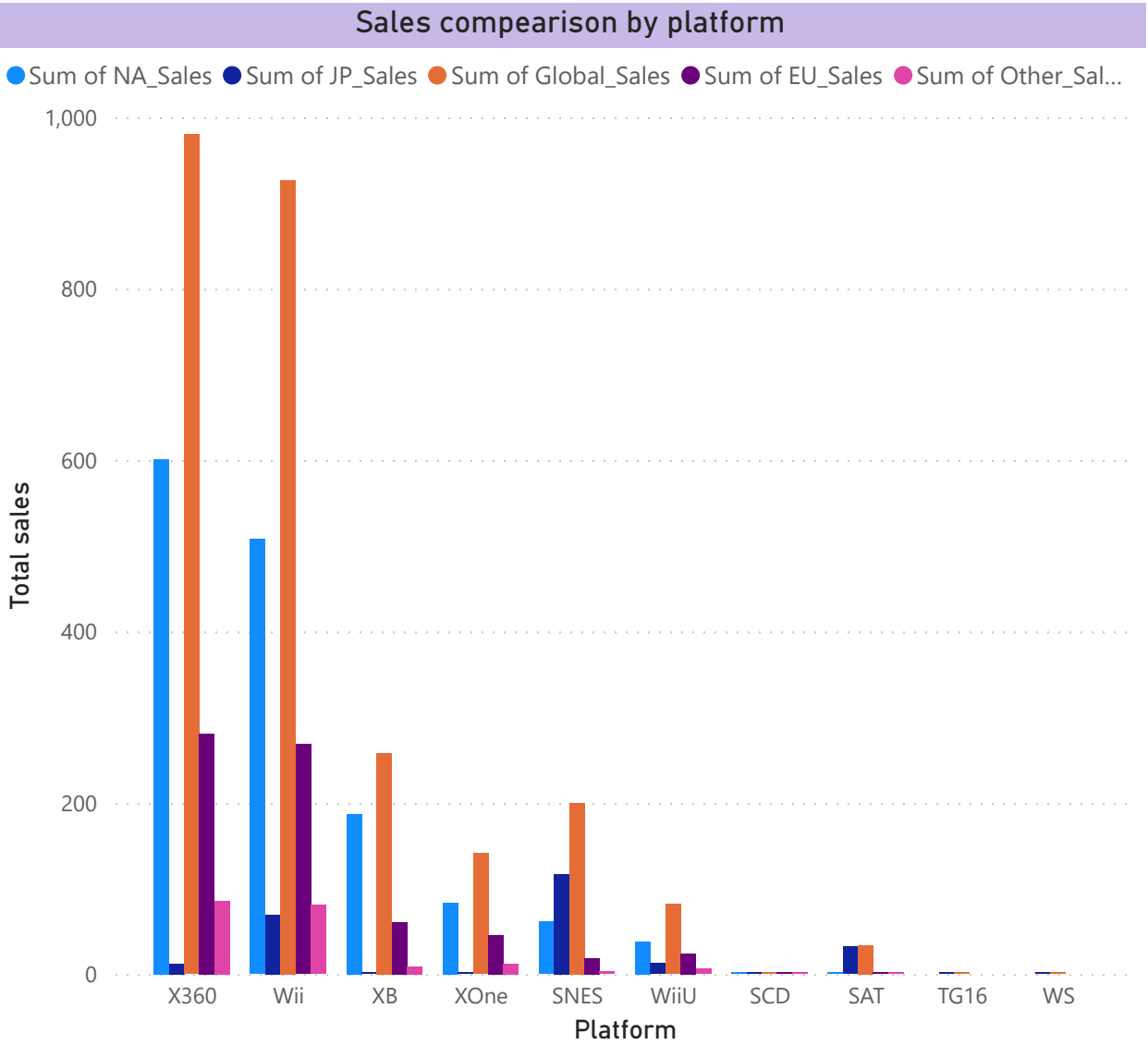
● Total sales ● Sum of EU_Sales ● Sum of JP_Sales ● Sum of NA_Sales ● Sum of Other_Sales



Total Revenue by Region



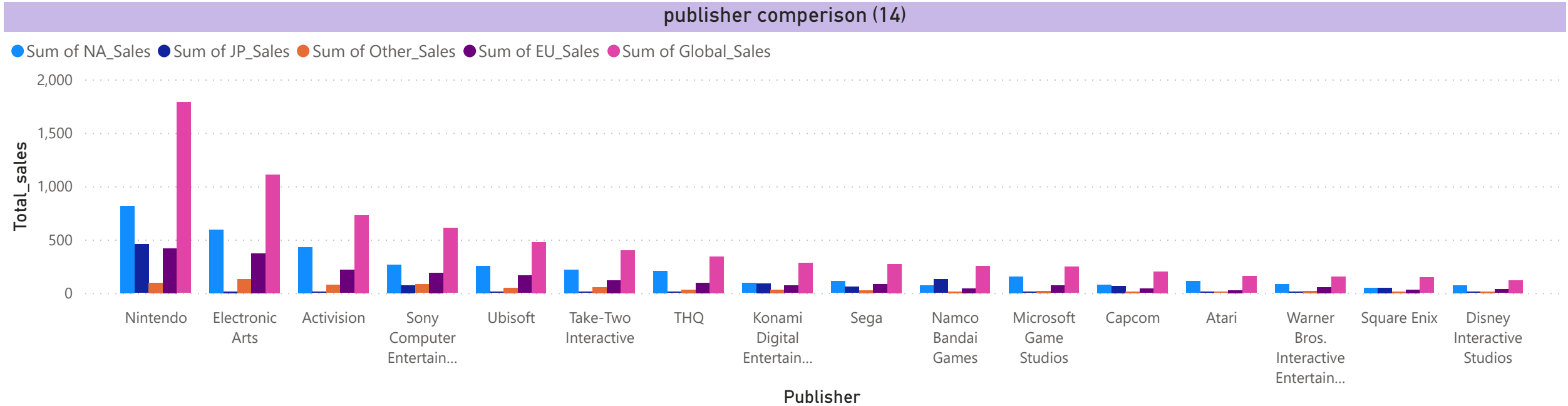
Platform	Sum of NA_Sales	Sum of JP_Sales	Sum of Global_Sales	Sum of EU_Sales	Sum of Other_Sales
2600	90.60	0.00	97.08	5.47	0.91
3DO	0.00	0.10	0.10	0.00	0.00
3DS	78.87	97.35	247.46	58.52	12.63
DC	5.43	8.56	15.97	1.69	0.27
DS	390.71	175.57	822.49	194.65	60.53
GB	114.32	85.12	255.45	47.82	8.20
GBA	187.54	47.33	318.50	75.25	7.73
GC	133.46	21.58	199.36	38.71	5.18
GEN	19.27	2.67	28.36	5.52	0.89
GG	0.00	0.04	0.04	0.00	0.00
N64	139.02	34.22	218.88	41.06	4.38
NES	125.94	98.65	251.07	21.15	5.31
NG	0.00	1.44	1.44	0.00	0.00
PC	93.28	0.17	258.82	139.68	24.86
PCFX	0.00	0.03	0.03	0.00	0.00
PS	336.51	139.82	730.66	213.60	40.91
PS2	583.84	139.20	1,255.64	339.29	193.44
PS3	392.26	79.99	957.84	343.71	141.93
PS4	96.80	14.30	278.10	123.70	43.36
PSP	108.99	76.79	296.28	68.25	42.19
PSV	16.20	20.96	61.93	16.33	8.45
SAT	0.72	32.26	33.59	0.54	0.07
SCD	1.00	0.45	1.87	0.36	0.05
SNES	61.23	116.55	200.05	19.04	3.22
TG16	0.00	0.16	0.16	0.00	0.00
Wii	507.71	69.35	926.71	268.38	80.61
WiiU	38.32	12.79	81.86	24.23	6.45
WS	0.00	1.42	1.42	0.00	0.00
X360	601.05	12.43	979.96	280.58	85.54
XB	186.69	1.38	258.26	60.95	8.72
XOne	83.19	0.34	141.06	45.65	11.92
Total	4,392.95	1,291.02	8,920.44	2,434.13	797.75



Count of Name by Platform

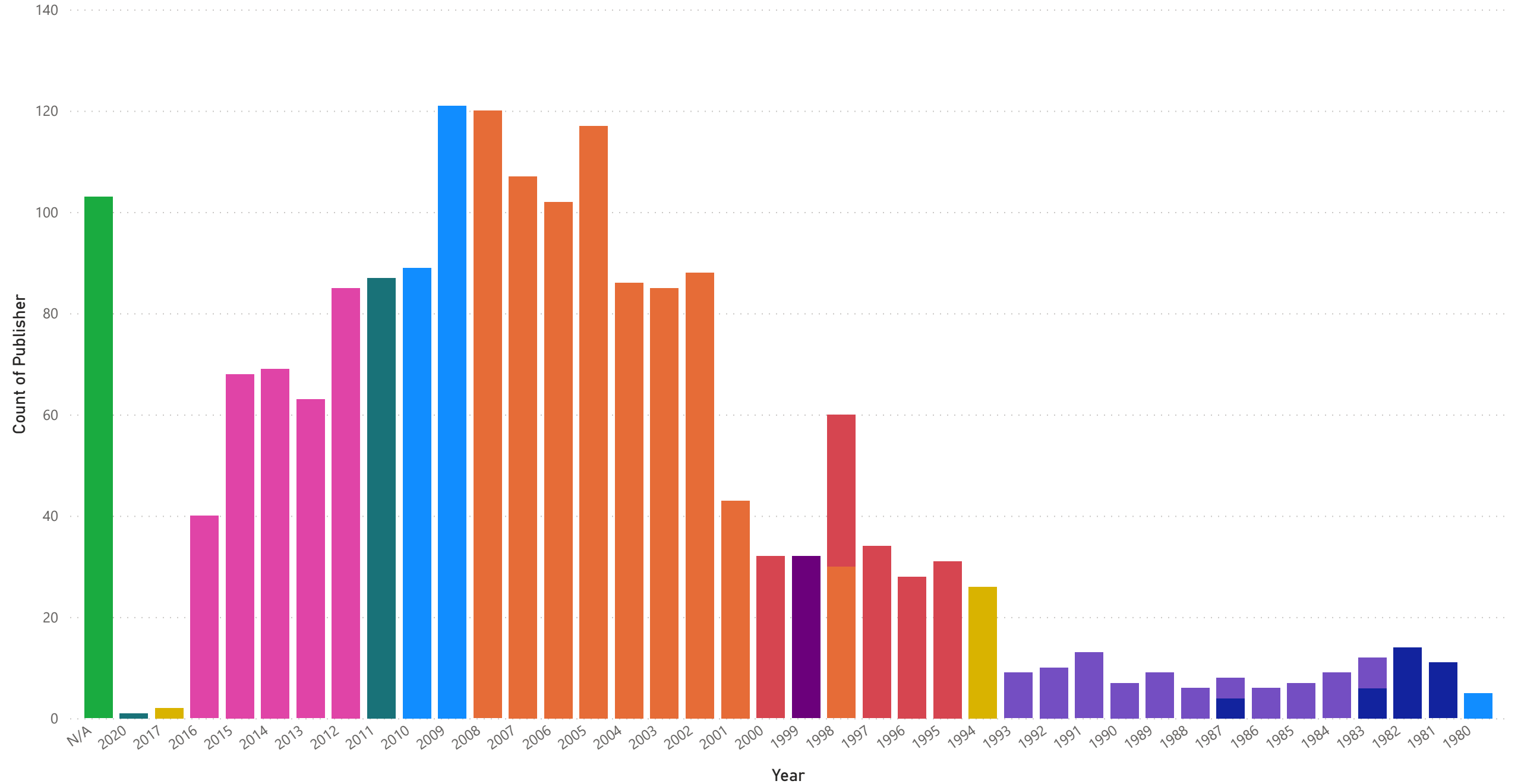


Publisher	Sum of NA_Sales	Sum of JP_Sales	Sum of Other_Sales	Sum of EU_Sales	Sum of Global_Sales
Nintendo	816.87	455.42	95.33	418.74	1,786.56
Electronic Arts	595.07	14.04	129.77	371.27	1,110.32
Activision	429.70	6.54	75.34	215.53	727.46
Sony Computer Entertainment	265.22	74.10	80.45	187.72	607.50
Ubisoft	253.43	7.50	50.26	163.32	474.72
Take-Two Interactive	220.49	5.83	55.24	118.14	399.54
THQ	208.77	5.01	32.14	94.73	340.77
Konami Digital Entertainment	92.16	91.30	30.31	69.69	283.64
Sega	109.40	57.03	24.52	82.00	272.99
Namco Bandai Games	69.52	127.07	14.69	42.63	254.09
Microsoft Game Studios	155.35	3.26	18.56	68.61	245.79
Capcom	78.59	68.08	14.84	39.22	200.89
Atari	110.04	10.71	9.01	27.12	157.22
Warner Bros. Interactive Entertainment	81.18	1.04	18.56	53.12	153.89
Square Enix	48.65	49.88	13.89	32.82	145.18
Disney Interactive Studios	71.34	0.56	13.18	34.64	119.96
Total	3,605.78	977.37	676.09	2,019.30	7,280.52



Top publisher by Count each year

Publisher ● Activision ● Atari ● Electronic Arts ● Konami Digital Entertainment ● Namco Bandai Games ● Nintendo ● Sega ● Sony Computer Entertainment ● Ubisoft ● Unknown



Top publisher by Count each year

Year	MostFrequentPublisherPerYear	Count of Publisher	Publisher
N/A	Unknown	103	Unknown
2020	Ubisoft	1	Ubisoft
2017	Sega	2	Sega
2016	Namco Bandai Games	40	Namco Bandai Games
2015	Namco Bandai Games	68	Namco Bandai Games
2014	Namco Bandai Games	69	Namco Bandai Games
2013	Namco Bandai Games	63	Namco Bandai Games
2012	Namco Bandai Games	85	Namco Bandai Games
2011	Ubisoft	87	Ubisoft
2010	Activision	89	Activision
2009	Activision	121	Activision
2008	Electronic Arts	120	Electronic Arts
2007	Electronic Arts	107	Electronic Arts
2006	Electronic Arts	102	Electronic Arts
2005	Electronic Arts	117	Electronic Arts
2004	Electronic Arts	86	Electronic Arts
2003	Electronic Arts	85	Electronic Arts
2002	Electronic Arts	88	Electronic Arts
2001	Electronic Arts	43	Electronic Arts
2000	Sony Computer Entertainment	32	Sony Computer Entertainment
1999	Konami Digital Entertainment	32	Konami Digital Entertainment
1998	Electronic Arts	30	Electronic Arts
1998	Sony Computer Entertainment	30	Sony Computer Entertainment
1997	Sony Computer Entertainment	34	Sony Computer Entertainment
1996	Sony Computer Entertainment	28	Sony Computer Entertainment
1995	Sony Computer Entertainment	31	Sony Computer Entertainment
1994	Sega	26	Sega
1993	Nintendo	9	Nintendo
1992	Nintendo	10	Nintendo
1991	Nintendo	13	Nintendo
1990	Nintendo	7	Nintendo
1989	Nintendo	9	Nintendo
Total		1845	