

Cucumber Report

17 Dec 2024, 17:38:58

Start : Dec 17, 5:38:09.297 pm

End : Dec 17, 5:38:57.676 pm

Duration : 48.379 s

Features

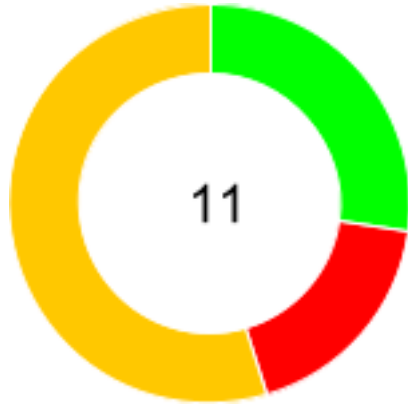
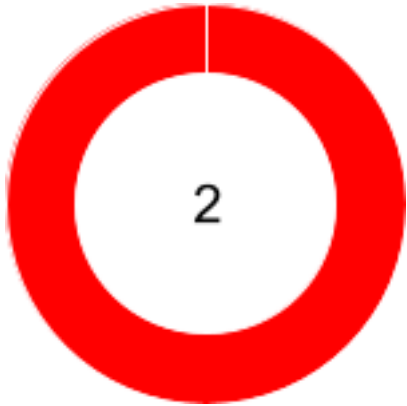
Scenarios

Steps

PASSED - 0
FAILED - 2
SKIPPED - 0

PASSED - 0
FAILED - 2
SKIPPED - 0

PASSED - 3
FAILED - 2
SKIPPED - 6




Feature		Scenario				Step			
Name	Duration	T	P	F	S	T	P	F	S
<u>Login Functionality</u>	23.719 s	1	0	1	0	4	3	1	0
<u>User</u>	24.634 s	1	0	1	0	7	0	1	6

#	Feature Name	Scenario Name
1	<u>Login Functionality</u>	<u>Verify user should login successfully</u>
2	<u>User</u>	<u>Admin should add user successfully</u>

<i>TAG</i>	<i>Scenario</i>				<i>Feature</i>			
<i>Name</i>	<i>T</i>	<i>P</i>	<i>F</i>	<i>S</i>	<i>T</i>	<i>P</i>	<i>F</i>	<i>S</i>
@smoke	2	0	2	0	2	0	2	0
@regression	2	0	2	0	2	0	2	0





#	Feature Name	T	P	F	S	Duration
1	Login Functionality	1	0	1	0	23.719 s
2	User	1	0	1	0	24.634 s

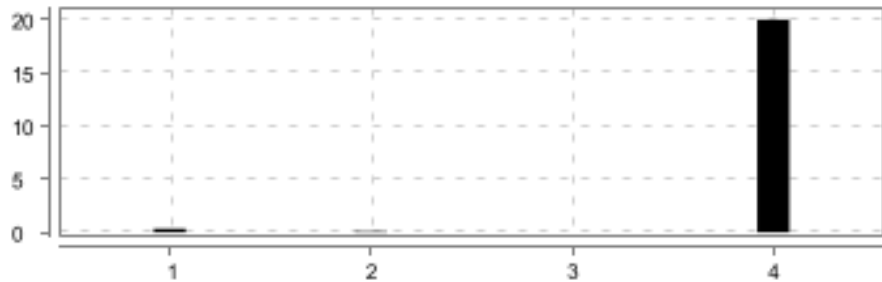



#	Feature Name	Scenario Name	T	P	F	S	Duration
1	<u>Login Functionality</u>	<u>Verify user should login successfully</u>	4	3	1	0	23.719 s
2	<u>User</u>	<u>Admin should add user successfully</u>	7	0	1	6	24.634 s


Login Functionality

FAILED	DURATION - 23.719 s	Scenarios		Steps	
/ 5:38:09.297 pm // 5:38:33.016 pm /		Total - 1		Total - 4	
		Pass - 0		Pass - 3	
		Fail - 1		Fail - 1	
		Skip - 0		Skip - 0	



Verify user should login successfully

<div>FAILED</div> <div>DURATION - 23.719 s</div>			<div>Steps</div> <div>Total - 4</div> <div>Pass - 3</div> <div>Fail - 1</div> <div>Skip - 0</div>	
/ 5:38:09.297 pm // 5:38:33.016 pm /				
Login Functionality				
@smoke @regression				

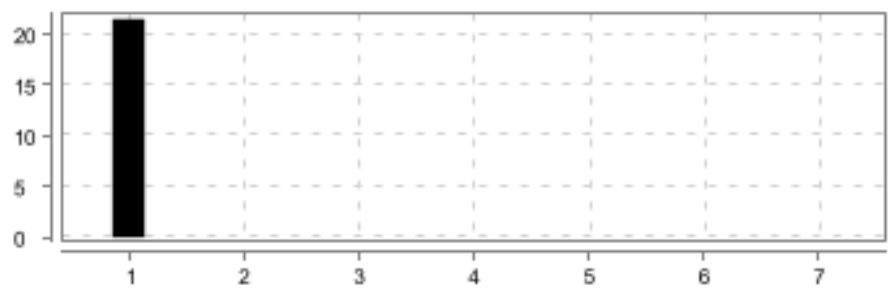

#	Step / Hook Details	Status	Duration
1	Given I enter username "Admin"	PASSED	0.349 s
2	And I enter password "admin123"	PASSED	0.096 s
3	When I click on the "Login" button	PASSED	0.005 s
4	Then I should see the "Welcome" message org.openqa.selenium.NoSuchElementException: no such element: Unable to locate element: {"method":"css selector","selector":"#welcome"} (Session info: chrome=131.0.6778.140) For documentation on this error, please visit: https://www.selenium.dev/documentation/webdriver/troubleshooting/errors#no-such-element-exception Build info: version: '4.26.0', revision: '8ccf0219d7' System info: os.name: 'Windows 11', os.arch: 'amd64', os.version: '10.0', java.version: '17.0.8' Driver info: org.openqa.selenium.chrome.ChromeDriver Command: [5a7c6d37ef3d3f54dcdbab1ab4a9f7b2, findElement {using=id, value=welcome}] Capabilities {acceptInsecureCerts: false, browserName: chrome, browserVersion: 131.0.6778.140, chrome: {chromedriverVersion: 131.0.6778.108 (3b014839fbc..., userDataDir: C:\Users\prash\AppData\Loca..., fedcm:accounts: true, goog:chromeOptions: {debuggerAddress: localhost:55810}, networkConnectionEnabled: false, pageLoadStrategy: normal, platformName: windows, proxy: Proxy(), se:cdp: ws://localhost:55810/devtoo..., se:cdpVersion: 131.0.6778.140, setWindowRect: true, strictFileInteractability: false, timeouts: {implicit: 0, pageLoad: 300000, script: 30000}, unhandledPromptBehavior: dismiss and notify, webauthn:extension:credBlob: true, webauthn:extension:largeBlob: true, webauthn:extension:minPinLength: true, webauthn:extension:prf: true, webauthn:virtualAuthenticators: true} Session ID: 5a7c6d37ef3d3f54dcdbab1ab4a9f7b2 at java.base/jdk.internal.reflect.NativeConstructorAccessorImpl.newInstance0(Native Method) at java.base/jdk.internal.reflect.NativeConstructorAccessorImpl.newInstance(NativeConstructorAccessorImpl.java:77)	FAILED	20.014 s

#	Step / Hook Details	Status	Duration
	<pre> at java.base/jdk.internal.reflect.DelegatingConstructorAccessorImpl.newInstance(DelegatingConstructorAccessorImpl.java:45) at java.base/java.lang.reflect.Constructor.newInstanceWithCaller(Constructor.java:499) at java.base/java.lang.reflect.Constructor.newInstance(Constructor.java:480) at org.openqa.selenium.remote.ErrorCodec.decode(ErrorCodec.java:167) at org.openqa.selenium.remote.codec.w3c.W3CHttpResponseCodec.decode(W3CHttpResponseCodec.java:138) at org.openqa.selenium.remote.codec.w3c.W3CHttpResponseCodec.decode(W3CHttpResponseCodec.java:50) at org.openqa.selenium.remote.HttpCommandExecutor.execute(HttpCommandExecutor.java:190) at org.openqa.selenium.remote.service.DriverCommandExecutor.invokeExecute(DriverCommandExecutor.java:216) at org.openqa.selenium.remote.service.DriverCommandExecutor.execute(DriverCommandExecutor.java:174) at org.openqa.selenium.remote.RemoteWebDriver.execute(RemoteWebDriver.java:545) at org.openqa.selenium.remote.ElementLocation\$ElementFinder\$2.findElement(ElementLocation.java:165) at org.openqa.selenium.remote.ElementLocation.findElement(ElementLocation.java:66) at org.openqa.selenium.remote.RemoteWebDriver.findElement(RemoteWebDriver.java:368) at org.openqa.selenium.remote.RemoteWebDriver.findElement(RemoteWebDriver.java:362) at org.openqa.selenium.support.pagefactory.DefaultElementLocator.findElement(DefaultElementLocator.java:68) at org.openqa.selenium.support.pagefactory.internal.LocatingElementHandler.invoke(LocatingElementHandler.java:38) at jdk.proxy2/jdk.proxy2.\$Proxy29.getText(Unknown Source) at com.orangehrmlive.demo.utility.Utility.getTextFromElement(Utility.java:59) at com.orangehrmlive.demo.pages.HomePage.getWelcomeMessage(HomePage.java:42) at com.orangehrmlive.demo.steps.LoginSteps.iShouldSeeTheMessage(LoginSteps.java:34) at ?.I should see the "Welcome" message(file:///C:/Users/prash/intellij1/1712/orange-hrm/src/test/resources/features/login.feature:9) * Not displayable characters are replaced by '?'. </pre>		
	AFTER - com.orangehrmlive.demo.steps.Hooks.tearDown(io.cucumber.java.Scenario)	PASSED	0.353 s
	Verify user should login successfully		
			

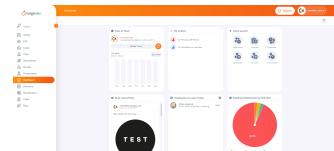
User

FAILED	DURATION - 24.634 s	Scenarios		Steps	
/ 5:38:33.042 pm // 5:38:57.676 pm /		Total - 1		Total - 7	
		Pass - 0		Pass - 0	
		Fail - 1		Fail - 1	
		Skip - 0		Skip - 6	

Admin should add user successfully

<div>FAILED</div> <div>DURATION - 24.634 s</div>			<div>Steps</div> <div>Total - 7</div> <div>Pass - 0</div> <div>Fail - 1</div> <div>Skip - 6</div>	
/ 5:38:33.042 pm // 5:38:57.676 pm /				
User				
@smoke @regression				

#	Step / Hook Details	Status	Duration
1	<p>Given I log in to the OrangeHRM application</p> <pre>org.openqa.selenium.NoSuchElementException: no such element: Unable to locate element: {"method":"xpath","selector":"//button[@type='submit']"} (Session info: chrome=131.0.6778.140) For documentation on this error, please visit: https://www.selenium.dev/documentation/webdriver/troubleshooting/errors#no-such-element-exception Build info: version: '4.26.0', revision: '8ccf0219d7' System info: os.name: 'Windows 11', os.arch: 'amd64', os.version: '10.0', java.version: '17.0.8' Driver info: org.openqa.selenium.chrome.ChromeDriver Command: [385a41cd99cd3cd3de29f541a822849f, findElement {using=xpath, value=//button[@type='submit']}] Capabilities {acceptInsecureCerts: false, browserName: chrome, browserVersion: 131.0.6778.140, chrome: {chromedriverVersion: 131.0.6778.108 (3b014839fbc..., userDataDir: C:\Users\prash\AppData\Loca..., fedcm:accounts: true, goog:chromeOptions: {debuggerAddress: localhost:55850}, networkConnectionEnabled: false, pageLoadStrategy: normal, platformName: windows, proxy: Proxy(), se:cdp: ws://localhost:55850/devtoo..., se:cdpVersion: 131.0.6778.140, setWindowRect: true, strictFileInteractability: false, timeouts: {implicit: 0, pageLoad: 300000, script: 30000}, unhandledPromptBehavior: dismiss and notify, webauthn:extension:credBlob: true, webauthn:extension:largeBlob: true, webauthn:extension:minPinLength: true, webauthn:extension:prf: true, webauthn:virtualAuthenticators: true} Session ID: 385a41cd99cd3cd3de29f541a822849f at java.base/jdk.internal.reflect.NativeConstructorAccessorImpl.newInstance0(Native Method) at java.base/jdk.internal.reflect.NativeConstructorAccessorImpl.newInstance(NativeConstructorAccessorImpl.java:77) at java.base/jdk.internal.reflect.DelegatingConstructorAccessorImpl.newInstance(DelegatingConstructorAccessorImpl.java:45) at java.base/java.lang.reflect.Constructor.newInstanceWithCaller(Constructor.java:499) at java.base/java.lang.reflect.Constructor.newInstance(Constructor.java:480) at org.openqa.selenium.remote.ErrorCodec.decode(ErrorCodec.java:167) at org.openqa.selenium.remote.codec.w3c.W3CHttpResponseCodec.decode(W3CHttpResponseCodec.java:138) at org.openqa.selenium.remote.codec.w3c.W3CHttpResponseCodec.decode(W3CHttpResponseCodec.java:50) at org.openqa.selenium.remote.HttpCommandExecutor.execute(HttpCommandExecutor.java:190) at org.openqa.selenium.remote.service.DriverCommandExecutor.invokeExecute(DriverCommandExecutor.java:216) at org.openqa.selenium.remote.service.DriverCommandExecutor.execute(DriverCommandExecutor.java:174) at org.openqa.selenium.remote.RemoteWebDriver.execute(RemoteWebDriver.java:545) at org.openqa.selenium.remote.ElementLocation\$ElementFinder\$2.findElement(ElementLocation.java:165) at org.openqa.selenium.remote.ElementLocation.findElement(ElementLocation.java:59) at org.openqa.selenium.remote.RemoteWebDriver.findElement(RemoteWebDriver.java:368) at org.openqa.selenium.remote.RemoteWebDriver.findElement(RemoteWebDriver.java:362)</pre>	FAILED	21.499 s

#	Step / Hook Details	Status	Duration												
	<div>at org.openqa.selenium.support.pagefactory.DefaultElementLocator.findElement(DefaultElementLocator.java:68) at org.openqa.selenium.support.pagefactory.internal.LocatingElementHandler.invoke(LocatingElementHandler.java:38) at jdk.proxy2/jdk.proxy2.\$Proxy29.click(Unknown Source) at com.orangehrmlive.demo.utility.Utility.clickOnElement(Utility.java:48) at com.orangehrmlive.demo.pages.LoginPage.clickOnLoginButton(LoginPage.java:50) at com.orangehrmlive.demo.steps.UsersSteps.iLogInToTheOrangeHRMApplication(UsersSteps.java:23) at ?.I log in to the OrangeHRM application(file:///C:/Users/prash/intellij1/1712/orange-hrm/src/test/resources/features/user.feature:6) * Not displayable characters are replaced by '?'. </div>														
2	When I click on the "Admin" tab	SKIPPED	0.000 s												
3	Then I should see the text "System Users"	SKIPPED	0.000 s												
4	When I click on the "Add" button	SKIPPED	0.000 s												
5	Then I should see the text "Add User"	SKIPPED	0.000 s												
6	<div>When I add a user with details: <table><tr><td>User Role</td><td>Admin</td></tr><tr><td>Employee</td><td>Ananya Dash</td></tr><tr><td>Username</td><td>new.user</td></tr><tr><td>Status</td><td>Disable</td></tr><tr><td>Password</td><td>password123</td></tr><tr><td>Confirm</td><td>password123</td></tr></table></div>	User Role	Admin	Employee	Ananya Dash	Username	new.user	Status	Disable	Password	password123	Confirm	password123	SKIPPED	0.004 s
User Role	Admin														
Employee	Ananya Dash														
Username	new.user														
Status	Disable														
Password	password123														
Confirm	password123														
7	Then I should see a success message "Successfully Saved"	SKIPPED	0.000 s												
	AFTER - com.orangehrmlive.demo.steps.Hooks.tearDown(io.cucumber.java.Scenario)	PASSED	0.365 s												
	<div>Admin should add user successfully </div>														