


Crypto Portfolio Analyzer

Smart exposure to digital currencies

We are giving the average person the opportunity to invest into cryptocurrency without the high-risk crypto is associated with. Our portfolios are designed to minimize long-term risk while benefiting from the accumulated growth of Bitcoin, Ethereum, Litecoin, and other leading cryptocurrencies.



Team 1- **Vicky Lee, Michael Morton, Jeremy Pierce, and Jay Wiley**

Check your Portfolio ANYWHERE!

Tired of hearing about stocks that already made investors a lot of money? Our Crypto Portfolio Advisor picks top value stocks with strong long-term growth potential.

Utilizing real-time data users will have access to their own personal crypto advisor at the palm of their hands, or on their computer.



Real Time Cryptocurrency Forecast




Live Market Prices



Portfolio Allocation



Portfolio performance



Customized Portfolio

Users can see exactly what assets are in their portfolio, expected returns, historical data, and much more!



Front-end Interface

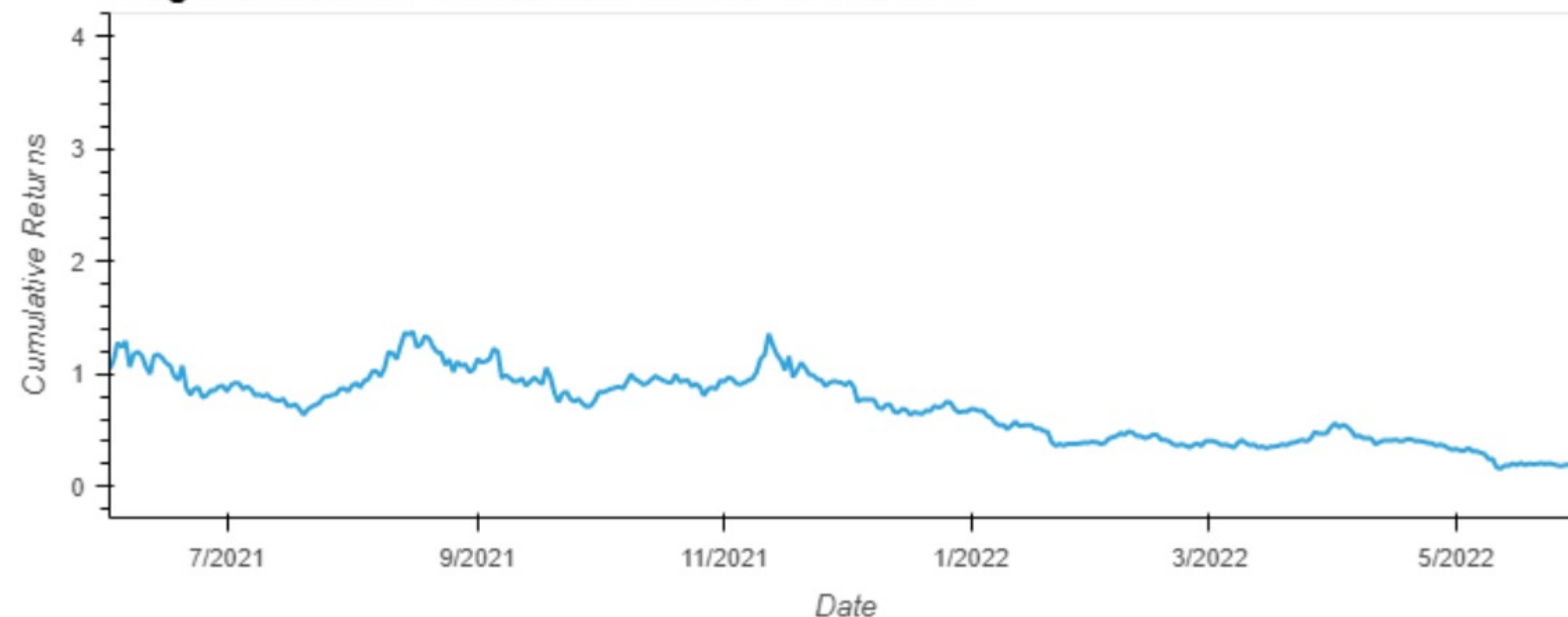


Top Picks

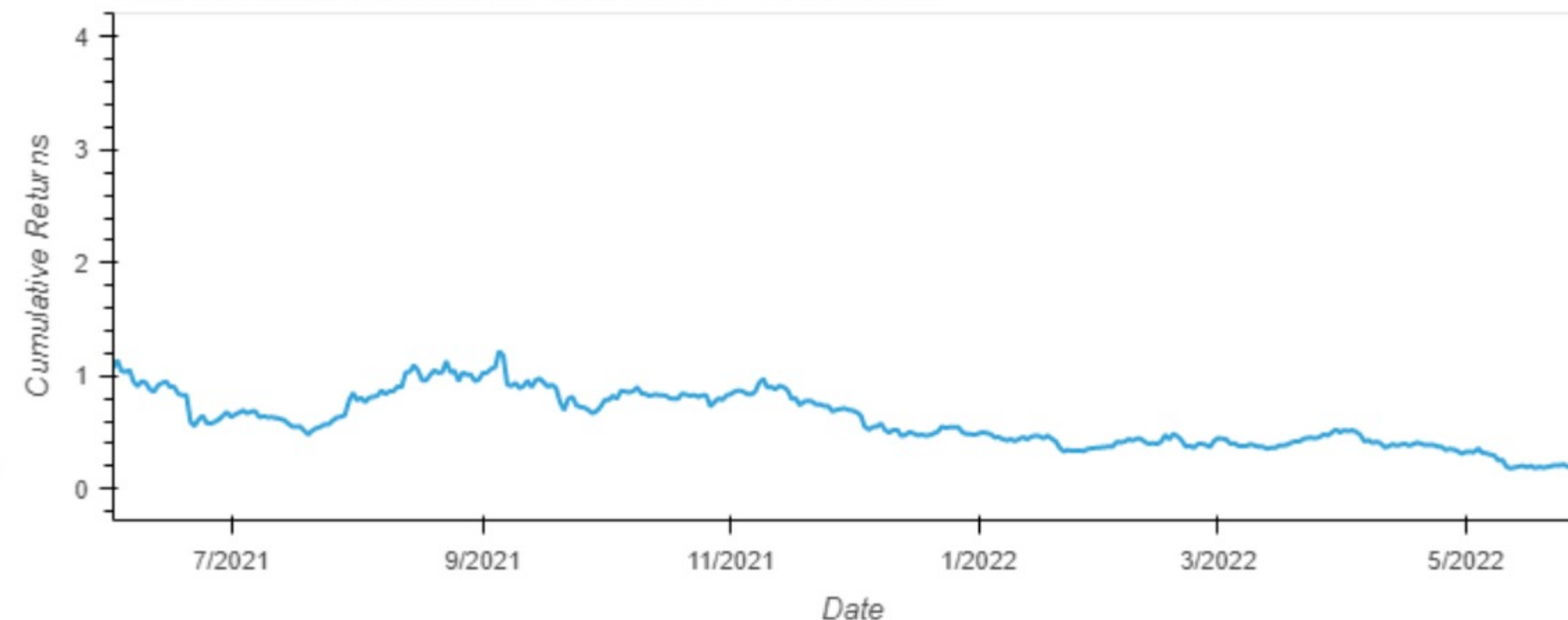
Rank	Symbol	Asset	Price	Market Cap	Volume	24h %	7d %	30d %	90d %	1y %
1	ETH	Ethereum	\$2,450	\$180B	\$12B	1.2%	3.5%	8.1%	15.2%	42.1%
2	ADA	Cardano	\$0.45	\$15B	\$1.5B	0.5%	1.8%	4.2%	12.5%	28.9%
3	DOT	Polkadot	\$7.20	\$8B	\$0.8B	0.8%	2.1%	5.3%	11.7%	31.4%
4	AVAX	Avalanche	\$35.10	\$12B	\$1.2B	0.9%	2.5%	6.8%	14.3%	35.6%
5	LINK	Chainlink	\$14.80	\$7B	\$0.7B	0.7%	2.0%	5.1%	10.9%	29.7%
6	BNB	Binance Coin	\$312.50	\$45B	\$4.5B	0.6%	1.5%	3.9%	9.8%	25.3%
7	SOL	Solana	\$98.70	\$40B	\$4.0B	1.1%	3.2%	7.5%	16.1%	40.8%
8	MATIC	Matic	\$0.82	\$6B	\$0.6B	0.4%	1.3%	3.1%	8.4%	21.5%
9	ATOM	Cosmos	\$10.50	\$5B	\$0.5B	0.3%	1.1%	2.8%	7.2%	18.6%
10	XRP	Ripple	\$0.63	\$35B	\$3.5B	0.2%	0.9%	2.2%	5.6%	14.2%
11	TRX	TRON	\$0.10	\$8B	\$0.8B	0.1%	0.5%	1.2%	3.0%	7.5%
12	DOGE	Dogecoin	\$0.08	\$12B	\$1.2B	0.3%	0.8%	1.9%	4.7%	11.8%
13	SHIB	Shiba Inu	\$0.000008	\$1.5B	\$0.15B	0.5%	1.2%	2.8%	6.9%	17.3%
14	UNI	Uniswap	\$4.20	\$4B	\$0.4B	0.2%	0.7%	1.6%	4.0%	9.9%
15	AAVE	Aave	\$165.30	\$3B	\$0.3B	0.1%	0.4%	1.0%	2.5%	6.3%
16	COMP	Compound	\$42.10	\$2B	\$0.2B	0.1%	0.3%	0.8%	2.0%	5.0%
17	KNC	Kyber Network	\$7.80	\$1B	\$0.1B	0.1%	0.2%	0.5%	1.2%	3.0%
18	CRV	Curve	\$0.85	\$1.2B	\$0.12B	0.1%	0.3%	0.7%	1.8%	4.5%
19	YFI	Yearn Finance	\$8,200	\$0.8B	\$0.08B	0.1%	0.2%	0.5%	1.2%	3.0%
20	SNX	Synthetix	\$2.10	\$0.5B	\$0.05B	0.1%	0.2%	0.5%	1.2%	3.0%

Portfolio Tracker

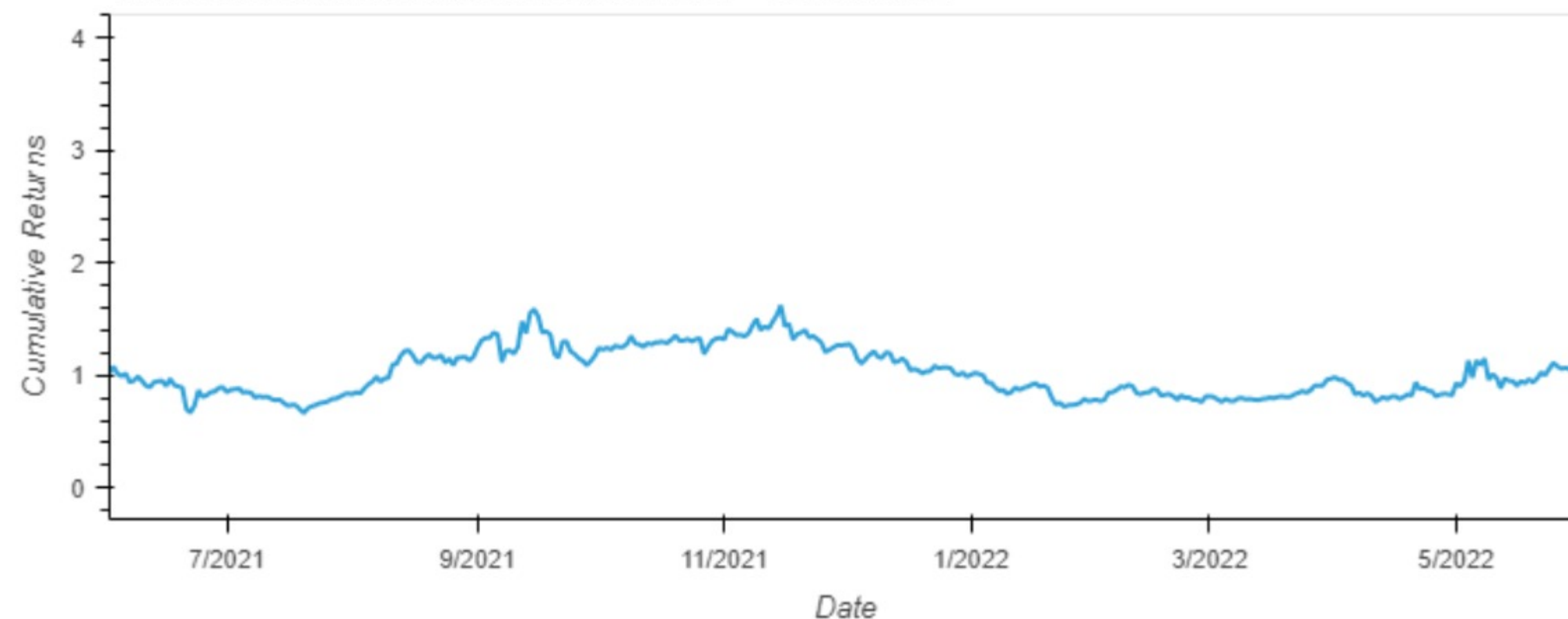
Verge Cumulative Returns 06/01/2021 - 06/01/2022



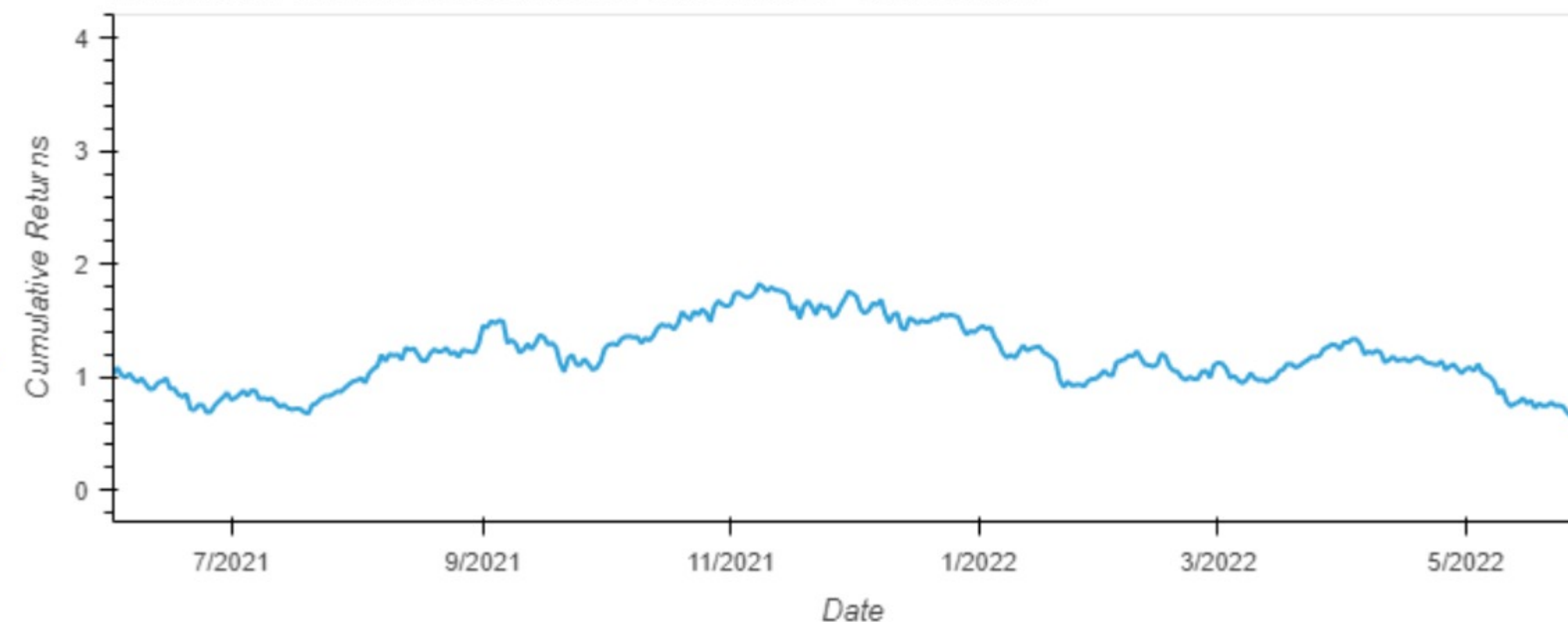
Neo Cumulative Returns 06/01/2021 - 06/01/2022



Tron Cumulative Returns 06/01/2021 - 06/01/2022



Ethereum Cumulative Returns 06/01/2021 - 06/01/2022




Low Risk Portfolio



Invest with Confidence

You can allocate funds to copy the moves of our talented investment committee — it’s a great way to access the expertise of others to your advantage!



Medium Risk Portfolio



Copy trades from our investment committee

Discover other trades to copy by selecting your investment level from the menu. You can browse our popular investors stats like percentage of return, what coins they trade, risk level, and more.



High Risk Portfolio

Portfolios of Cryptocurrencies

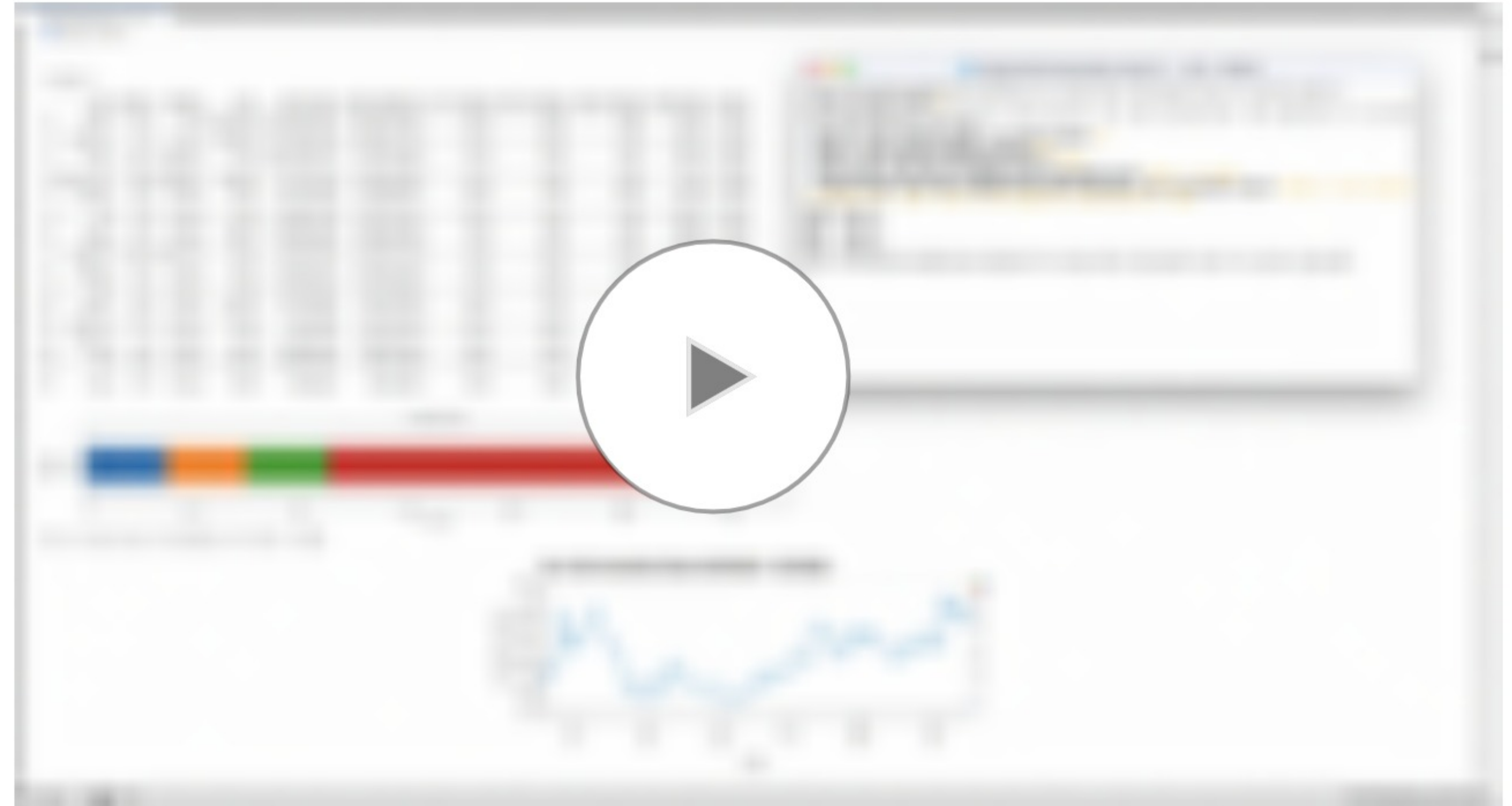
We provide ready-made portfolios of cryptocurrencies. Each portfolio uses a different methodology, but all of them are monitored by our investment committee. If you're interested in adding crypto to your list of assets, try a CopiedPortfolio.™



Simulation

CryptoPortfolio Cryptos by Market Cap

A diversified index of leading cryptocurrencies, each with a market cap of over \$1B and a daily trading volume of over \$20M. Weights are distributed proportionately according to the size of each crypto's market cap, with a minimum of 5%.






Simulation Trajectories

FEATURE 3

FEATURE 2

Back-End Functionality

12



Simulated Trajectories

The following portions of code demonstrate how we use historical data to project possible portfolio returns.



Simulated Trajectories

cont.

These clips demonstrate the simulator running on our pre-selected portfolio data.

Careful usage of this functionality can enhance our users ability to make informed long term portfolio selections.



THANK YOU!