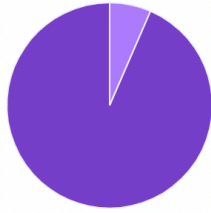


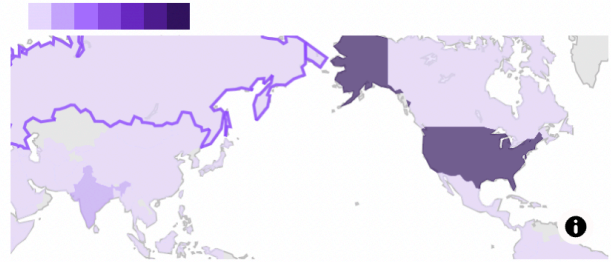
Respondent Distribution by Gender

Gender
● Woman ● Man

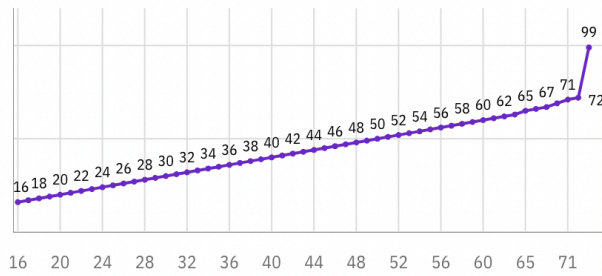


Respondent Count by Countries

Country (Count)



Respondent Count by Age



Respondent Count by Gender and Education Level

EdLevel
● (no value)
● Associate degree

