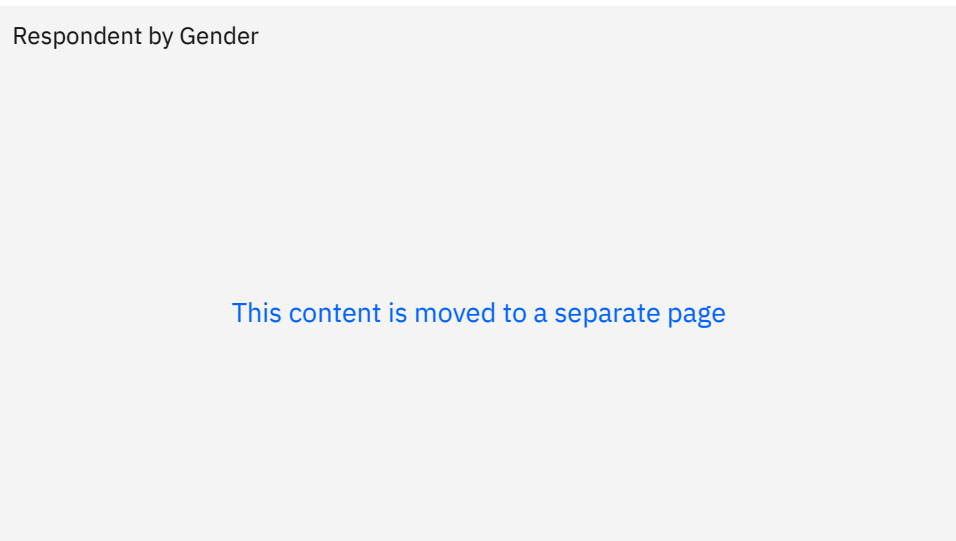
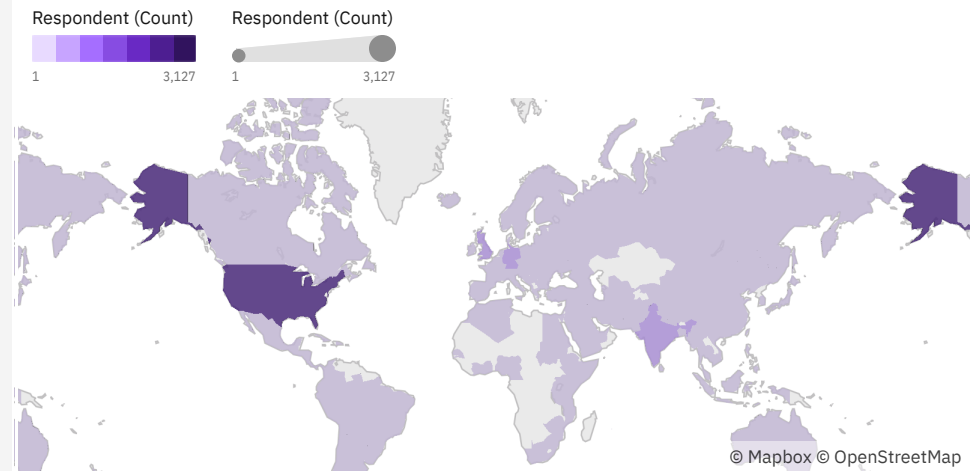


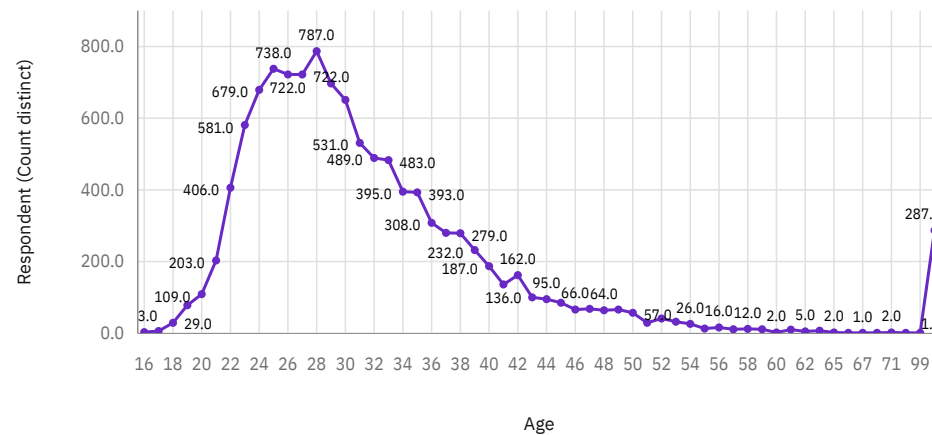
Tab 1



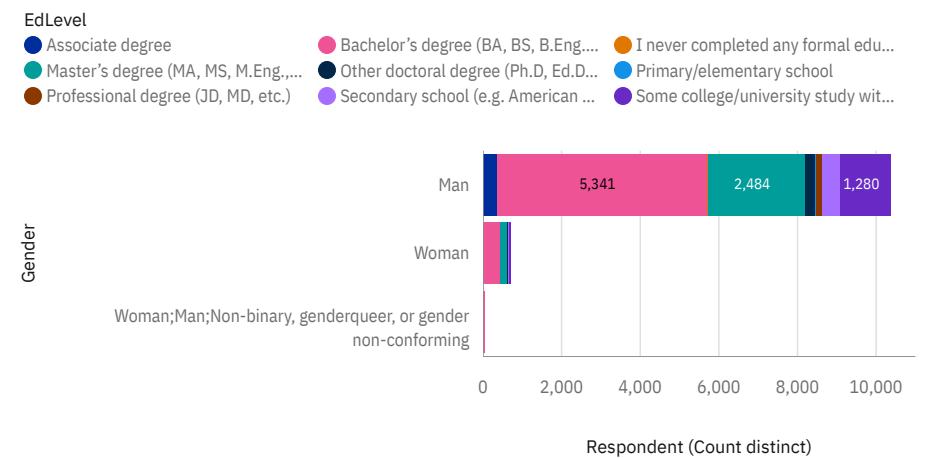
Respondent count for countries



Respondent by Age



Respondent by Gender colored by EdLevel

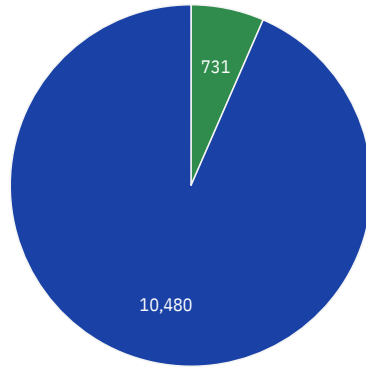


## Respondent by Gender

Gender

● Woman;Man;Non-binary, genderq... ● Woman

● Man



1



**Filter(s) applied to the visualization(s):****Widget 1**

Gender Excludes: (no value)

Gender Excludes: Man;Non-binary, genderqueer, or gender non-conforming

Gender Excludes: Woman;Non-binary, genderqueer, or gender non-conforming

Gender Excludes: Woman;Man

Gender Excludes: Non-binary, genderqueer, or gender non-conforming

**Widget 2**

EdLevel Excludes: (no value)

Gender Excludes: Man;Non-binary, genderqueer, or gender non-conforming

Gender Excludes: Non-binary, genderqueer, or gender non-conforming

Gender Excludes: Woman;Man

Gender Excludes: (no value)

Gender Excludes: Woman;Non-binary, genderqueer, or gender non-conforming