

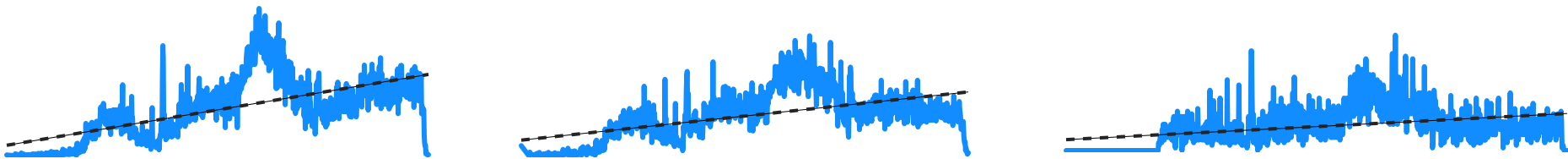
\$29.13M  
Sum of Revenue

\$104.44  
Average of adr

367.94K  
Total nights

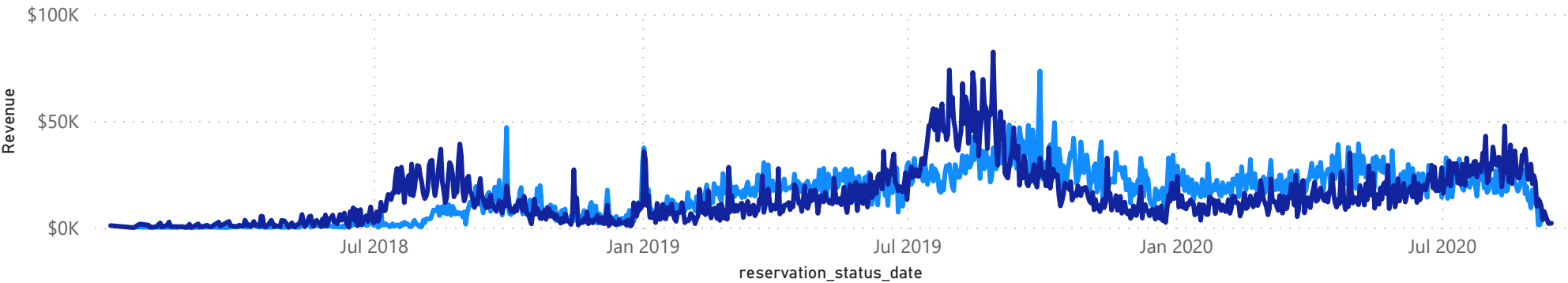
8.69K  
car spaces

25.80%  
Average of Discount



Revenue by reservation\_status\_date and hotel

hotel City Hotel Resort Hotel

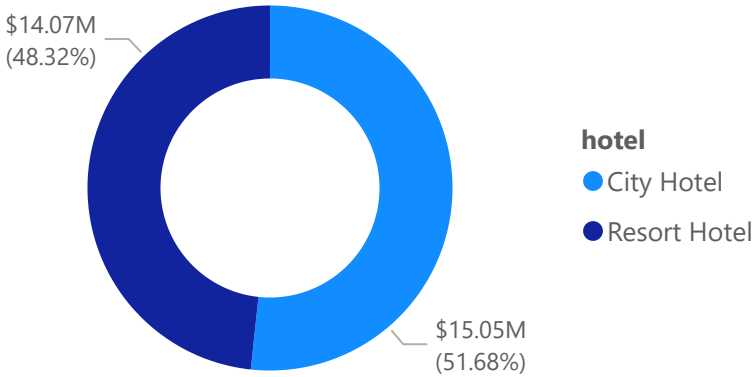


country  
All

hotel  
All

Year	Sum of Revenue	Sum of required_car_parking_spaces	parking percentage
2014	\$2,486.88	0.00	0.00%
City Hotel	\$2,486.88	0.00	0.00%
Resort Hotel	\$0	0.00	0.00%
2018	\$3,731,103.073500044	1,283.00	2.49%
City Hotel	\$1,343,711.714999992	185.00	0.95%
Resort Hotel	\$2,387,391.358499998	1,098.00	3.43%
2019	\$15,497,129.45449973	5,161.00	2.50%
2020	\$9,896,131.054499906	2,248.00	2.05%
Total	\$29,126,850.46249968	8,692.00	2.36%

Sum of Revenue by hotel



reservation\_status\_date

17/10/2014 14/09/2020

