

## Quarters

Q1	Q2	Q3	Q4
----	----	----	----

# NETFLIX

Sum of Open Price

778.55K

Sum of Close Price

778.71K

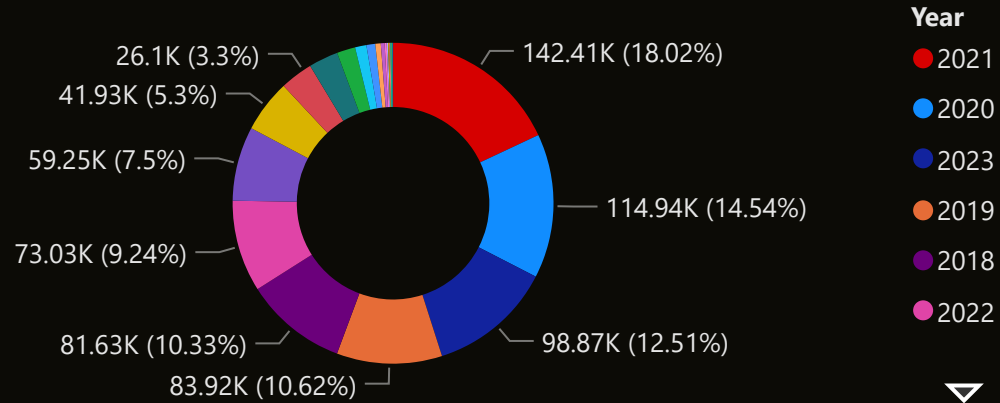
Sum High Price

790.41K

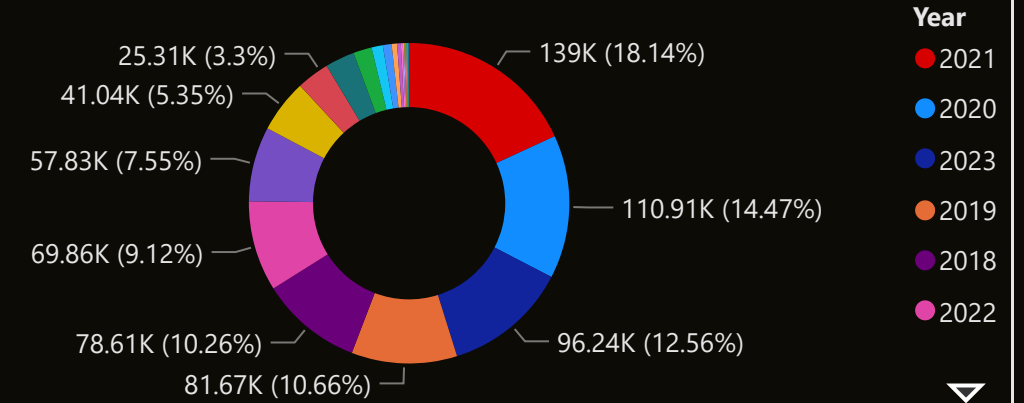
Sum of Low Price

766.39K

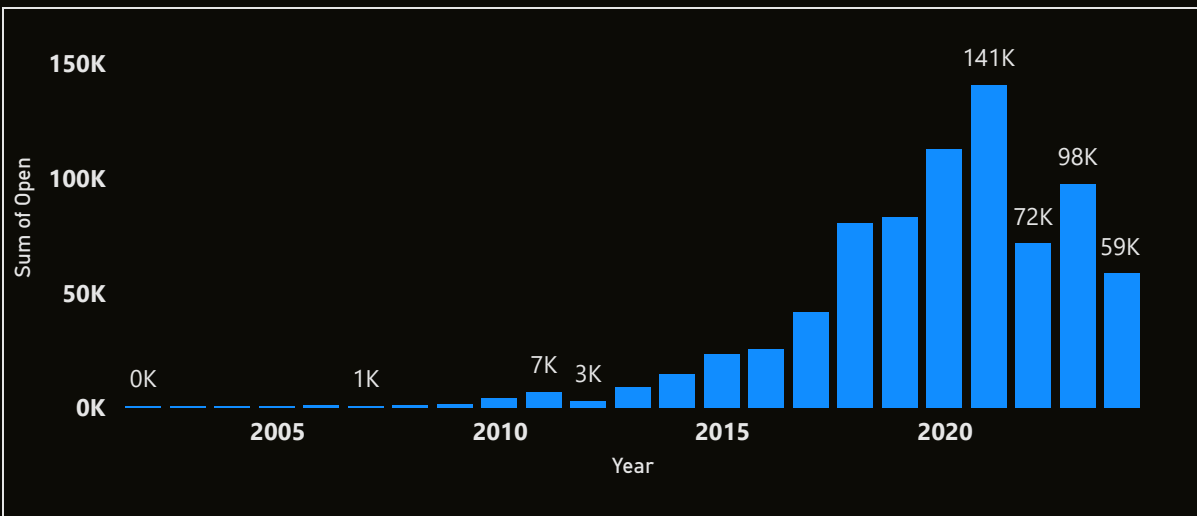
### Sum of High by Year



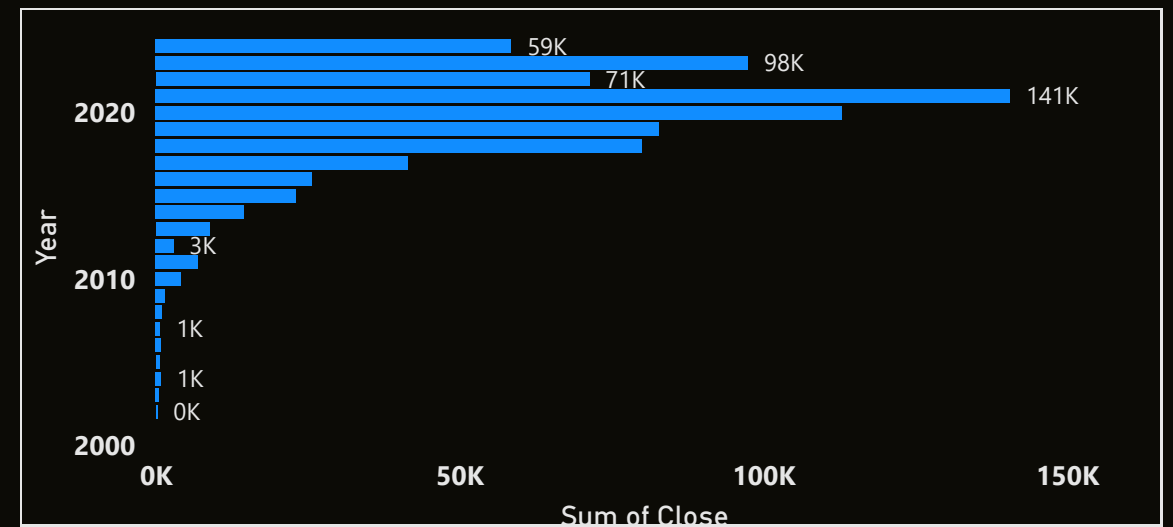
### Sum of Low by Year



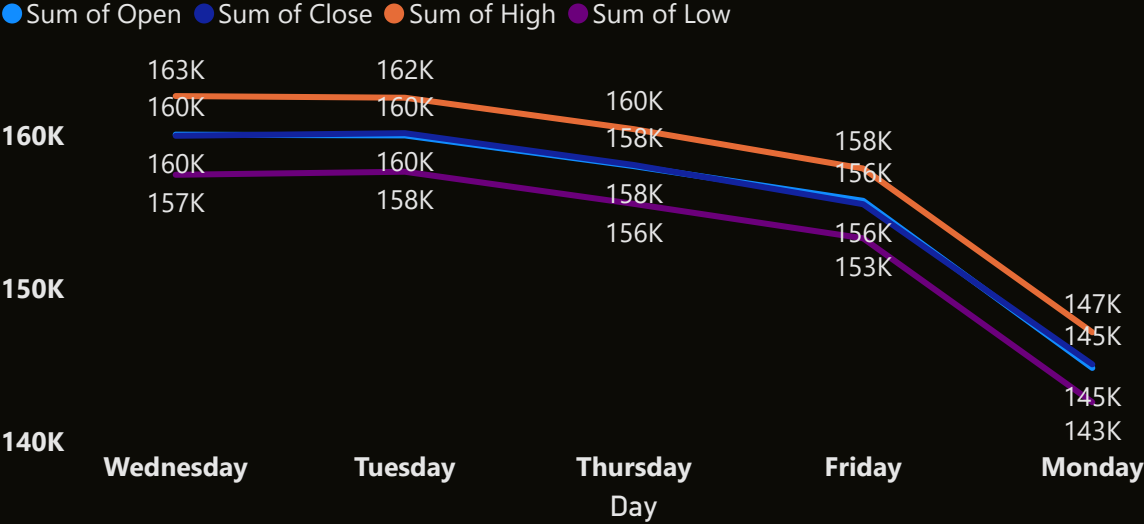
### Sum of Open by Year



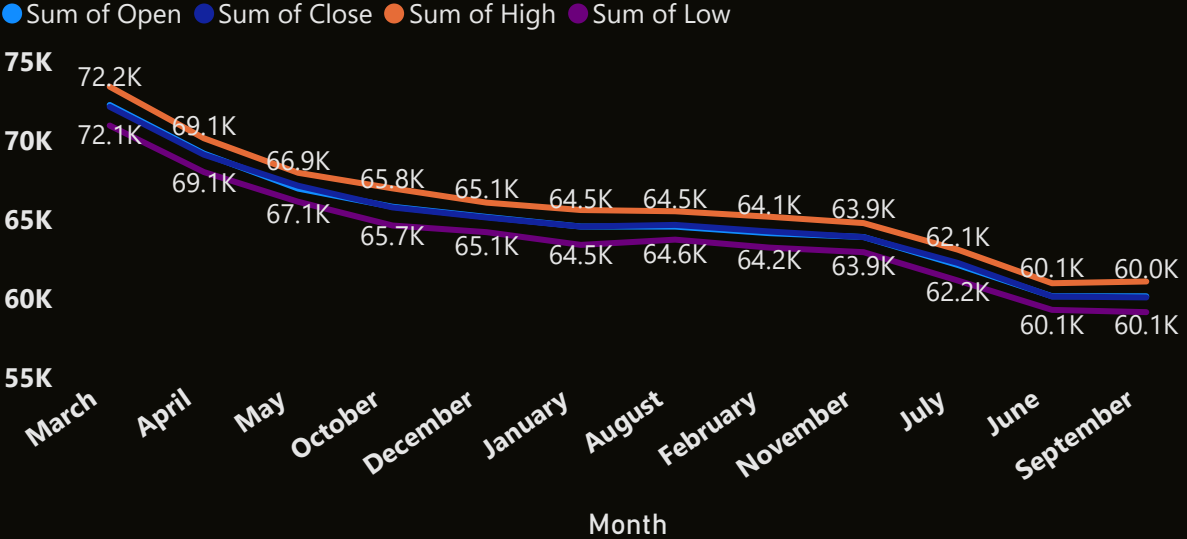
### Sum of Close by Year



Sum of Open, Sum of Close, Sum of High and Sum of Low by Day



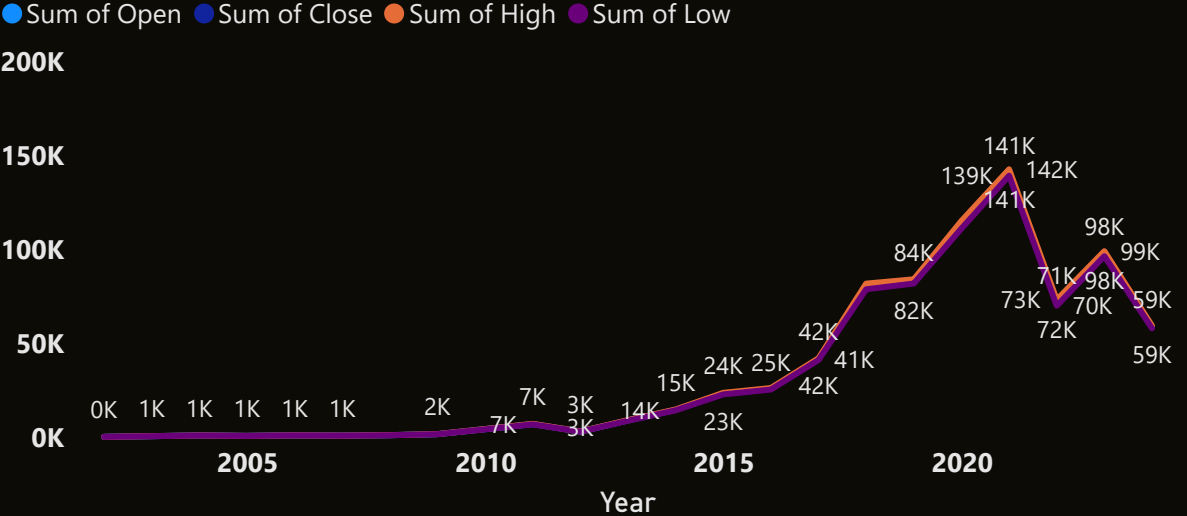
Sum of Open, Sum of Close, Sum of High and Sum of Low by Month



Sum of Open, Sum of Close, Sum of High and Sum of Low by Quarter



Sum of Open, Sum of Close, Sum of High and Sum of Low by Year





Year	Quarter	Month	Day	Sum of Open	Sum of Close	Sum of High	Sum of Low
2002	Qtr 2	May	23	1.16	1.20	1.24	1.15
2002	Qtr 2	May	24	1.21	1.21	1.23	1.20
2002	Qtr 2	May	28	1.21	1.16	1.23	1.16
2002	Qtr 2	May	29	1.16	1.10	1.16	1.09
2002	Qtr 2	May	30	1.11	1.07	1.11	1.07
2002	Qtr 2	May	31	1.08	1.08	1.08	1.07
2002	Qtr 2	June	3	1.08	1.13	1.15	1.08
2002	Qtr 2	June	4	1.14	1.12	1.14	1.11
2002	Qtr 2	June	5	1.11	1.15	1.16	1.11
2002	Qtr 2	June	6	1.15	1.18	1.23	1.15
2002	Qtr 2	June	7	1.18	1.12	1.18	1.10
2002	Qtr 2	June	10	1.14	1.16	1.18	1.13
2002	Qtr 2	June	11	1.16	1.15	1.19	1.13
2002	Qtr 2	June	12	1.15	1.09	1.18	1.09
2002	Qtr 2	June	13	1.10	1.08	1.12	1.08
2002	Qtr 2	June	14	1.08	0.99	1.09	0.98
2002	Qtr 2	June	17	1.01	0.92	1.06	0.92
2002	Qtr 2	June	18	0.94	0.91	0.94	0.84
2002	Qtr 2	June	19	0.91	0.95	1.00	0.89
2002	Qtr 2	June	20	0.97	0.96	1.04	0.95
2002	Qtr 2	June	21	0.98	0.98	0.99	0.95
2002	Qtr 2	June	24	0.98	0.98	1.01	0.96
2002	Qtr 2	June	25	0.99	0.96	1.01	0.95
2002	Qtr 2	June	26	0.96	0.99	1.00	0.92
2002	Qtr 2	June	27	1.01	0.94	1.02	0.94
2002	Qtr 2	June	28	0.96	1.00	1.01	0.96
2002	Qtr 3	July	1	1.00	1.03	1.05	0.99
2002	Qtr 3	July	2	1.05	1.17	1.20	1.04
2002	Qtr 3	July	3	1.18	1.21	1.21	1.12
Total				778,550.83	778,709.90	790,405.41	766,387.04