

OT%

57.14%

Target: 86.09

30 August 2022

IF%

53.97%

Target: 76.51

30 August 2022

OTIF%

23.8%

Target: 65.91

30 August 2022

LIFR%

65.96%

VOFR%

66.0%

CITY

All

customer_name

All

Months

All

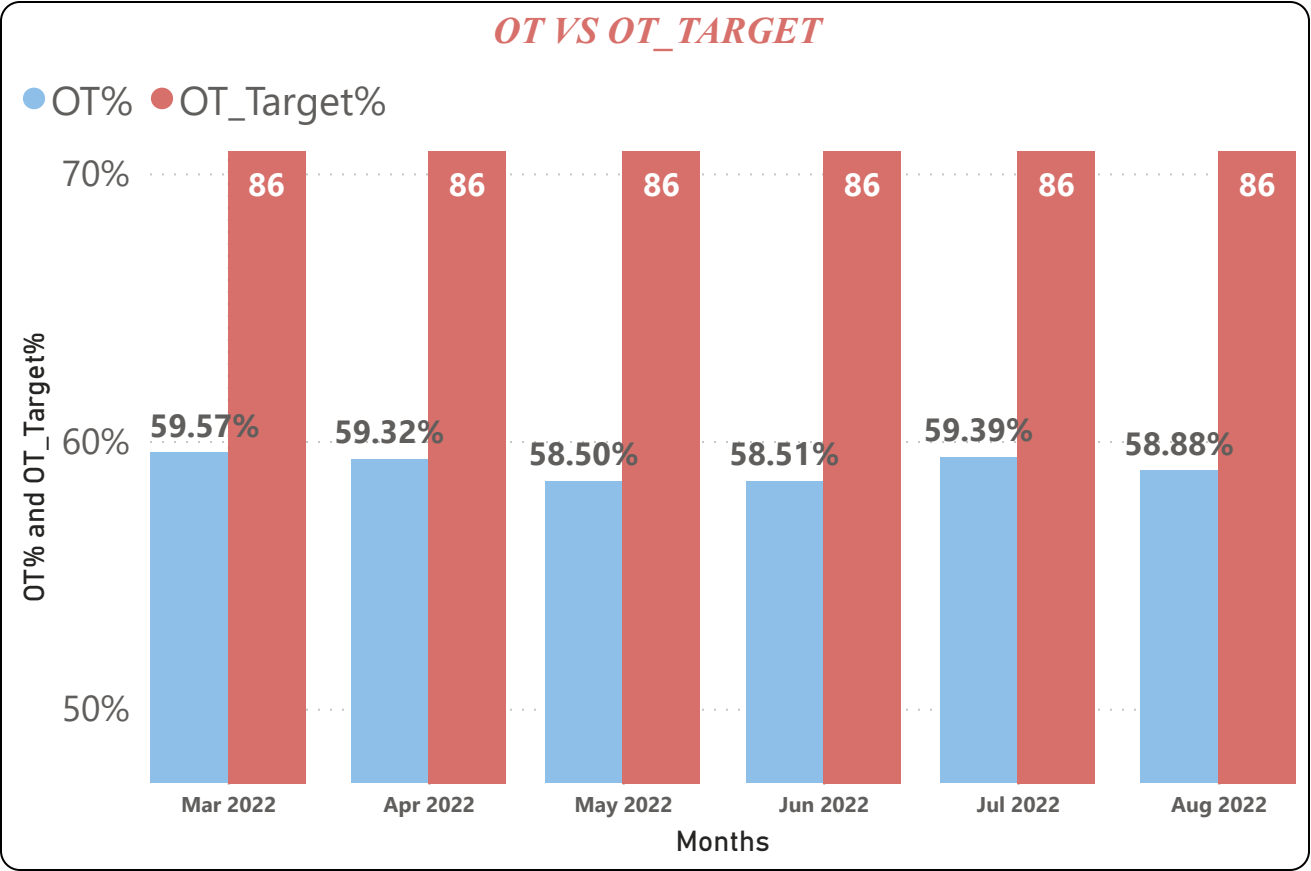
Date

All

OT

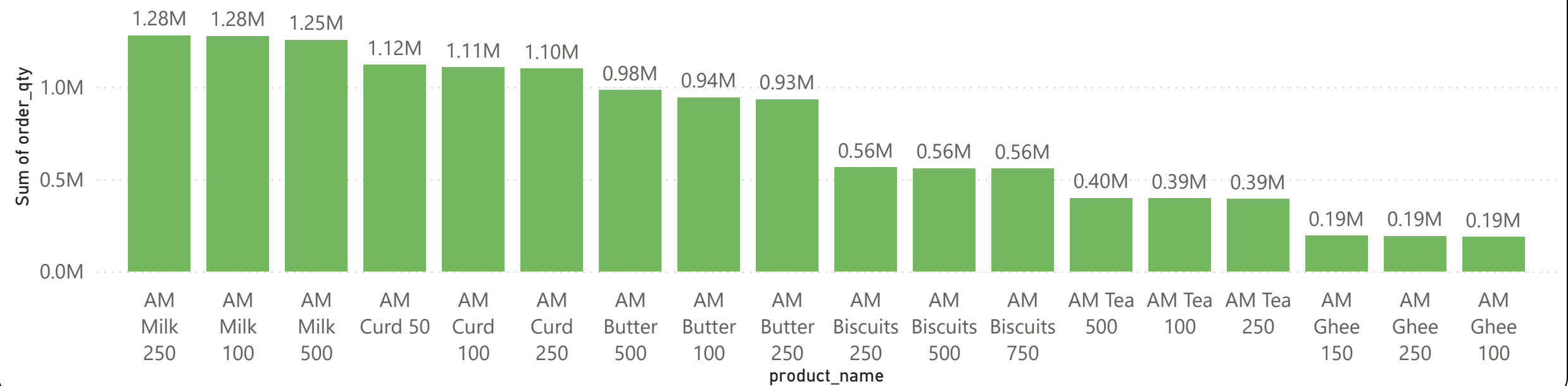
IF

OTIF



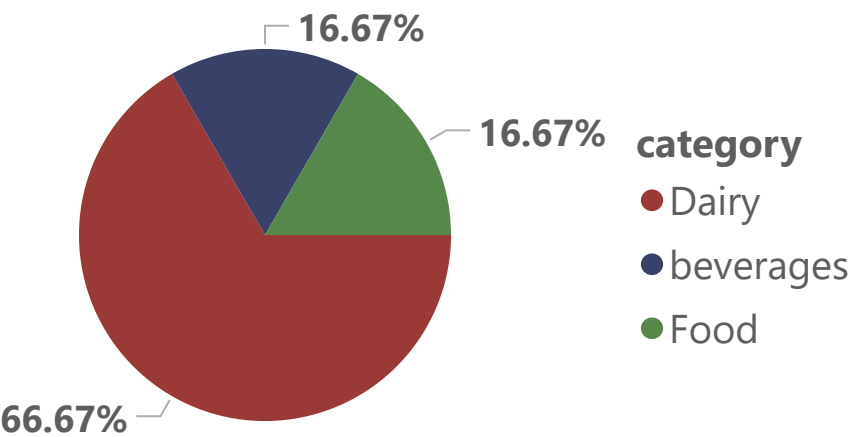
customer_name	IF%	OT%	OTIF%	LIFR%	VOFR%
Coolblue	44.73%	29.13%	13.7%	51.53%	51.1%
Acclaimed Stores	52.36%	29.43%	15.5%	58.93%	59.1%
Lotus Mart	53.35%	28.11%	16.3%	60.08%	60.1%
Elite Mart	37.94%	72.45%	24.4%	52.74%	53.4%
Info Stores	41.16%	70.94%	25.5%	53.05%	52.5%
Sorefoz Mart	39.19%	72.67%	25.9%	53.40%	53.3%
Vijay Stores	44.98%	72.45%	28.3%	59.23%	59.2%
Rel Fresh	58.69%	72.32%	38.2%	74.54%	74.0%
Expression Stores	60.83%	69.92%	38.4%	75.28%	75.8%
Chiptec Stores	60.35%	71.62%	38.7%	75.61%	75.4%
Logic Stores	60.14%	70.82%	38.8%	74.39%	74.9%
Expert Mart	59.81%	72.54%	39.1%	75.48%	75.0%
Viveks Stores	60.07%	70.61%	39.4%	75.06%	76.0%
Atlas Stores	59.78%	71.81%	39.6%	75.48%	75.9%

Most selling product



product_name	LIFR%	LIFR% by mmm_yy	VOFR%	VOFR% by mmm_yy
AM Biscuits 750	68.05%		67.8%	
AM Milk 500	67.51%		67.4%	
AM Curd 250	67.05%		67.3%	
AM Ghee 150	66.72%		66.9%	
AM Curd 100	66.73%		66.6%	
AM Ghee 100	65.75%		66.3%	
AM Milk 250	65.91%		66.2%	
AM Butter 100	66.66%		66.2%	

Most number of category items



OT : On Time , IF : In Full , OTIF : On Time In Full , LIFR : Line Fill Rate , VOFR : Volumn Fill